Demographics

7,165

OHCA calls attended





2,723

Patients treated by ambulance service personnel

OHCA incidence (per 100,000)

All cases (Age/gender adjusted)



55.3

Males (Age adjusted)



77.6

Females (Age adjusted)

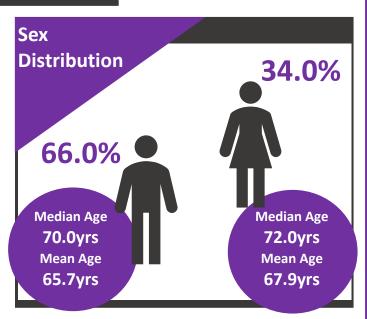


35.4

Age of patients

Median Age
70.0yrs
Mean Age
66.5yrs

Age Distribution 1.4% 36.1% 62.5% <15yrs 15-64yrs 65+yrs



*December 2022 data not submitted











Where did people have a cardiac arrest?



82.3%

Place of residence



8.0%

Public place



9.7%

Another location

When did people have a cardiac arrest?

Time of Day



00:00 - 05:59

14.2%



06:00 - 11:59

31.4%



12:00 - 17:59

29.3%



18:00 - 23:59

25.1%



14.4%

SUN

15.9%

MON

13.7%

TUE

14.6%

WED

THU

FRI

SAT

13.0% 13.1% **15.3**%

Median EMS Response time



90th percentile time: **23.5** mins

Proportion of cases reached in 7 mins











Aetiology^

Medical/Presumed

cardiac

84.4%



Trauma

3.5%



Overdose





2.0%

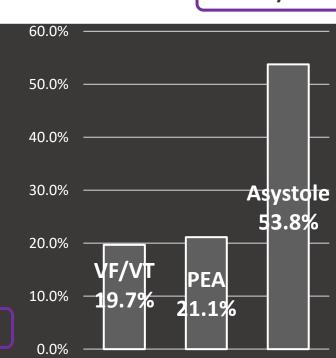


Asphyxia

3.8%

Other/missing 6.3%

Initial **Rhythm**



Other/missing 5.4%

*December 2022 data not submitted



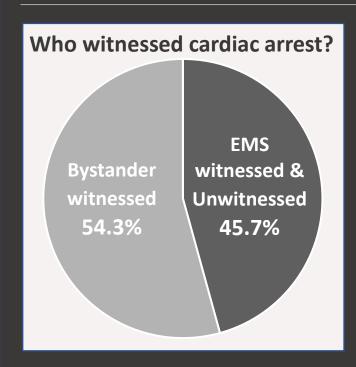


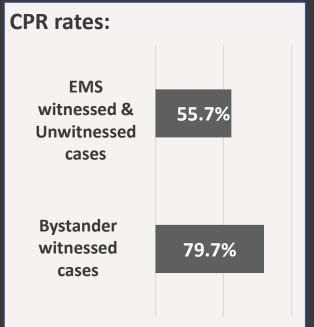






Bystander Interventions





Public Access Defibrillator use^

ΔΙΙ cases

8.5%

Bystander witnessed cases

10.6%



EMS witnessed & Unwitnessed cases

7.7%











Clinical Outcomes

Declared dead on scene



59.4%

Admitted with ongoing CPR



16.7%

Admitted with ROSC




23.9%

Admitted to hospital with ROSC

23.9%

Utstein^x

44.4%



30-day Survival

7.9%

Utstein^x 21.9%

Ambulance service personnel successful in restarting

651 hearts

212

lives saved

*Bystander witnessed, shockable rhythm











^{*}December 2022 data not submitted

Utstein Comparator Group^x Flow Chart

