Demographics

13,977

OHCA calls attended





4,041

Patients treated by ambulance service personnel

OHCA incidence (per 100,000)

All cases (Age/gender adjusted)



55.0

Males (Age adjusted)



77.2

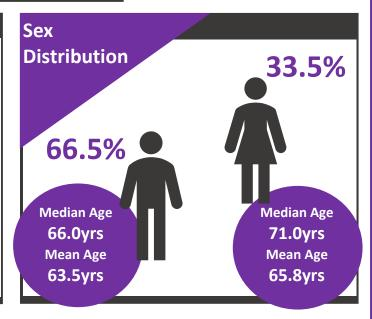
Females (Age adjusted)



35.2

Age of patients

Median Age 68.0yrs Mean Age 64.3yrs













Where did people have a cardiac arrest?

80.2%



Place of residence

12.7%



Public place

1.1%



Workplace



0.1%

Place of education



0.9%

Sports and recreation



5.0%

Another location

When did people have a cardiac arrest?

Time of Day



00:00 - 05:59

14.7%



06:00 - 11:59

28.8%



12:00 - 17:59

29.9%



18:00 - 23:59

26.6%



SUN

14.8%

MON

TUE

WED

THU

FRI

SAT

14.6%

13.3%

13.9%

14.1% 14.7% 14.7%

Median EMS Response time



9.0 mins

90th percentile time: **19.0** mins

Proportion of cases reached in 7 mins













Aetiology

Medical/Presumed

cardiac

75.2%



Overdose



2.9%

Trauma

4.2%

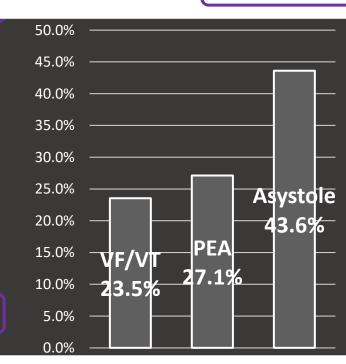


Asphyxia

3.5%

Other/missing 14.2%

Initial Rhythm



Other/missing 5.8%



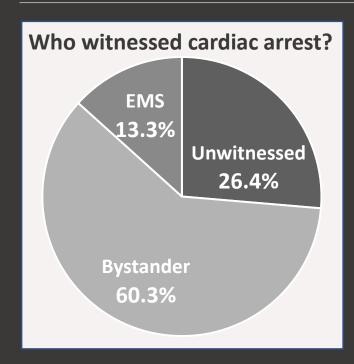


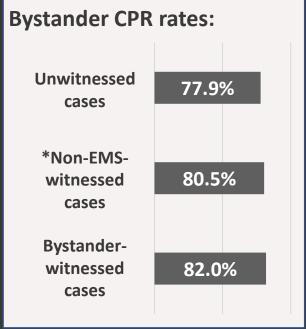






Bystander Interventions





*Non-EMS-witnessed cases is the combination of unwitnessed and bystander-witnessed cases

Public Access Defibrillator use

All cases

8.5%

Bystander witnessed cases

10.3%



Unwitnessed cases

8.6%











Clinical Outcomes

Declared dead on scene



35.0%

Admitted with ongoing CPR



35.7%

Admitted with ROSC




29.3%

Admitted to hospital with ROSC

29.3%

Utstein^x

41.8%



30-day Survival

7.3%

Utstein^x 21.3%

Ambulance service personnel successful in restarting

1,185 hearts

292

lives saved

*Bystander witnessed, shockable rhythm











Utstein Comparator Group^x Flow Chart

