Demographics

8,633

OHCA calls attended



2,877

Patients treated by ambulance service personnel

OHCA incidence (per 100,000)

All cases (Age/gender adjusted)



57.8

Males
(Age adjusted)



80.5

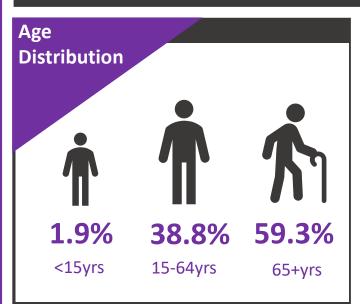
Females (Age adjusted)

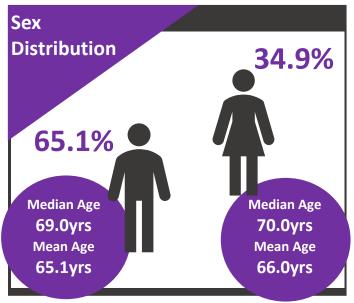


38.0

Age of patients

Median Age 69.0yrs Mean Age 65.4yrs















Where did people have a cardiac arrest?

78.7%



Place of residence

15.3%



Public place

1.6%



Workplace



0.3%

Place of education



1.5%

Sports and recreation



2.6%

Another location

When did people have a cardiac arrest?

Time of Day



00:00 - 05:59

13.0%



06:00 - 11:59

32.2%



12:00 - 17:59

28.9%

18:00 - 23:59

25.9%



SUN

MON

TUE

WED

THU

FRI

SAT

13.6% 14.8% 14.4%

12.8%

14.1% 14.8% 15.5%

Median EMS Response time



8.0 mins

90th percentile time: **17.1** mins

Proportion of cases reached in 7 mins













Aetiology

Medical/Presumed

cardiac

88.9%



Overdose





2.2%

Trauma

4.0%

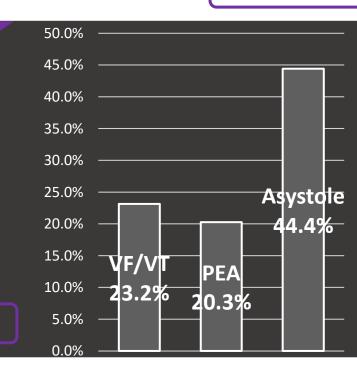


Asphyxia

3.9%

Other/missing 1.0%

Initial Rhythm



Other/missing 12.1%



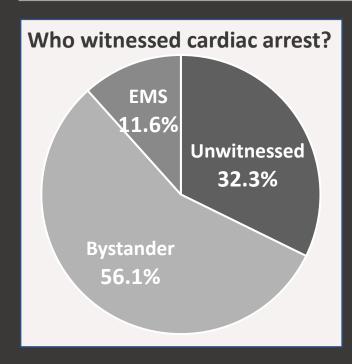


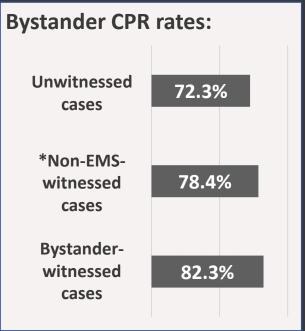






Bystander Interventions





*Non-EMS-witnessed cases is the combination of unwitnessed and bystander-witnessed cases

Public Access Defibrillator use

All cases

8.9%

Bystander witnessed cases

11.7%



Unwitnessed cases

7.3%











Clinical Outcomes

Declared dead on scene



68.9%

Admitted with ongoing CPR



4.5%

Admitted with ROSC




26.6%

Admitted to hospital with ROSC

26.6%

Utstein^x

50.0%



30-day Survival

9.7%

Utstein*
27.5%

Ambulance service personnel successful in restarting

758 hearts

274

lives saved

xBystander witnessed, shockable rhythm











Utstein Comparator Group^x Flow Chart

