Demographics

11,188

OHCA calls attended





4,025

Patients treated by ambulance service personnel

OHCA incidence (per 100,000)

All cases (Age/gender adjusted)



69.9

Males (Age adjusted)



96.8

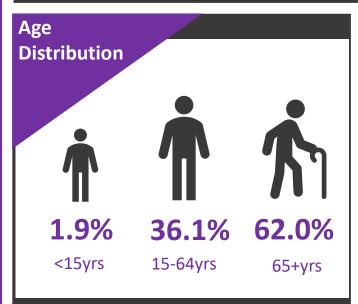
Females (Age adjusted)

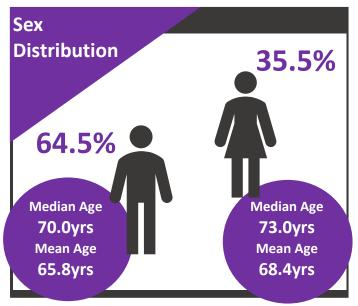


46.4

Age of patients

Median Age 71.0yrs Mean Age 66.7yrs















Where did people have a cardiac arrest?

80.1%



Place of residence

11.2%



Public place

2.0%



Workplace



0.2%

Place of education



0.6%

Sports and recreation



5.9%

Another location

When did people have a cardiac arrest?

Time of Day



00:00 - 05:59

14.8%



06:00 - 11:59

29.5%



12:00 - 17:59

29.6%

18:00 - 23:59

26.1%



SUN

MON

TUE

WED

THU

FRI

SAT

14.9% 14.4% 14.7% 13.3% 14.5% 13.7% 14.5%

Median EMS Response time



7.1 mins

90th percentile time: **15.9** mins

Proportion of cases reached in 7 mins













Aetiology

Medical/Presumed

cardiac

92.2%



Overdose





1.3%

Trauma

2.5%

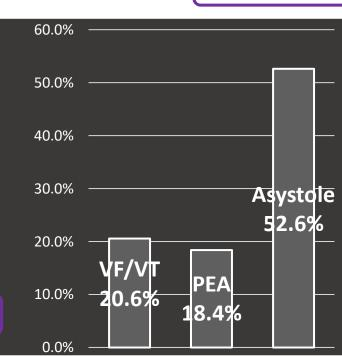


Asphyxia

3.1%

Other/missing 0.9%

Initial Rhythm



Other/missing 8.4%



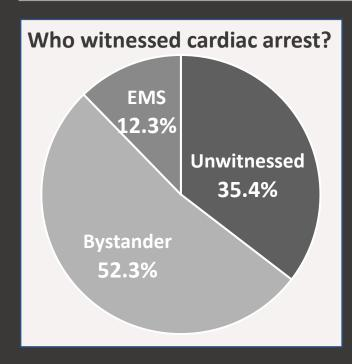


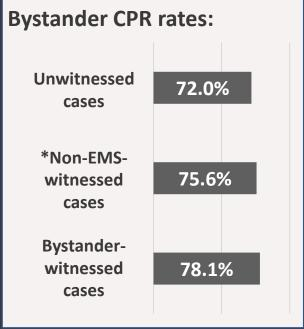






Bystander Interventions





*Non-EMS-witnessed cases is the combination of unwitnessed and bystander-witnessed cases

Public Access Defibrillator use

All cases

6.3%

Bystander witnessed cases

7.7%



Unwitnessed cases

6.2%











Clinical Outcomes

Declared dead on scene



47.0%

Admitted with ongoing CPR



26.0%

Admitted with ROSC




27.0%

Admitted to hospital with ROSC

27.0%

Utstein^x

47.5%



30-day Survival

7.4%

Utstein^x

25.2%

Ambulance service personnel successful in restarting

1,087 hearts

290

lives saved

xBystander witnessed, shockable rhythm











Utstein Comparator Group^x Flow Chart

