
High-precision measurement of the W boson mass with the CDF II detector



Chris Hays, Oxford University



University of Warwick seminar 12 May, 2022



Electroweak gauge boson masses

Gauge field potential

$$V = -\frac{g^{2}v^{2}}{8}[(W_{\mu}^{+})^{2} + (W_{\mu}^{-})^{2}]$$
$$-\frac{v^{2}(g^{2} + g^{2})}{8}Z^{\mu}Z_{\mu}$$

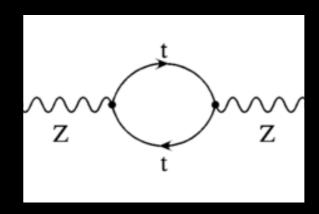
$$m_W = \frac{v}{2}g$$

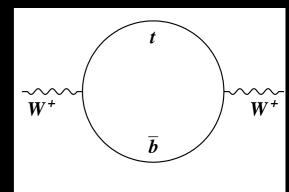
$$m_Z = \frac{v}{2}\sqrt{g^2 + g^2}$$

$$v = 246 \text{ GeV} \text{ and } g = 0.64$$
:

$$m_W = 78.7 \; \mathrm{GeV}$$

Quantum corrections





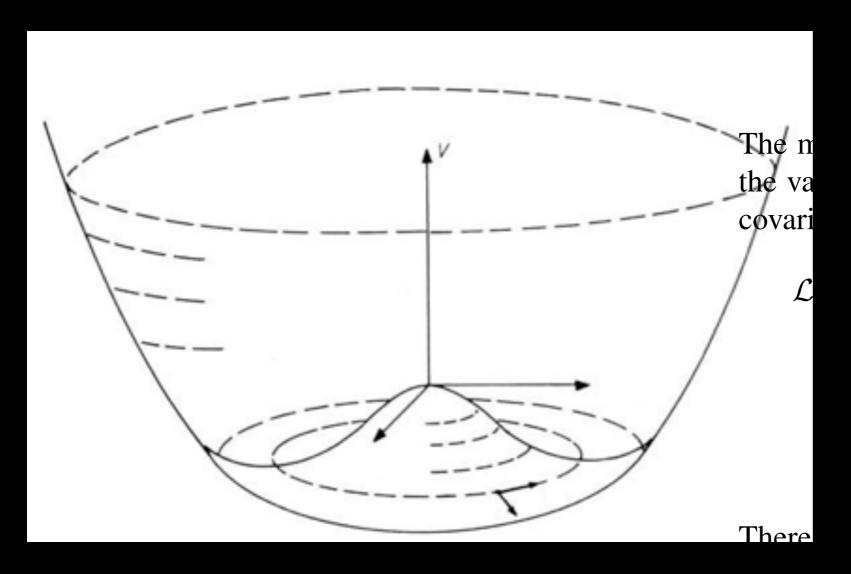
$$m_W^2 = \frac{\hbar^3}{c} \frac{\pi \alpha_{EM}}{\sqrt{2}G_F(1 - m_W^2/m_Z^2)(1 - \Delta r)}$$

$$\Delta r_{tb} = \frac{c}{\hbar^3} \frac{-3G_F m_W^2}{8\sqrt{2}\pi^2 (m_Z^2 - m_W^2)} \times \left[m_t^2 + m_b^2 - \frac{2m_t^2 m_b^2}{m_t^2 - m_b^2} \ln(m_t^2/m_b^2) \right]$$

Global fit to SM measurements yields indirect W boson mass of 81354 ± 7 MeV

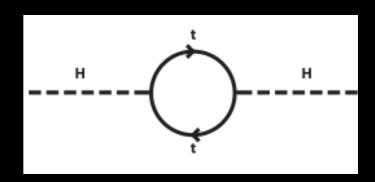
Higgs boson mass

Higgs field potential



$$m_H = v\sqrt{2\lambda} = 125 \text{ GeV}$$
 $\lambda \approx 0.1$

Quantum corrections



Naively integrating to a cutoff scale Λ :

$$\Delta m_H = \frac{3g^2 m_t^2}{16\pi^2 m_W^2} \Lambda^2$$

If there is no new physics up to scale Λ then we need 'fine-tuning' to cancel the quantum corrections

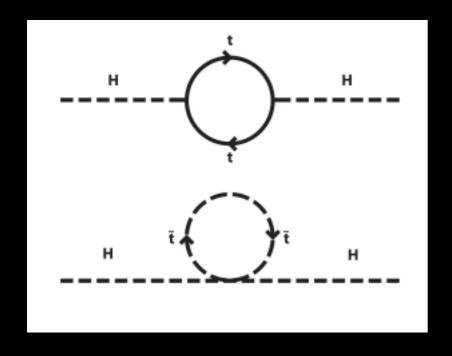
1% fine tuning: $\Lambda = 6.6$ TeV

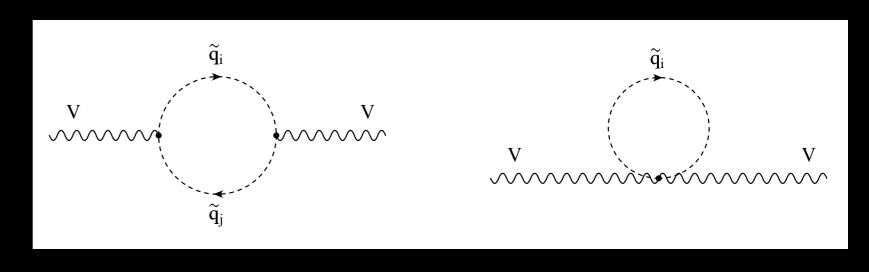
Motivates TeV-scale new physics

W boson mass

The W boson mass is the most sensitive observable to sources of 'naturalness'

Classic example: Supersymmetry

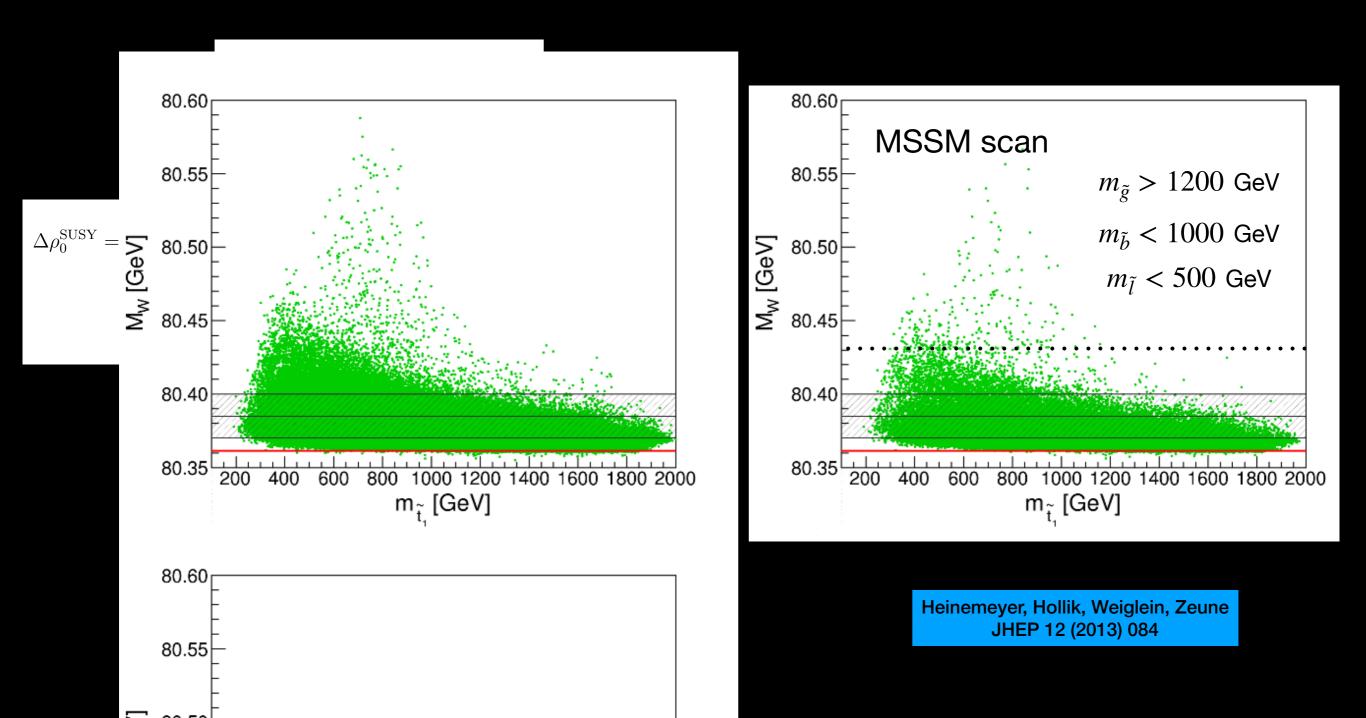




Mass splittings in supersymmetric isospin doublets: different mass shifts for W & Z bosons

W boson mass

Difference in corrections to W and Z propagators encapsulated by ρ parameter

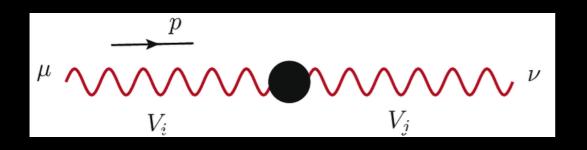


W boson mass

More generally the SM effective field theory parameterizes high-scale effects

$$\mathcal{L}_{\textit{SMEFT}} = \mathcal{L}_{\textit{SM}} + \mathcal{L}^{(5)} + \mathcal{L}^{(6)} + \mathcal{L}^{(7)} + \cdots, \qquad \mathcal{L}^{(d)} = \sum_{i=1}^{n_d} \frac{C_i^{(d)}}{\Lambda^{d-4}} Q_i^{(d)} \quad \text{for } d > 4.$$

I. Brivio and M. Trott, Phys. Rep. 793 (2019) 1



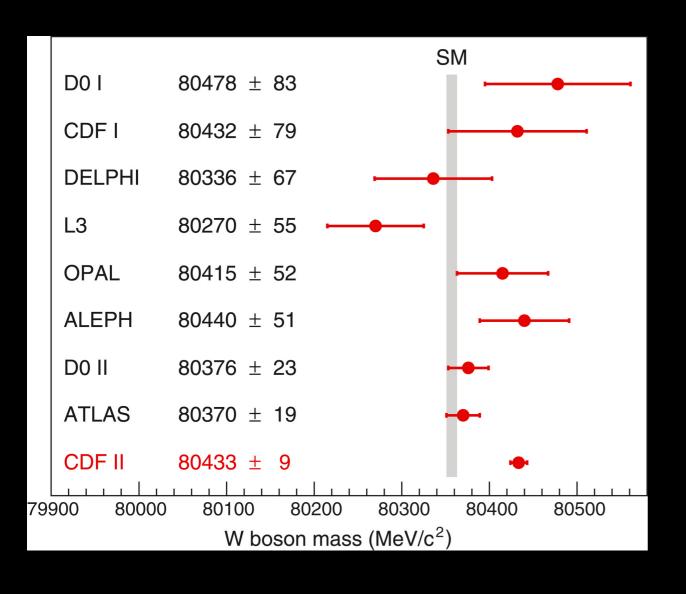
$$\frac{\delta m_W}{m_W} = \left(0.34c_{HD} + 0.72c_{HWB} + 0.37c_{Hl3} - 0.19c_{ll1}\right) \frac{v^2}{\Lambda^2}$$

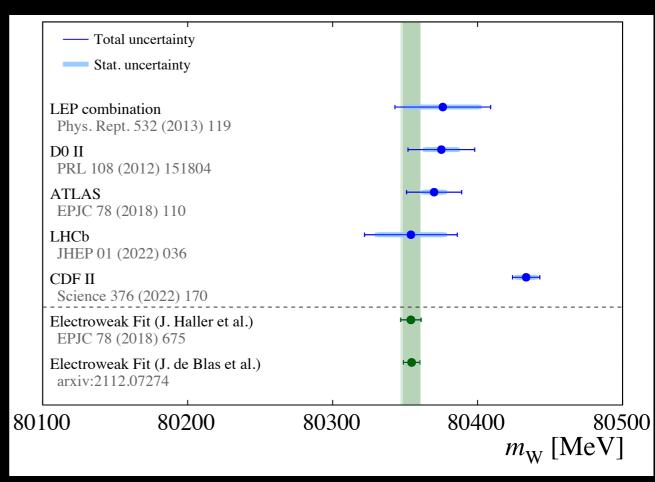
For
$$\delta m_W/m_W=0.1\,\%$$
 and c_{HD}=1, $\Lambda=4.5\,{\rm TeV}$ e.g. Z' boson

For
$$\delta m_W/m_W=0.1\,\%$$
 and chwb=1, $\Lambda=6.6\,\text{TeV}$ e.g. compositeness

Smaller $c_i \rightarrow smaller \Lambda$

W boson mass measurements





CDF II measurement of the W boson mass



 $\sqrt{s} = 1.96$ TeV proton-antiproton collisions from the Fermilab Tevatron


CDF II detector consists of

silicon vertex detector

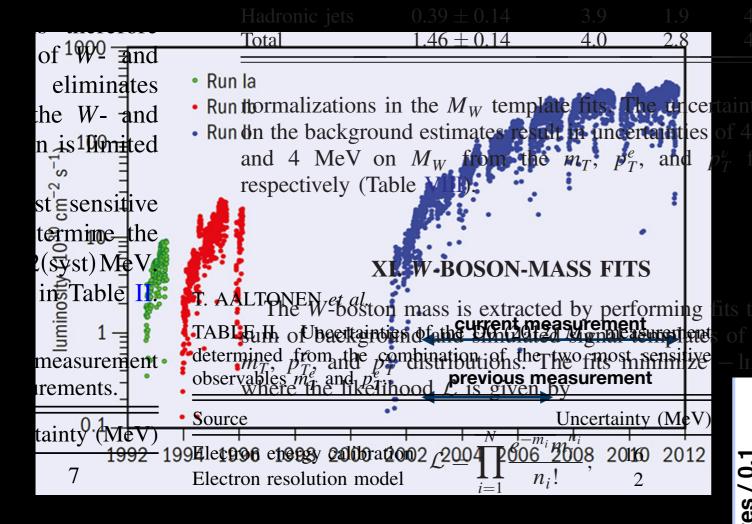
large drift chamber

coarse calorimeter towers

outer muon chambers

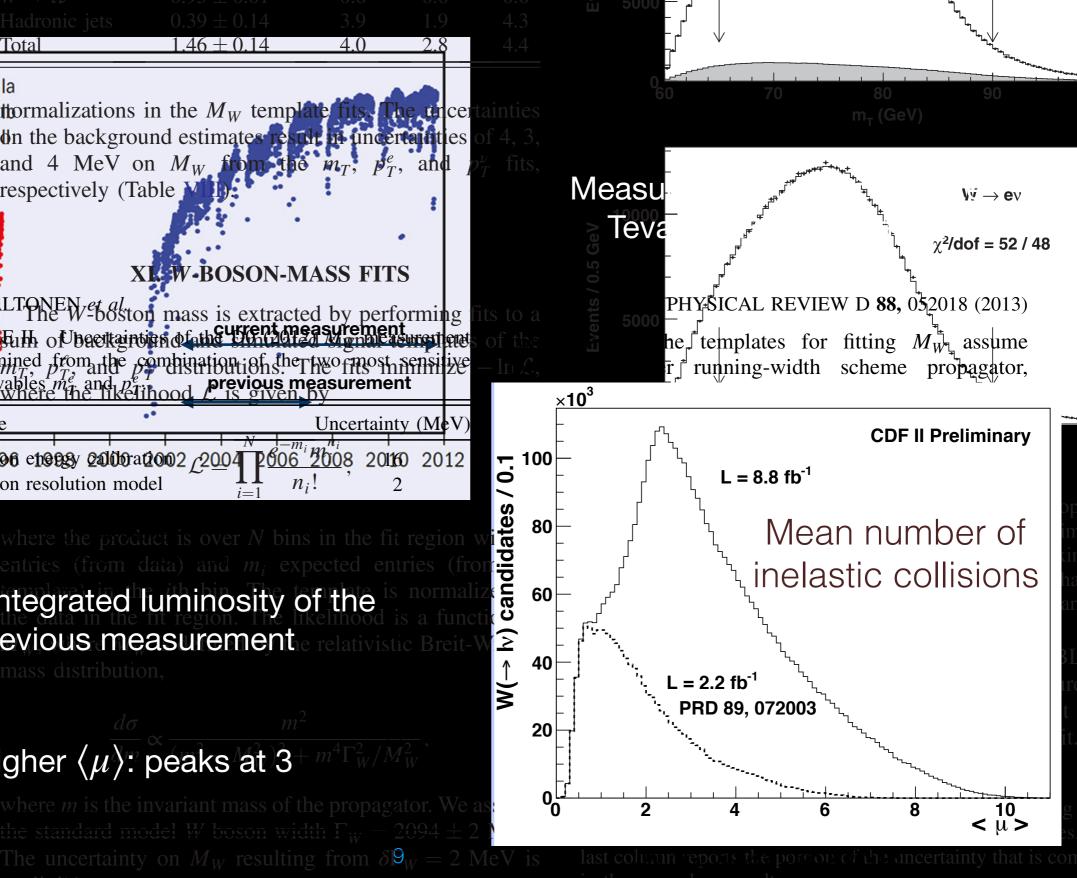


CDF II measurement of the W



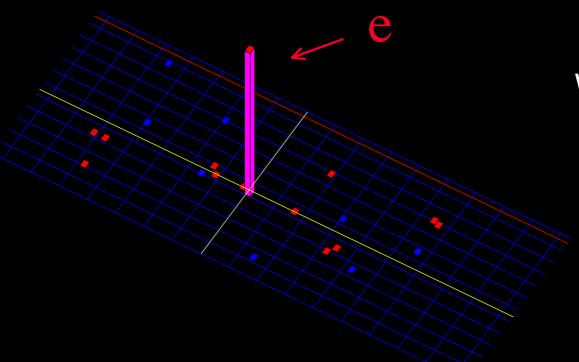
4x the integrated luminosity of the previous measurement relativistic Breit-

Higher $\langle \mu \rangle$: peaks at 3



 χ^2 /dof = 58 / 48

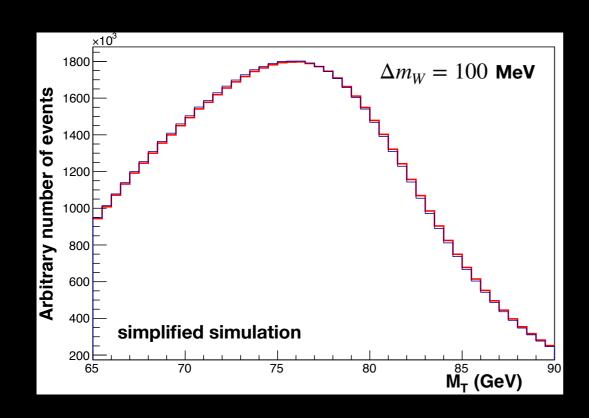
CDF II measurement of the W boson mass

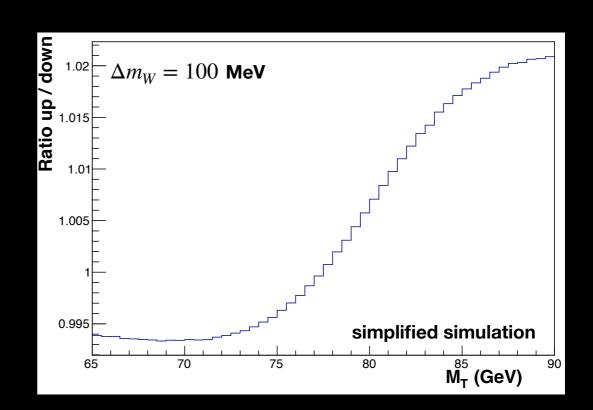


W bosons identified in their decays to $e\nu$ and $\mu\nu$

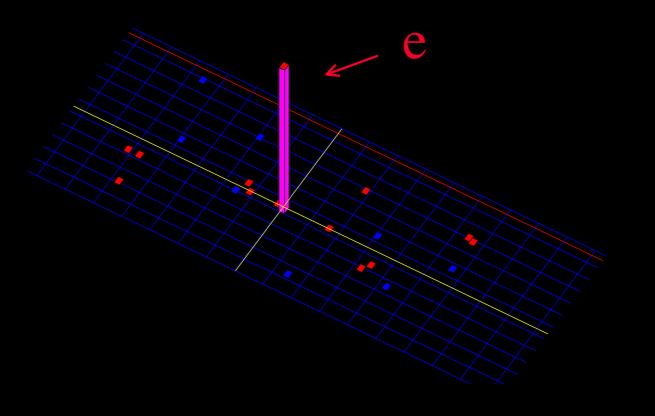
Mass measured by fitting template distributions of transverse momentum and mass

$$m_T = \sqrt{2p_T^{\ l} p_T (1 - \cos \Delta \phi)}$$



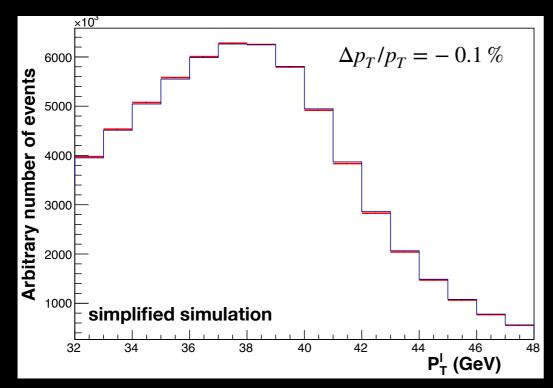


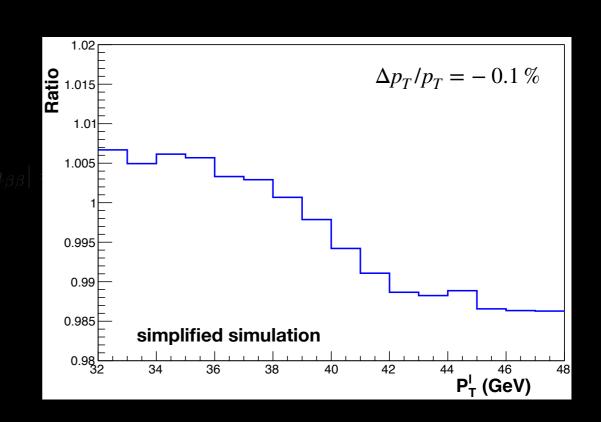
Calibrations



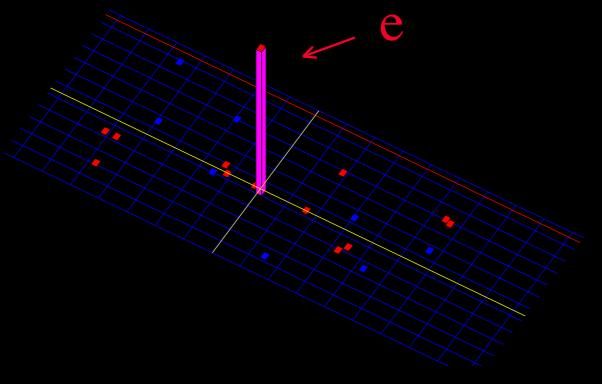
Measurement requires precise calibrations and momentum scale and resoution

Charged lepton scale





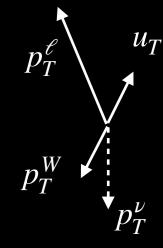
Calibrations

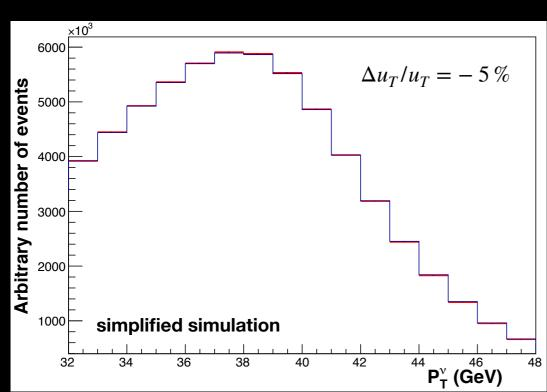


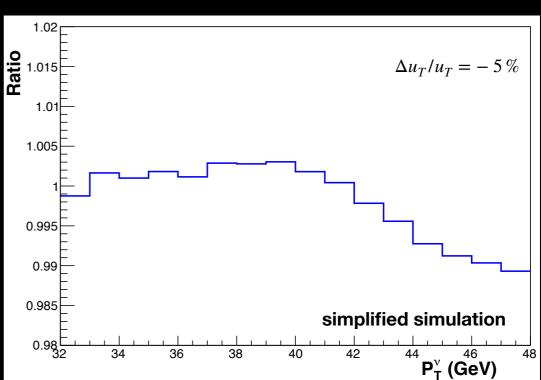
Measurement requires precise calibrations and momentum scale and resoution

$$\vec{p}_T = -(\vec{p}_T^{l} + \vec{u}_T)$$

Recoil scale







Detector simulation

Developed custom simulation for analysis

Models ionization energy loss, multiple scattering, bremsstrahlung, photon conversion, Compton scattering

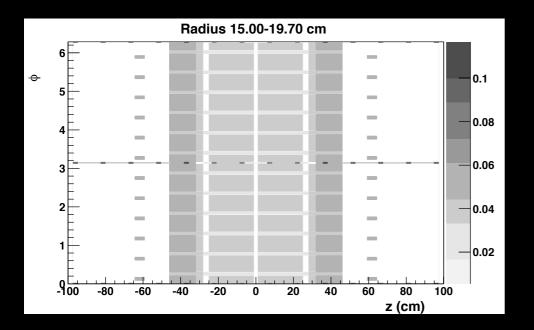
Acceptance map for muon detectors

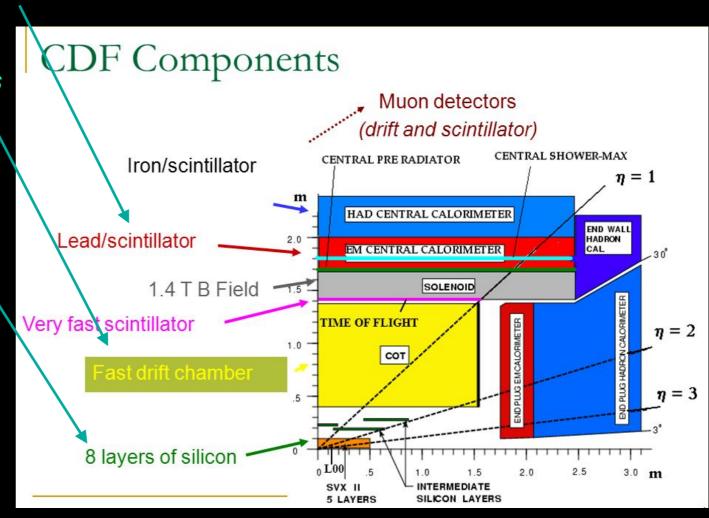
Parameterized GEANT4 model of electromagnetic calorimeter showers Includes shower losses due to finite calorimeter thickness

Kotwal & CH, NIMA 729, 25 (2013)

Hit-level model of central outer tracker Layer-by-layer resolution functions and efficiencies

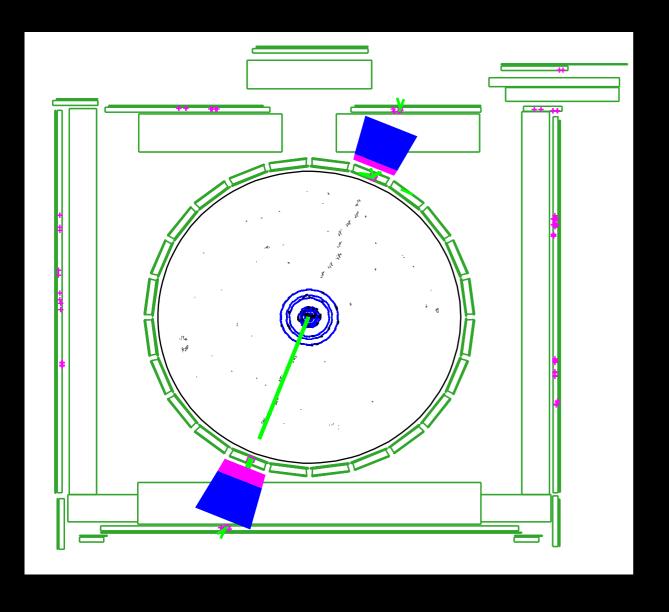
Material map of inner silicon detector Includes radiation lengths and Bethe-Bloch terms




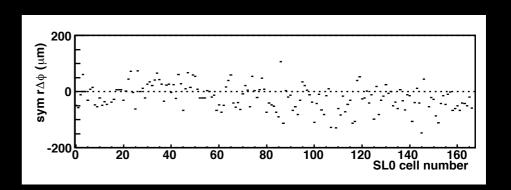


First step is to align the drift chamber (the "central outer tracker" or COT)

Two degrees of freedom (shift & rotation) for each of 2520 cells made up of twelve sense wires constrained using hit residuals from cosmic-ray tracks

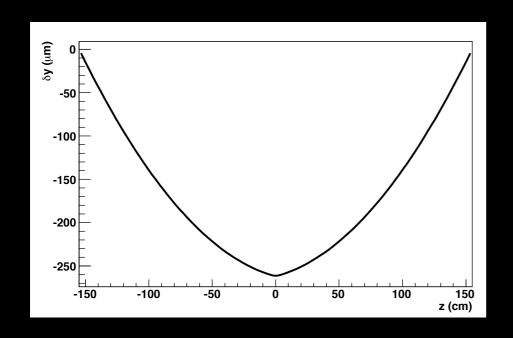


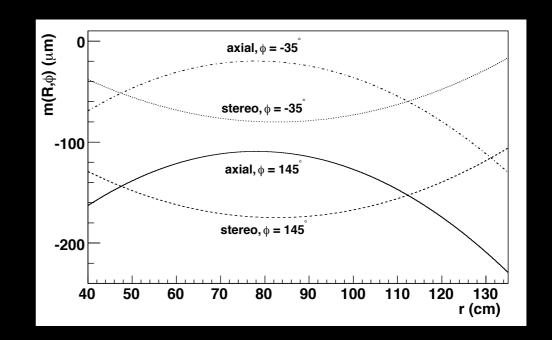


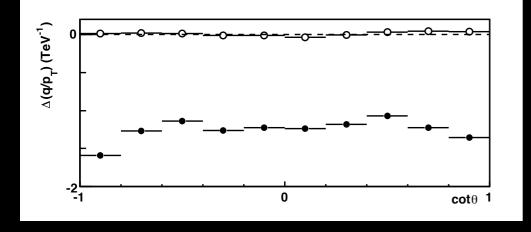


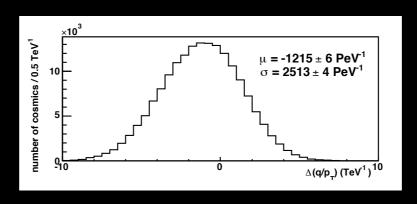
First step is to align the drift chamber (the "central outer tracker" or COT)

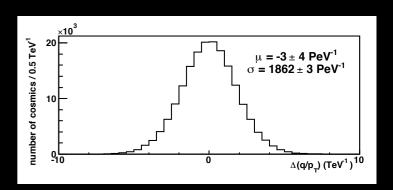
Two parameters for the electrostatic deflection of the wire within the chamber constrained using difference between fit parameters of incoming and outgoing cosmic-ray tracks







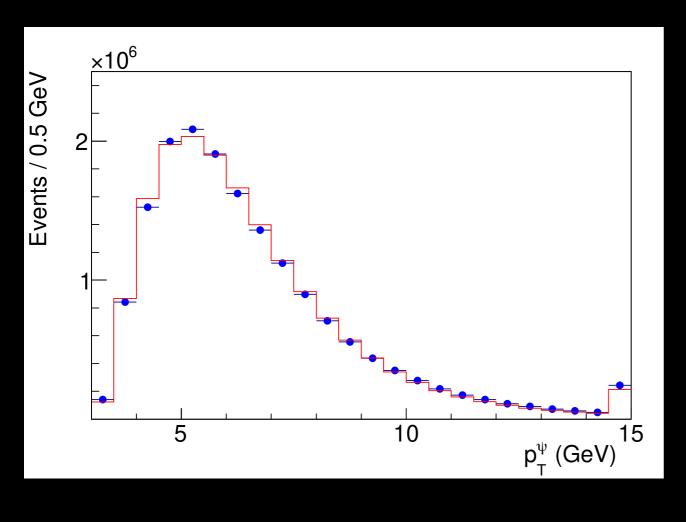


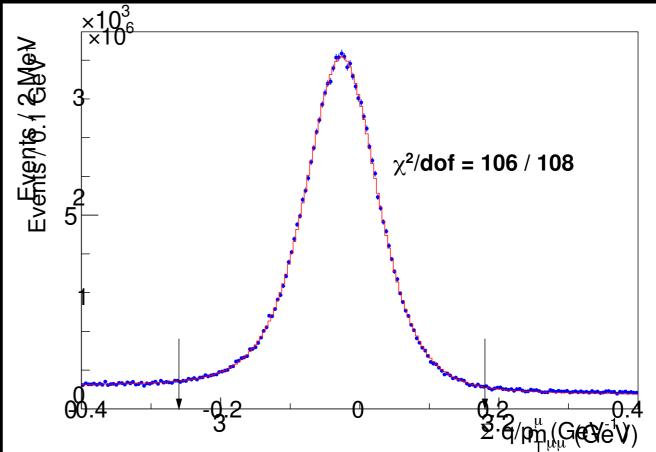


Second step is to calibrate the momentum scale using J/ψ decays to muons

Simulation:

Adjust kinematics to match the data Model resonance shape using hit-level simulation and NLO form factor for QED radiation

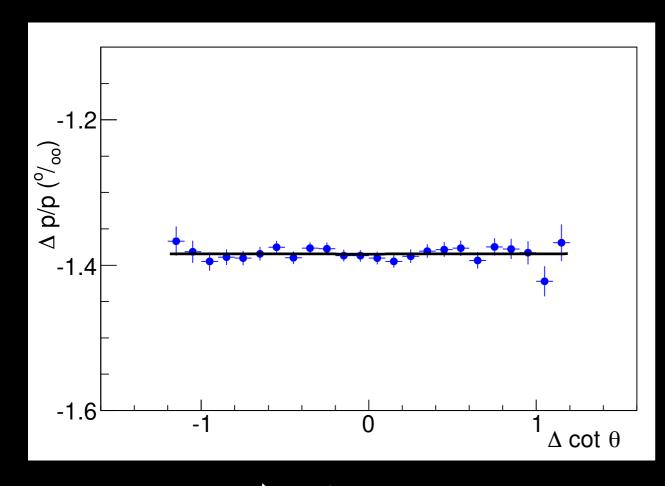


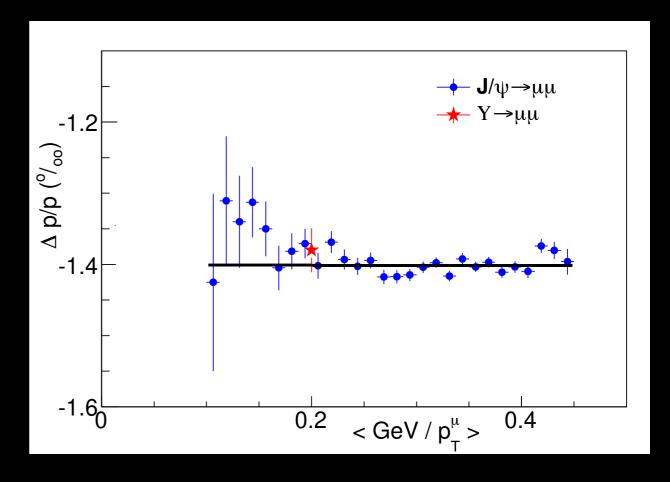


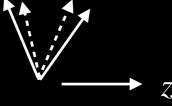
Second step is to calibrate the momentum scale using J/ψ decays to muons

Simulation corrections:

Correct the length scale of the tracker with mass measurement as a function of $\Delta \cot \theta$ Correct the amount of upstream material with mass measurement as a function of p_T^{-1}

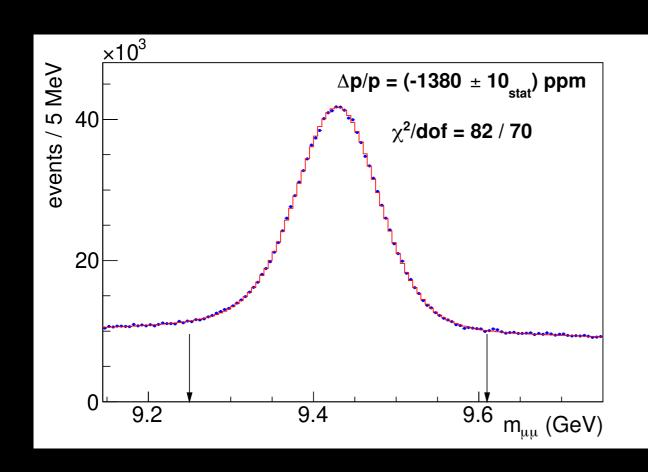


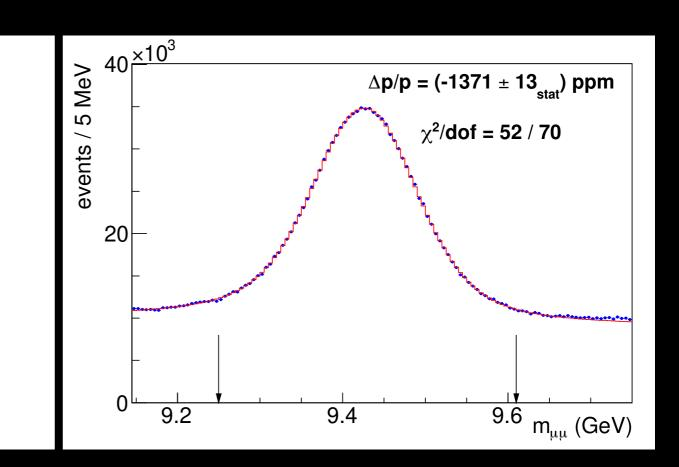




Third step is to calibrate the scale using Υ decays to muons

Compare fit results with and without constraining the track to the collision point





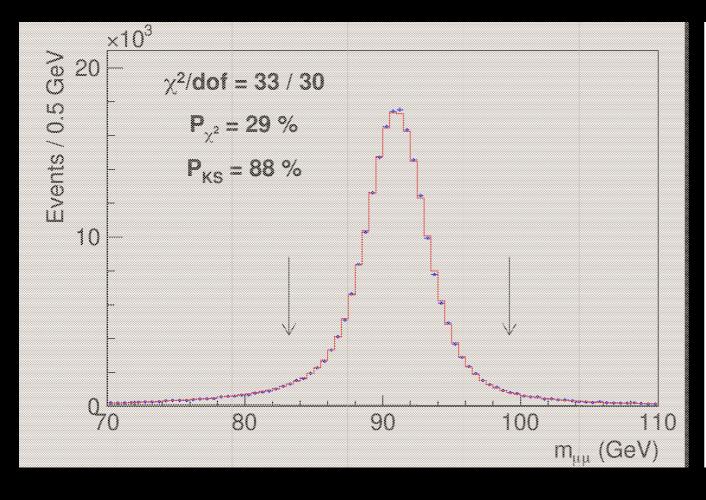
with constraint

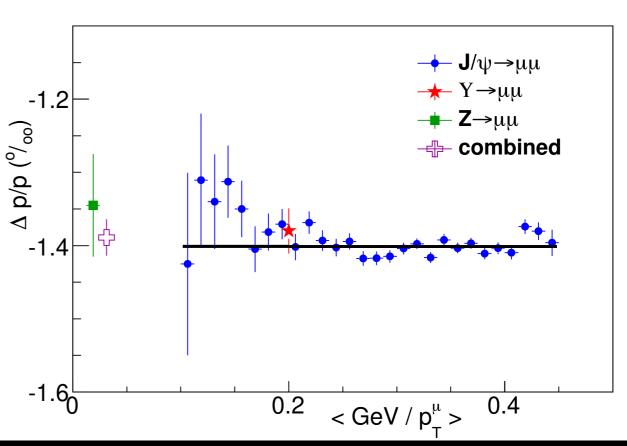
without constraint

Final step is to measure the Z boson mass

$$M_Z = 91\ 192.0 \pm 6.4_{stat} \pm 4.0_{sys} \, \mathrm{MeV}$$

Result blinded with [-50,50] MeV offset until previous steps were complete Combine all measurements into a final charged-track momentum scale



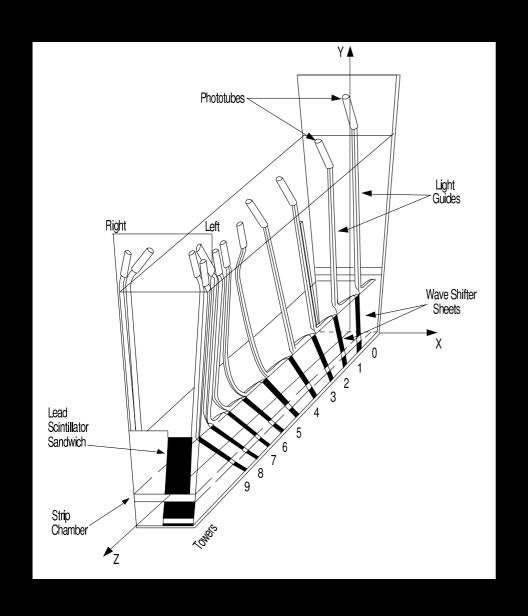


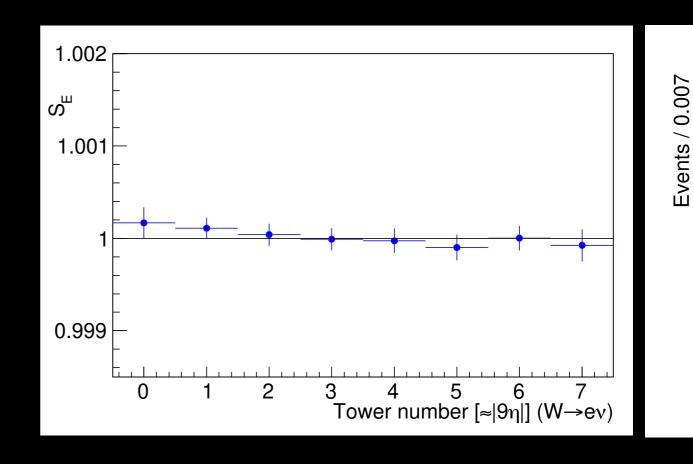
Electron momentum calibration

First step is to transfer the track calibration to the calorimeter (E/p) using W & Z decays

Data corrections:

Use mean E/p to remove time dependence & response variations in tower Fit ratio of calorimeter energy to track momentum to correct each tower in η



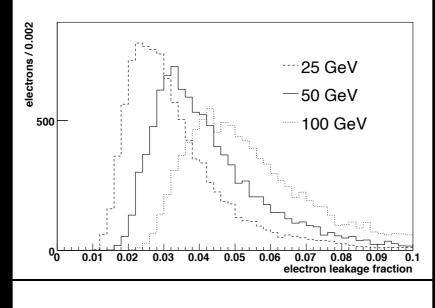


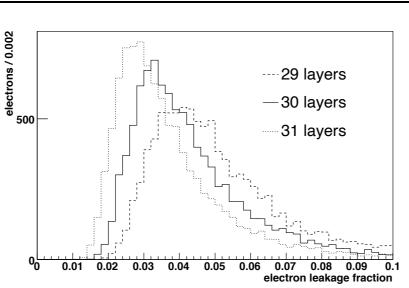
Electron momentum calibration

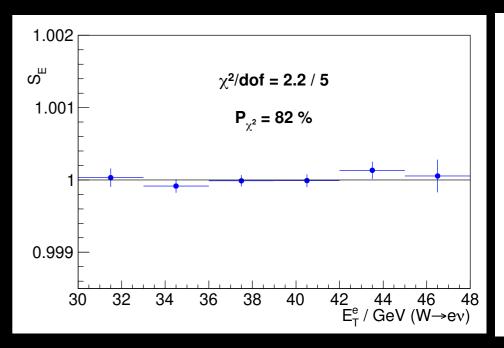
First step is to transfer the track calibration to the calorimeter (E/p) using W & Z decays

Parameterize calorimeter shower deposition and leakage based on GEANT4 Determine small calorimeter thickness corrections using region of low E/p in data Fit calorimeter scale as a function of E_T to correct for any remaining energy dependence

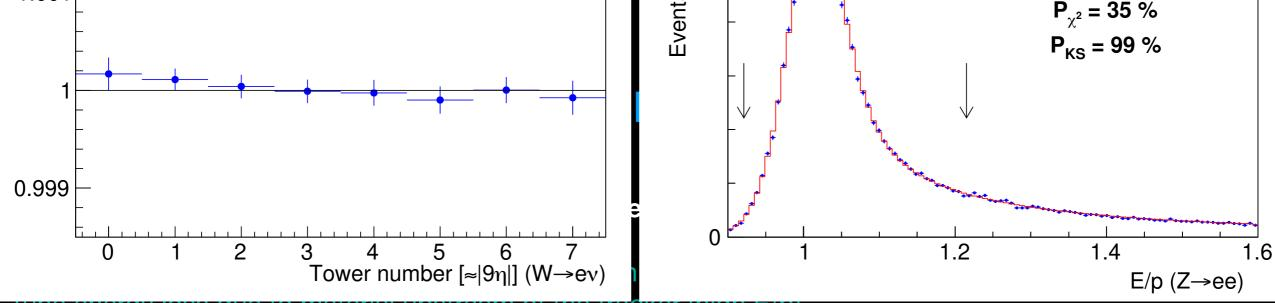
Tower	Thickness (x_0)	Number of lead sheets
0	17.9	30
1	18.2	30
2	18.2	29
3	17.8	27
4	18.0	26
5	17.7	24
6	18.1	23
7	17.7	21
8	18.0	20





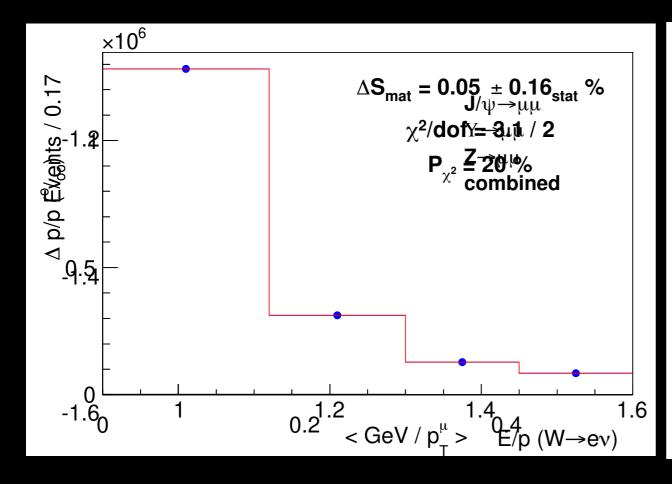


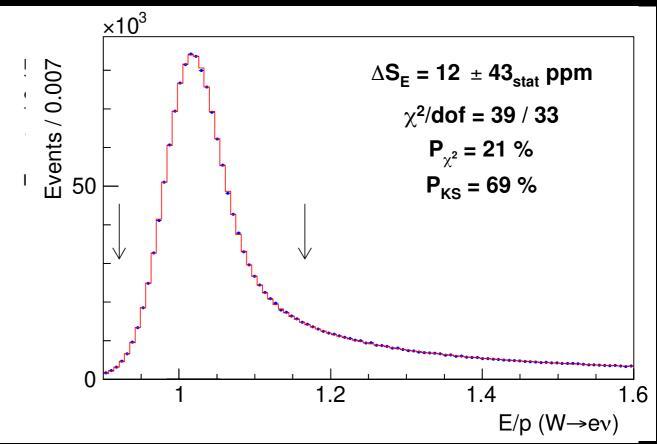
Kotwal & CH, NIMA 729, 25 (2013)



Tune energy loss due to material upstream of the tracker (nigh ⊏/p)

Sampling resolution given by
$$\sigma_E/E = \sqrt{\frac{12.6 \,\%}{E_T}} + \kappa^2$$
 with $\kappa = 0.7 - 1.1 \,\%$ increasing with tower η





Electron momentum calibration

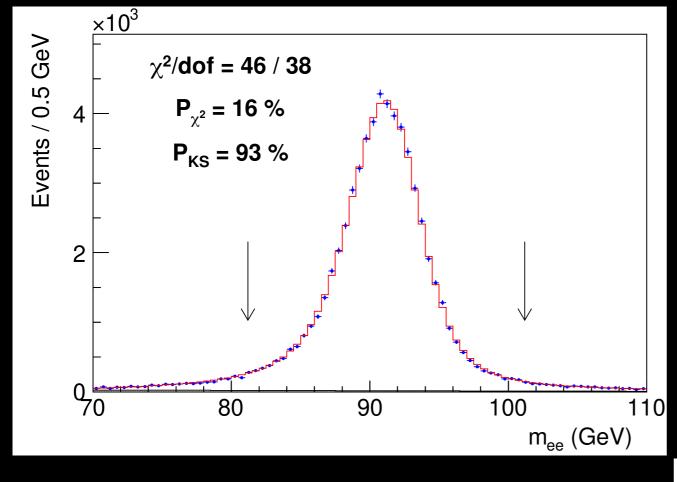
Second step is the measurement of the Z boson mass

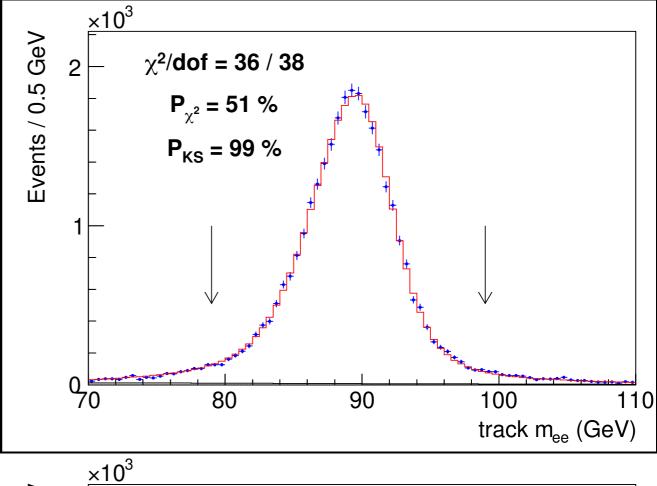
$$M_Z = 91\ 194.3 \pm 13.8_{stat} \pm 7.6_{sys} \text{ MeV}$$

As a consistency check measure mass using only track information

e.g. $M_Z = 91\ 215.2 \pm 22.4$ MeV for non-radiative electrons (E/p<1.1)

Same blinding as for muon channel



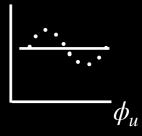


 $\sqrt{2}$ /dof - 62 / 58

Recoil momentum calibration

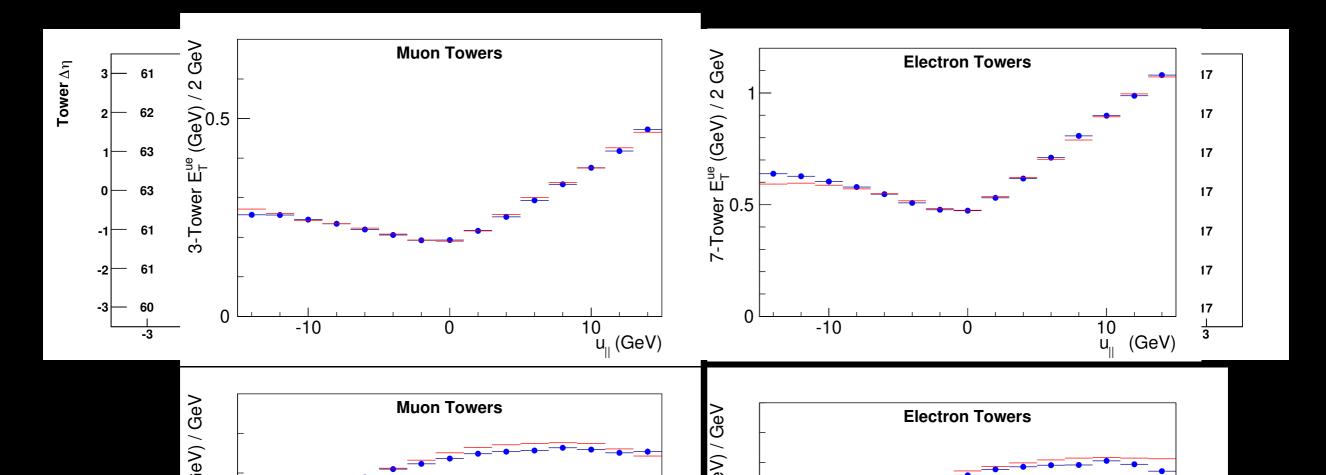
First step is the alignment of the calorimeters

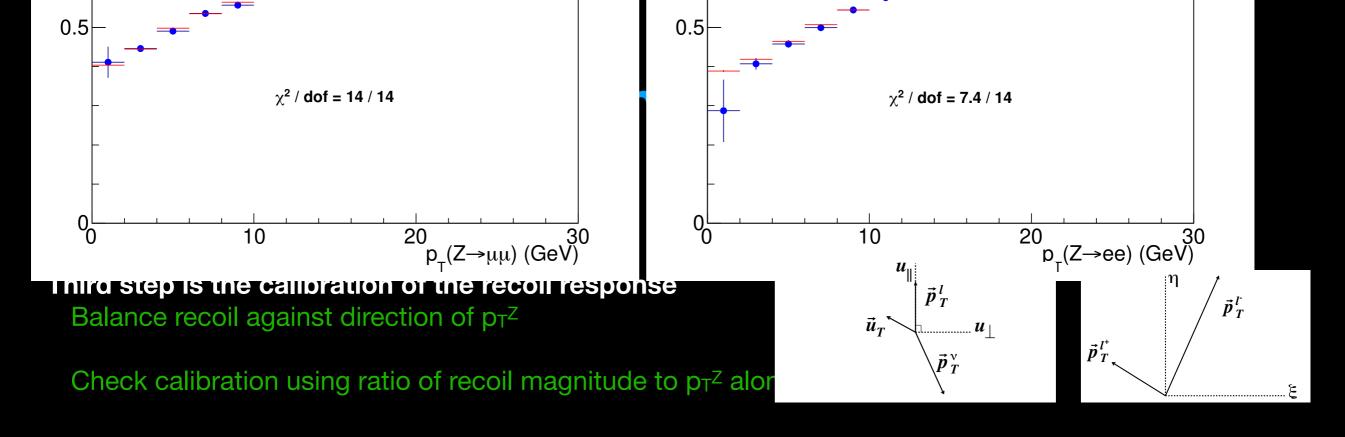
Misalignments relative to the beam axis cause a modulation in the recoil direction Alignment performed separately for each run period using minimum-bias data

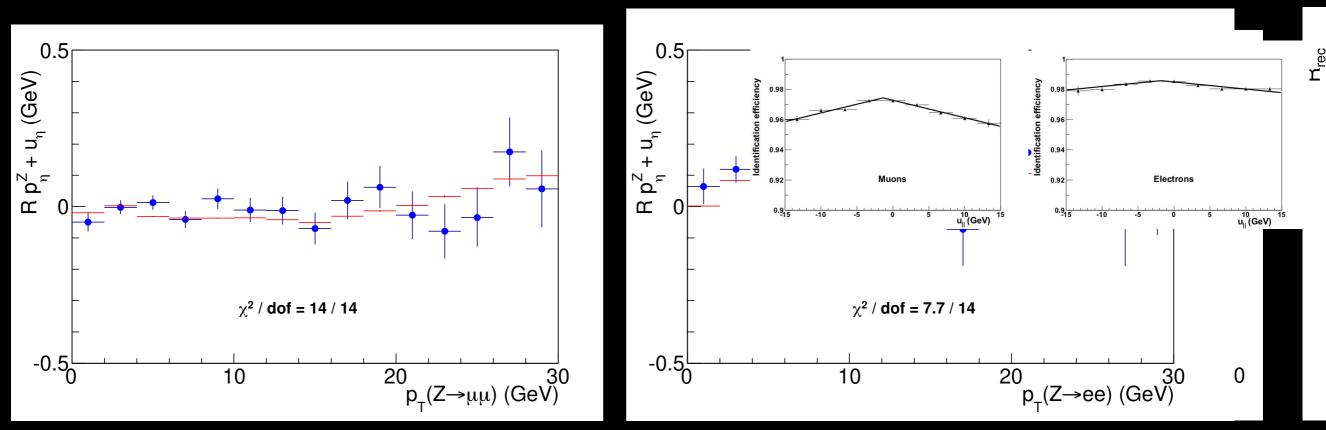


Second step is the reconstruction of the recoil

Remove towers traversed by identified leptons
Remove corresponding recoil energy in simulation using towers rotated by 90° validate using towers rotated by 180°



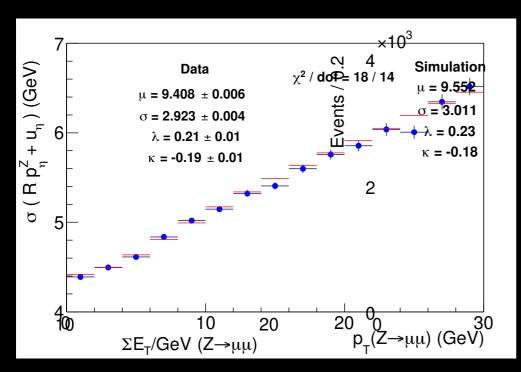


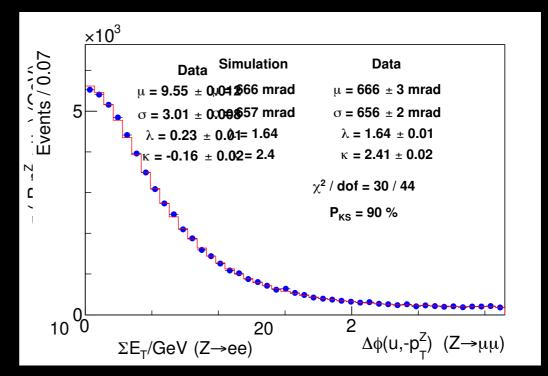


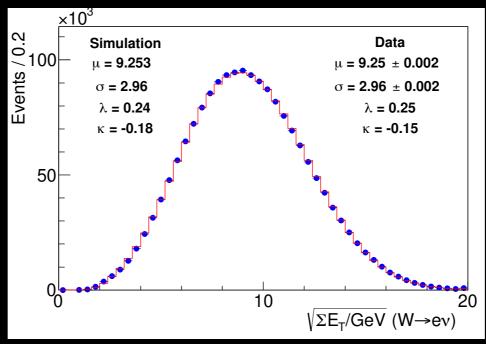
Recoil momentum calibration

Fourth step is the calibration of the recoil resolution

Includes jet-like energy and angular resolution, additional dijet fraction term, and pileup





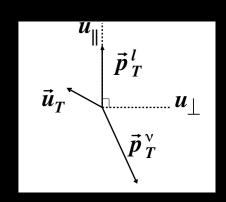


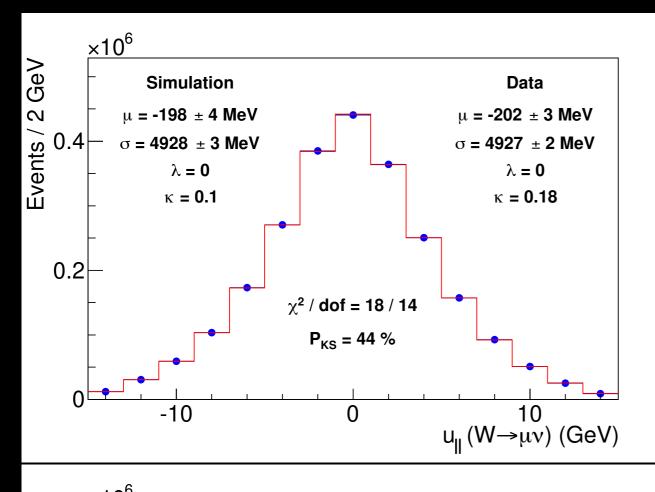
Recoil momentum validation

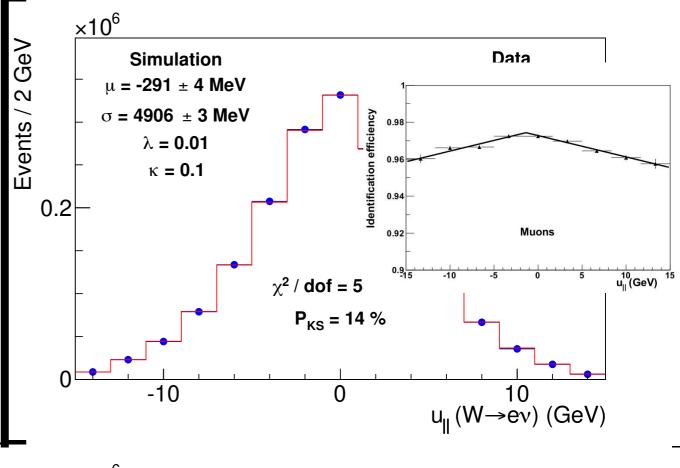
W boson recoil distributions validate the model

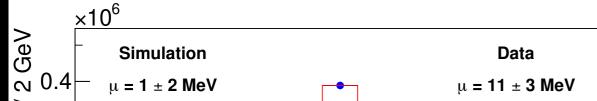
Most important is the recoil projected along the charged-lepton's momentum $(u_{||})$

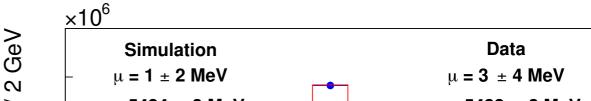
$$m_T \approx 2p_T \sqrt{1 + u_{||}/p_T} \approx 2p_T + u_{||}$$

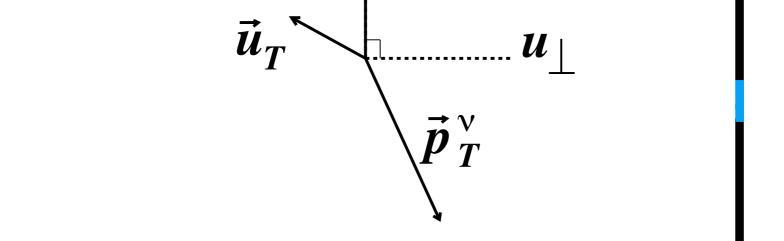


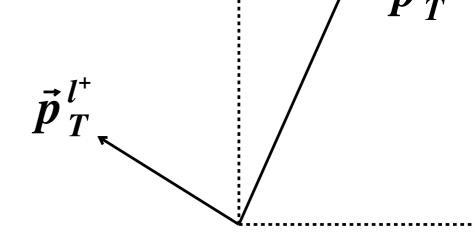








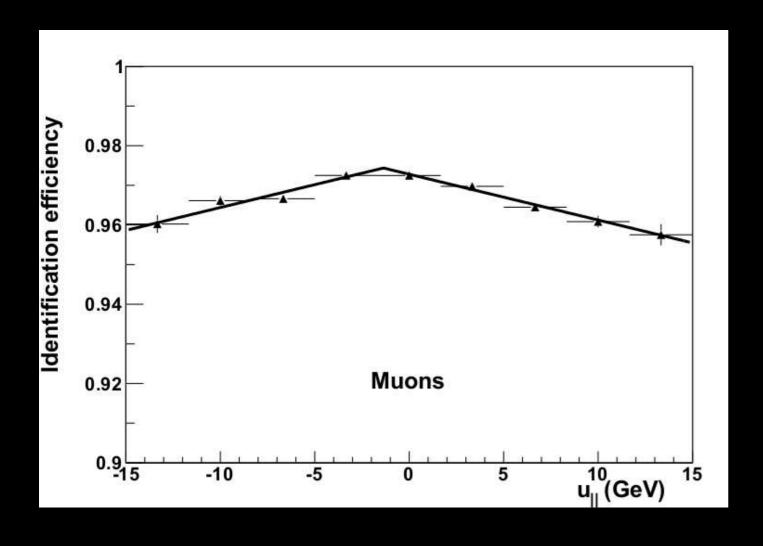


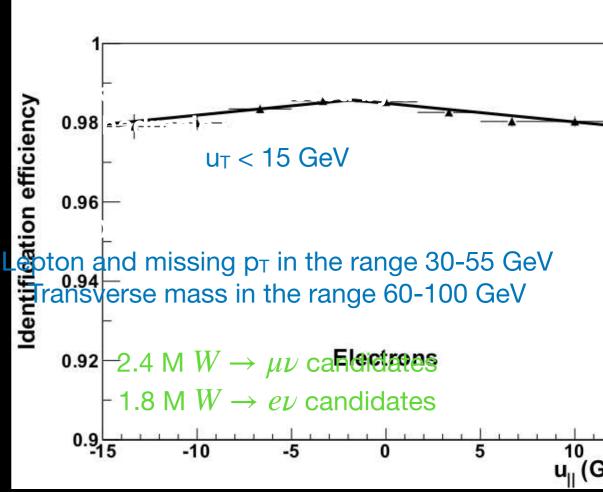


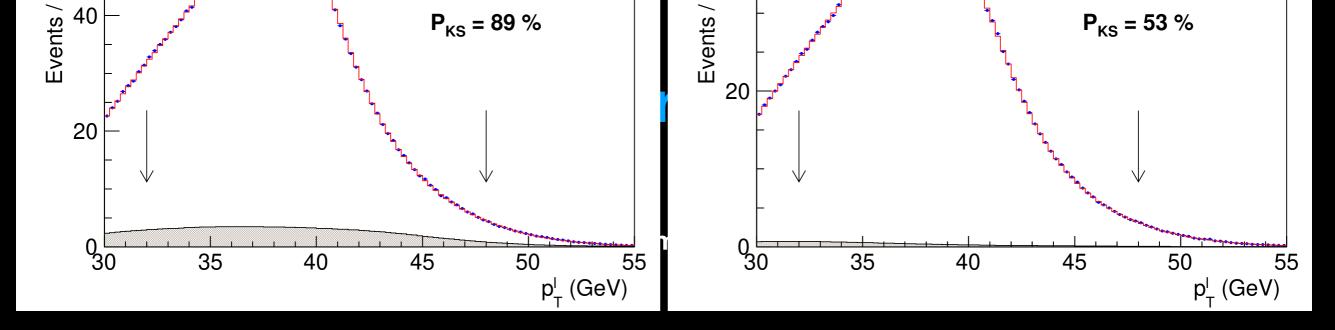
Triggers with low momentum thresholds (18 GeV) and very loose lepton id

Offline id also loose, efficiencies vary by 2% as hadronic recoil direction changes

No lepton isolation requirement in trigger or offline selection

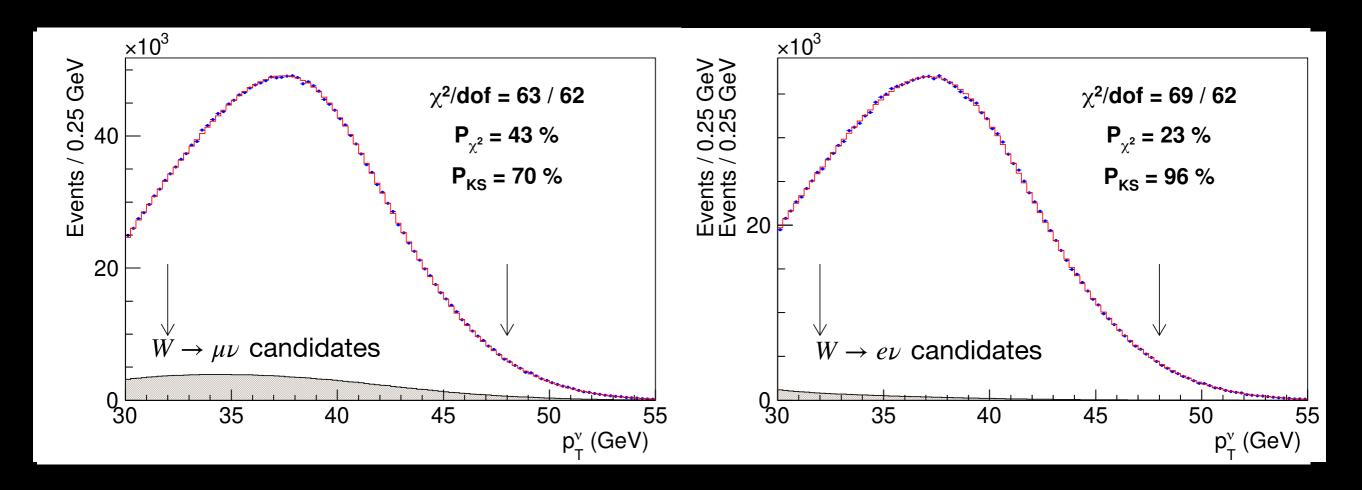






Largest background is $Z \to \mu\mu$ with one unreconstructed muon: **7.4% of data sample** $W \to \tau\nu$ background is ~1% in each channel: largest background in electron sample

Background from hadrons misreconstructed as leptons estimated using data: 0.2-0.3%



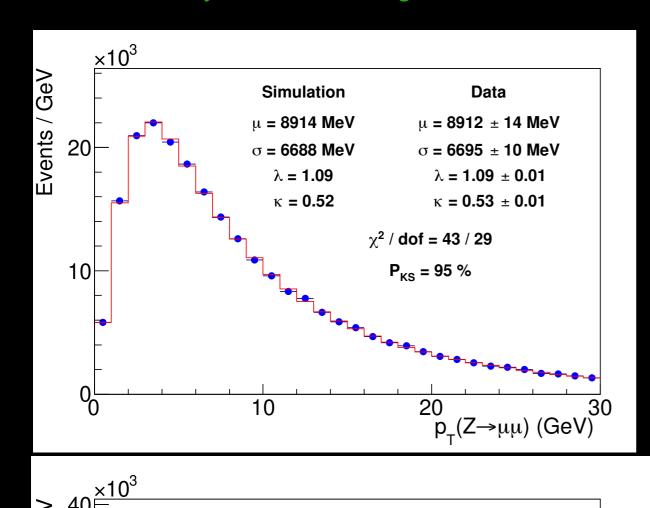
W boson transverse momentum

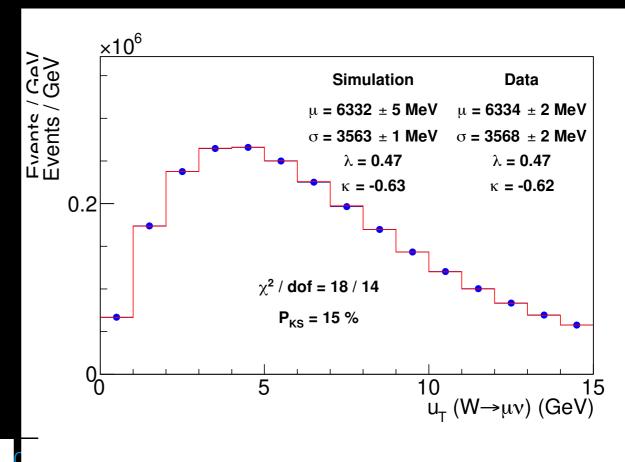
Boson p_T impacts the p_T distributions of the decay leptons

Resbos used to generate events with non-perturbative parameters and NNLL resummation to model the region of low boson p_T

Z boson p_T used to constrain the non-perturbative parameter g_2 and the perturbative coupling α_s

Resbos models W boson p_T well uncertainty estimated using DYQT and constrained with data





Events / GeV

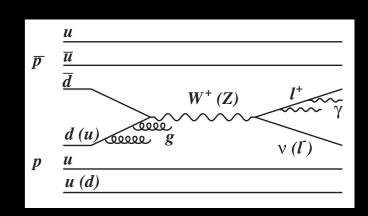
W boson production and decay

Parton distributions impact the measurement through lepton acceptance

Restriction in η reduces the fraction of low-p_T leptons

Small correction applied to update to NNPDF3.1 NNLO PDF

The set with the most W charge asymmetry measurements at the time



Uncertainty determined using a principal component analysis on the replica set

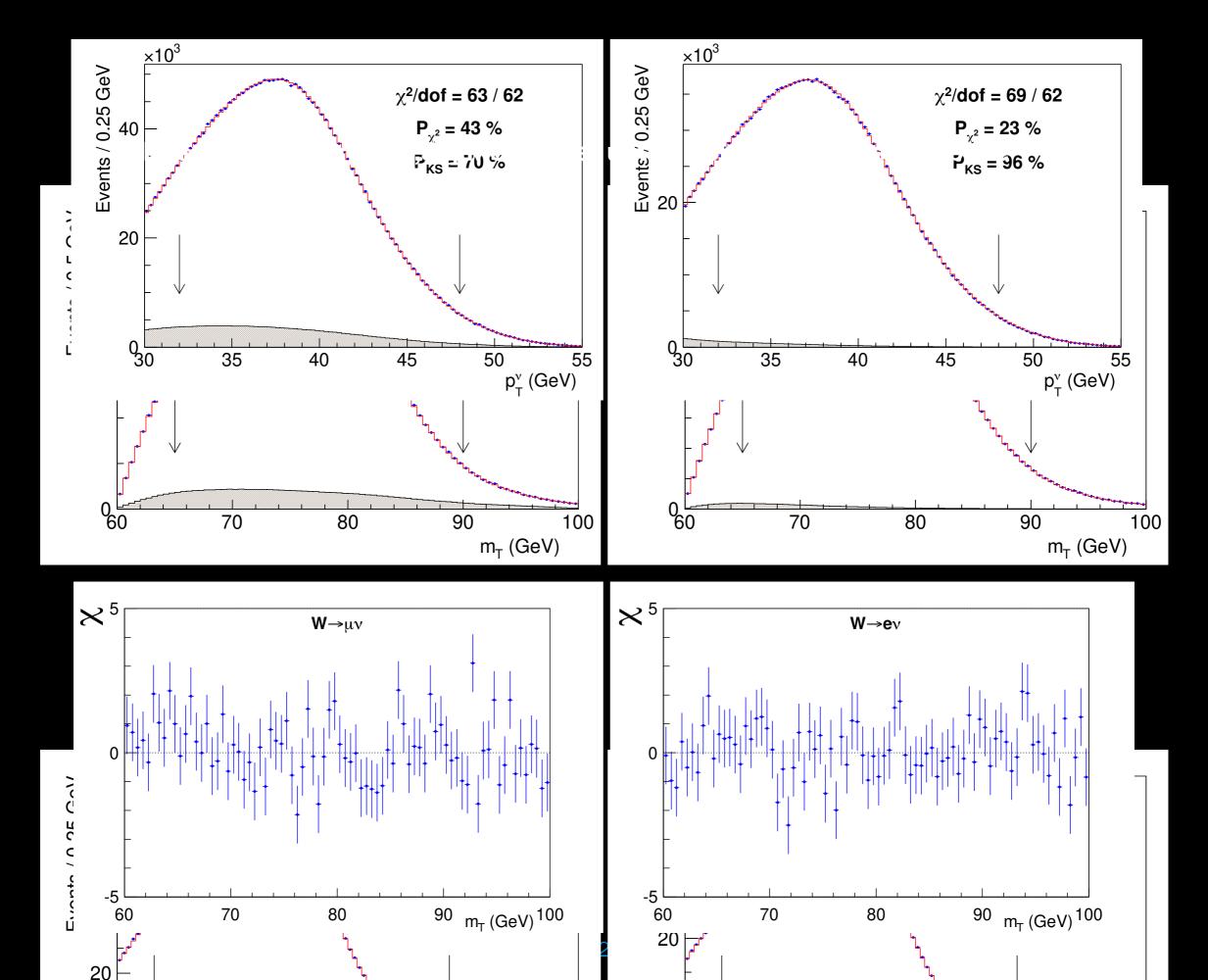
Measurement sensitive to ~15 eigenvectors

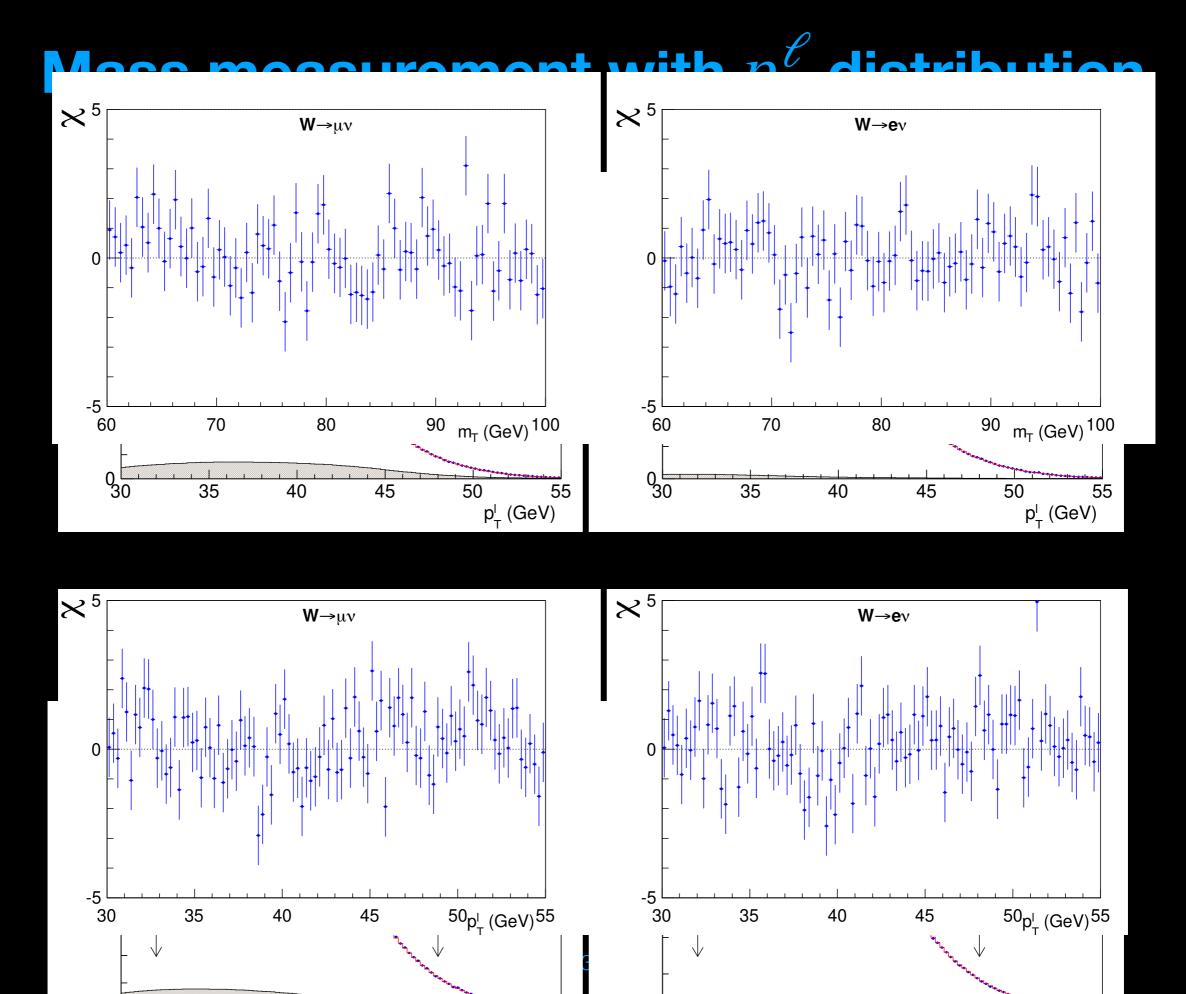
Leading 25 eigenvectors used to estimate uncertainty (3.9 MeV)

Three general NNLO PDF sets (NNPDF3.1, CT18, and MMHT14) have a range of ± 2.1 MeV from mean

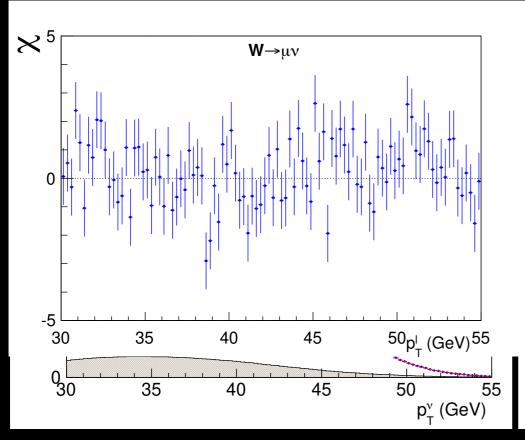
Photos resummation with ME corrections used to model final-state photon radiation

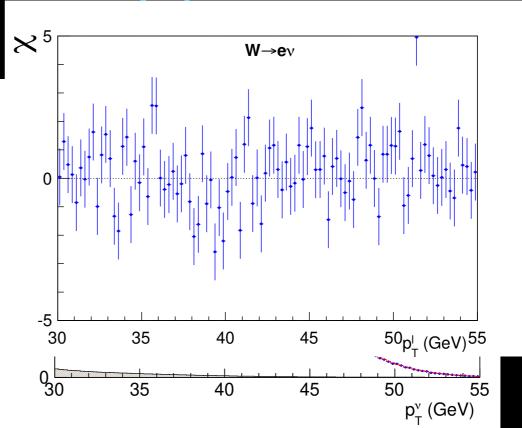
validated by studying the average radiation in EM towers around the charged lepton, and with the Z mass measurement

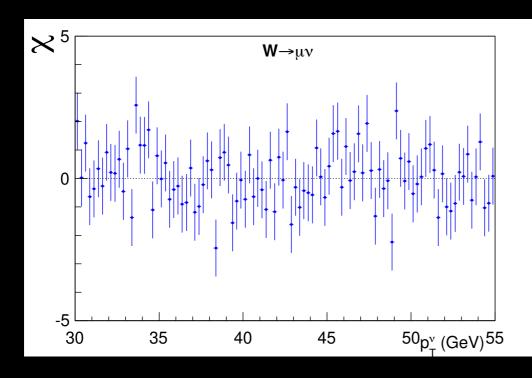


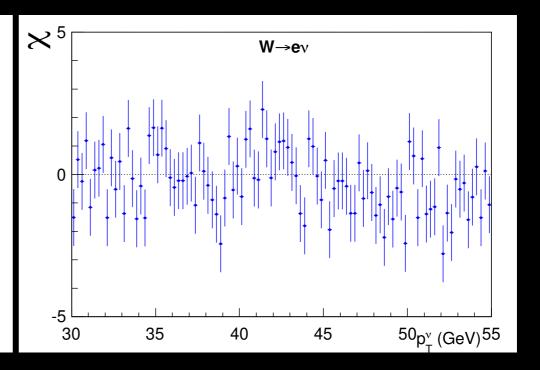


Mass measurement with p_T^{ν} distribution









W boson mass measurement

Combination	m_T fit		p_T^ℓ fit		$p_T^{ u}$ fit		Value (MeV)	χ^2/dof	Probability
	Electrons	Muons	Electrons	Muons	Electrons	Muons			(%)
$\overline{m_T}$	✓	√					$80\ 439.0 \pm 9.8$	1.2 / 1	28
p_T^ℓ			✓	\checkmark			$80\ 421.2 \pm 11.9$	0.9 / 1	36
p_T^ν					✓	\checkmark	$80\ 427.7 \pm 13.8$	0.0 / 1	91
$m_T \ \& \ p_T^\ell$	✓	\checkmark	✓	\checkmark			$80\ 435.4 \pm 9.5$	4.8 / 3	19
$m_T~\&~p_T^{ u}$	✓	\checkmark			✓	\checkmark	$80\ 437.9 \pm 9.7$	2.2 /3	53
$p_T^\ell \ \& \ p_T^ u$			✓	\checkmark	✓	\checkmark	$80\ 424.1 \pm 10.1$	1.1 / 3	78
Electrons	✓		✓		✓		$80\ 424.6 \pm 13.2$	3.3 / 2	19
Muons		\checkmark		\checkmark		\checkmark	$80\ 437.9 \pm 11.0$	3.6 / 2	17
All	✓	✓	✓	\checkmark	✓	√	$80\ 433.5 \pm 9.4$	7.4 / 5	20

Fit difference	Muon channel	Electron channel
$\overline{M_W(\ell^+)} - M_W(\ell^-)$	$-7.8\pm18.5_{\rm stat}\pm12.7_{\rm COT}$	$14.7 \pm 21.3_{\rm stat} \pm 7.7_{\rm stat}^{\rm E/p} \ (0.4 \pm 21.3_{\rm stat})$
$M_W(\phi_\ell > 0) - M_W(\phi_\ell < 0)$	$24.4 \pm 18.5_{\rm stat}$	$9.9 \pm 21.3_{\rm stat} \pm 7.5_{\rm stat}^{\rm E/p} \ (-0.8 \pm 21.3_{\rm stat})$
$M_Z(\text{run} > 271100) - M_Z(\text{run} < 271100)$	$5.2 \pm 12.2_{\rm stat}$	$63.2 \pm 29.9_{\rm stat} \pm 8.2_{\rm stat}^{\rm E/p} \ (-16.0 \pm 29.9_{\rm stat})$

Summary

W boson mass an important parameter for understanding naturalness

Measurement of W boson mass with <10 MeV precision achieved with complete CDF data set

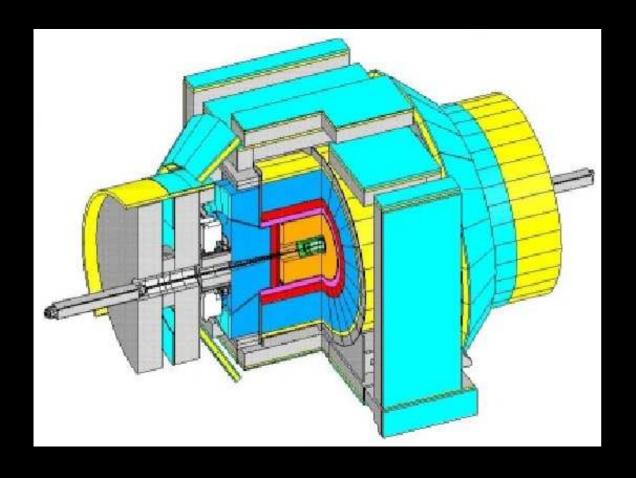
Result of >20 years of experience with the CDF II detector

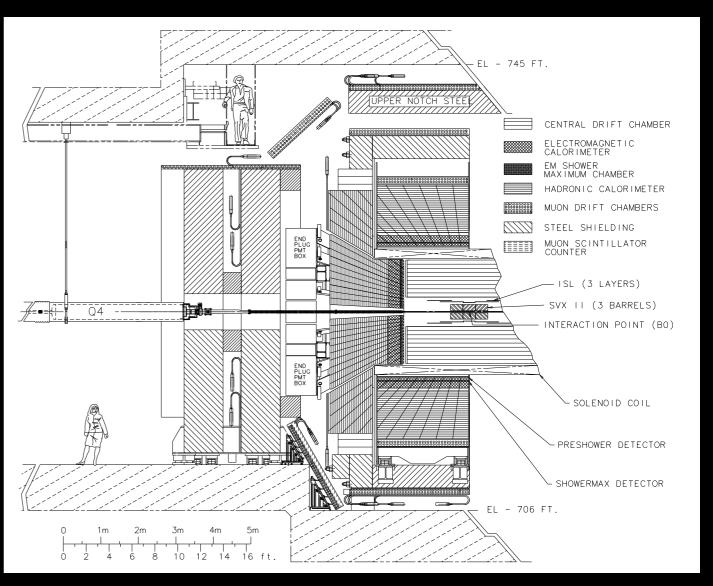
0.01% precision required flexibility: all experimental aspects controlled by the analysis team Reconstruction, alignment, calibration, simulation, analysis

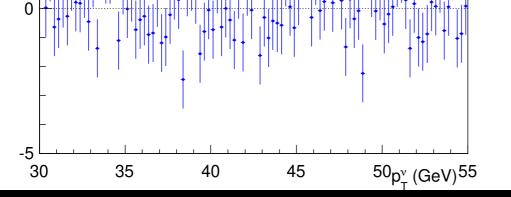
Analysis procedures approved pre-unblinding and frozen

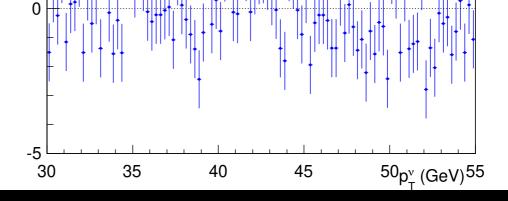
Surprising 0.1% deviation from SM motivates expanded study of mw measurements and procedures

Backup









Source of systematic		m_T fit			p_T^{ℓ} fit			p_T^{ν} fit	
uncertainty	Electrons		Common	Electrons	• •	Common	Electrons		Common
Lepton energy scale	5.8	2.1	1.8	5.8	2.1	1.8	5.8	2.1	1.8
Lepton energy resolution	0.9	0.3	-0.3	0.9	0.3	-0.3	0.9	0.3	-0.3
Recoil energy scale	1.8	1.8	1.8	3.5	3.5	3.5	0.7	0.7	0.7
Recoil energy resolution	1.8	1.8	1.8	3.6	3.6	3.6	5.2	5.2	5.2
Lepton $u_{ }$ efficiency	0.5	0.5	0	1.3	1.0	0	2.6	2.1	0
Lepton removal	1.0	1.7	0	0	0	0	2.0	3.4	0
Backgrounds	2.6	3.9	0	6.6	6.4	0	6.4	6.8	0
p_T^Z model	0.7	0.7	0.7	2.3	2.3	2.3	0.9	0.9	0.9
p_T^W/p_T^Z model	0.8	0.8	0.8	2.3	2.3	2.3	0.9	0.9	0.9
Parton distributions	3.9	3.9	3.9	3.9	3.9	3.9	3.9	3.9	3.9
QED radiation	2.7	2.7	2.7	2.7	2.7	2.7	2.7	2.7	2.7
Statistical	10.3	9.2	0	10.7	9.6	0	14.5	13.1	0
Total	13.5	11.8	5.8	16.0	14.1	7.9	18.8	17.1	7.4

Background fractions

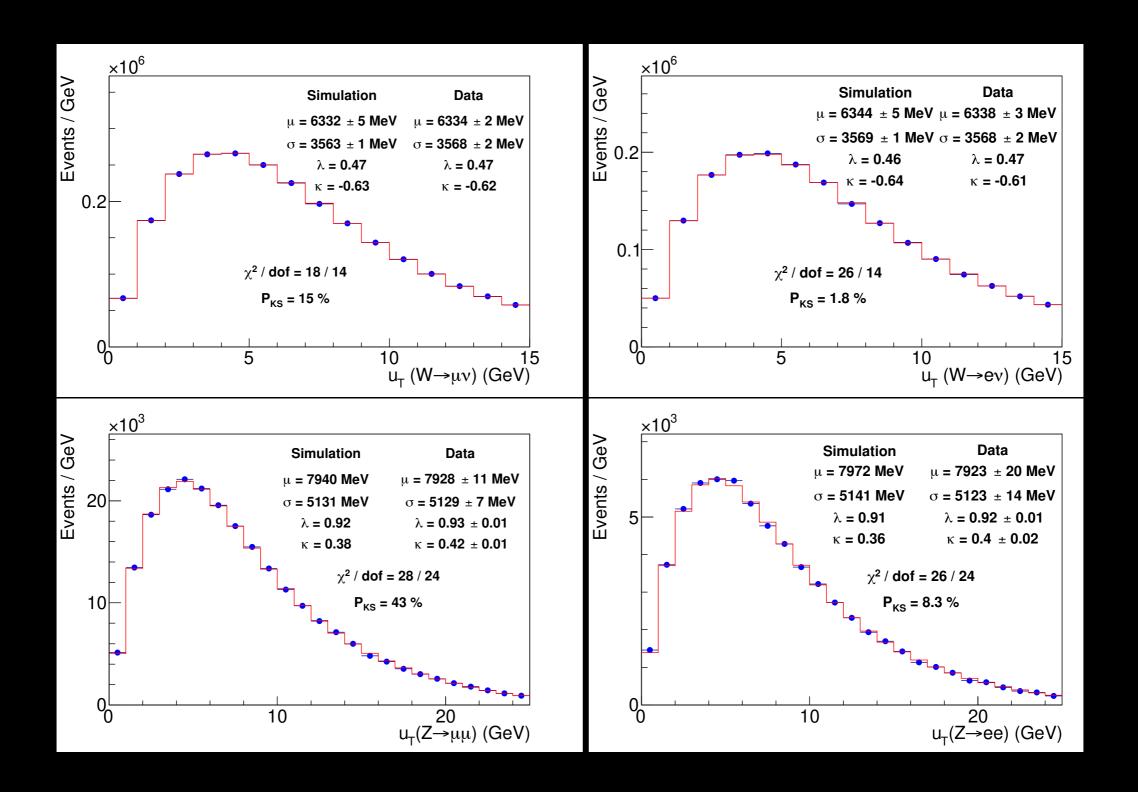
	Fraction	$\delta M_W \; ({ m MeV})$			
Source	(%)	m_T fit	p_T^μ fit	p_T^{ν} fit	
$Z/\gamma^* \to \mu\mu$	7.37 ± 0.10	1.6 (0.7)	3.6 (0.3)	0.1 (1.5)	
W o au u	0.880 ± 0.004	0.1(0.0)	0.1(0.0)	0.1(0.0)	
Hadronic jets	0.01 ± 0.04	0.1(0.8)	-0.6 (0.8)	2.4 (0.5)	
Decays in flight	0.20 ± 0.14	1.3 (3.1)	1.3(5.0)	-5.2 (3.2)	
Cosmic rays	0.01 ± 0.01	0.3(0.0)	0.5(0.0)	0.3(0.3)	
Total	8.47 ± 0.18	2.1 (3.3)	3.9(5.1)	5.7 (3.6)	

	Fraction	$\delta M_W \; ({ m MeV})$			
Source	(%)	m_T fit	p_T^e fit	p_T^{ν} fit	
$Z/\gamma^* \to ee$	0.134 ± 0.003	0.2 (0.3)	0.3 (0.0)	0.0(0.6)	
$W \to \tau \nu$	0.94 ± 0.01	0.6(0.0)	0.6(0.0)	0.6(0.0)	
Hadronic jets	0.34 ± 0.08	2.2(1.2)	0.9(6.5)	6.2 (-1.1)	
Total	1.41 ± 0.08	2.3 (1.2)	1.1 (6.5)	6.2 (1.3)	

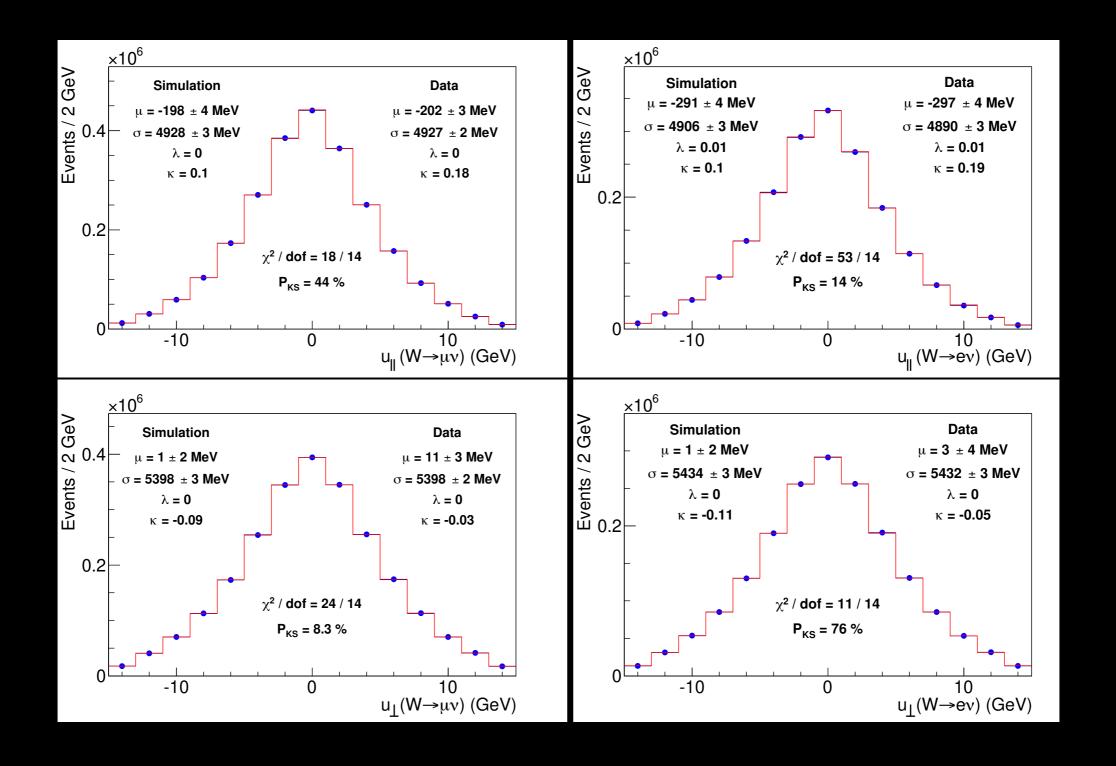
Initial state LO & NLO

W+ initial	Туре	Pythia LO	Madgraph LO	Madgraph NLO
u dbar	V-V	81.7%	82.0%	82.7%
dbar u	S-S	8.9%	9.0%	8.8%
u sbar	V-S	1.6%	1.9%	1.8%
sbar u	S-S	0.3%	0.3%	0.3%
c sbar	S-S	2.9%	2.9%	-
sbar c	S-S	2.9%	2.9%	-
c dbar	S-V	0.7%	0.7%	-
dbar c	S-S	0.2%	0.2%	-
u g	v-g		-	3.7%
g dbar	g-v		-	1.8%
g u	g-s		-	0.4%
dbar g	s-g		-	0.5%
g sbar	g-s		-	0.02%
sbar g	s-g		-	0.02%

Recoil in W & Z events



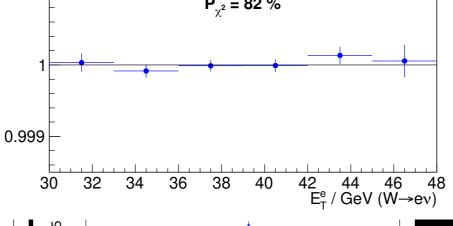
Recoil projections in W events



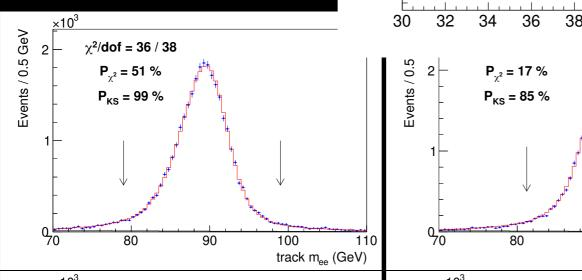
Recoil model parameters

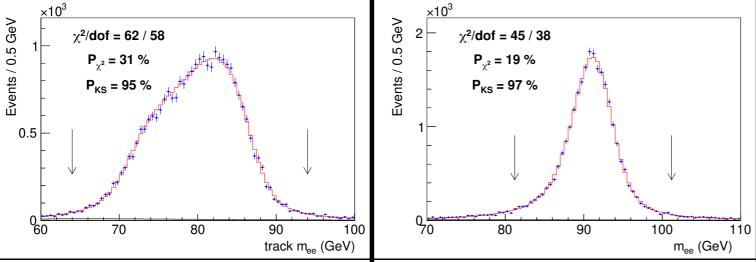
Parameter	Description	Source	m_T	p_T^ℓ	$p_T^{ u}$
a	average response	Fig. S23	-1.6	-2.9	-0.2
b	response non-linearity	Fig. S23	-0.8	-2.0	0.7
Response			1.8	3.5	0.7
N_V	spectator interactions	Fig. S24	0.5	-3.2	3.6
$s_{ m had}$	sampling resolution	Fig. S24	0.3	0.3	0.8
$f_{\pi^0}^4$	EM fluctuations at low u_T	Fig. S25	-0.3	-0.2	-1.0
$f_{\pi^0}^{15}$	EM fluctuations at high u_T	Fig. S25	-0.3	-0.3	-0.2
α	angular resolution at low u_T	Fig. S26	1.4	0.1	2.5
β	angular resolution at intermediate u_T	Fig. S26	0.2	0.1	0.7
γ	angular resolution at high u_T	Fig. S26	0.3	0.3	0.7
f_2^a	average dijet component	Fig. S27	0.1	-1.1	0.8
f_2^s	variation of dijet component with u_T	Fig. S27	-0.1	-0.2	-0.1
k_{ξ}	average dijet resolution	Fig. S28	-0.1	0.1	-0.3
δ_{ξ}	fluctuations in dijet resolution	Fig. S28	-0.2	0.2	-1.1
A_{ξ}	higher-order term in dijet resolution	Fig. S28	0.1	-1.0	0.7
μ_{ξ}		Fig. S28	-0.5	-0.4	-0.9
ϵ_{ξ}		Fig. S28	0.1	-0.2	0.4
S_{ξ}^{+}		Fig. S28	0.5	-0.4	1.4
S_{ξ}^{-}		Fig. S28	-0.3	-0.2	-0.5
q_{ξ}		Fig. S28	-0.2	0.0	0.2
Resolution			1.8	3.6	5.2

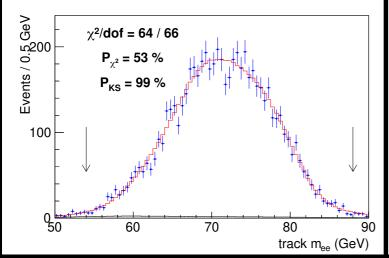
Z mass fit

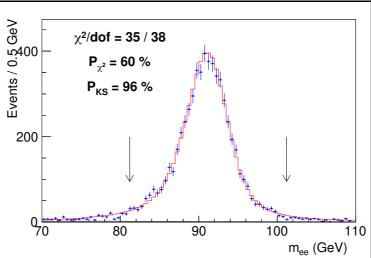


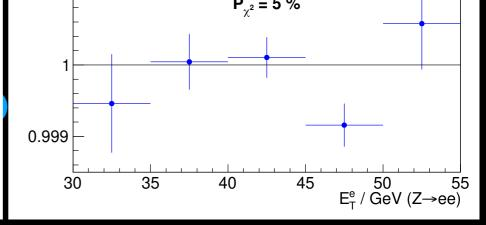
 m_{ee} (GeV)





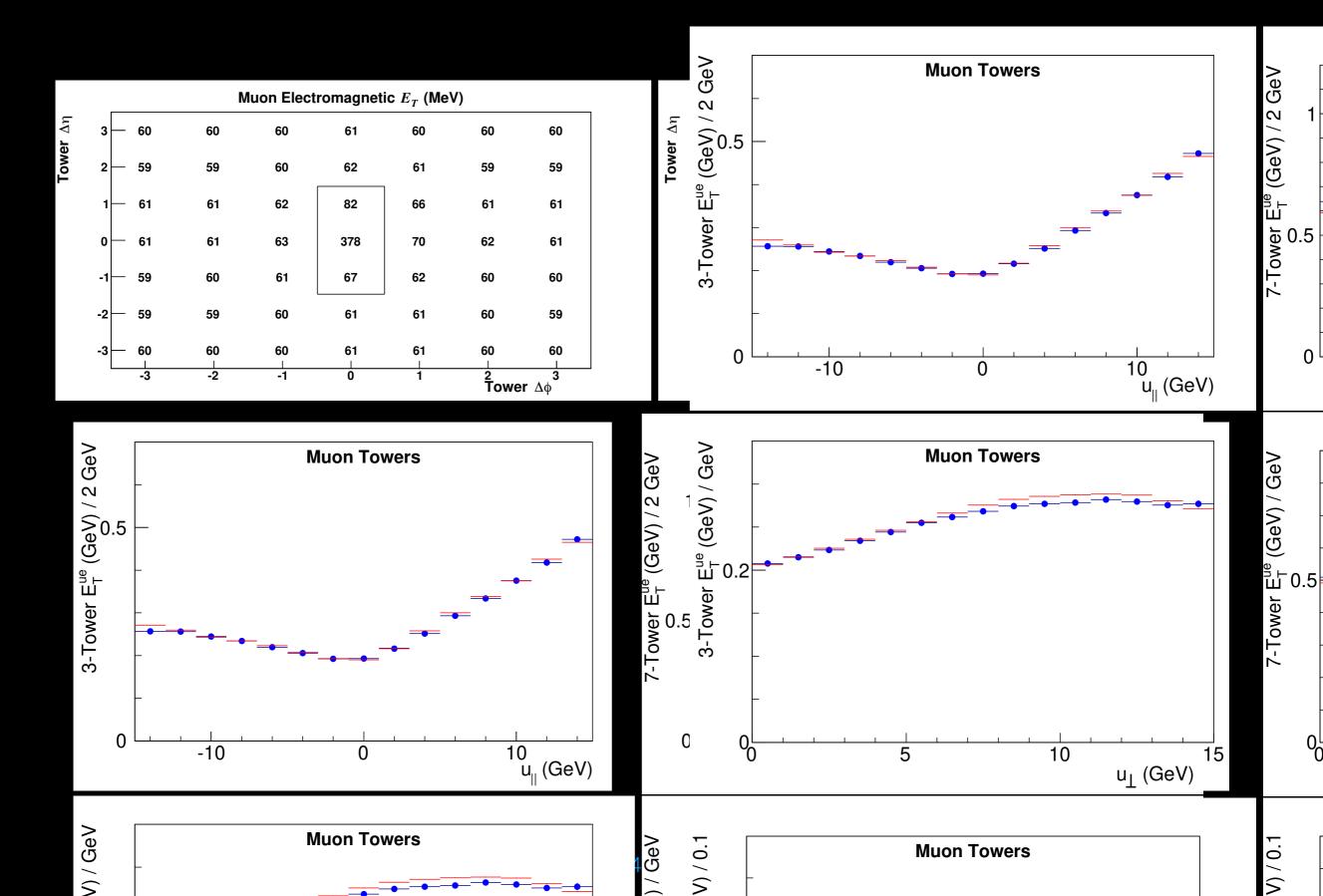




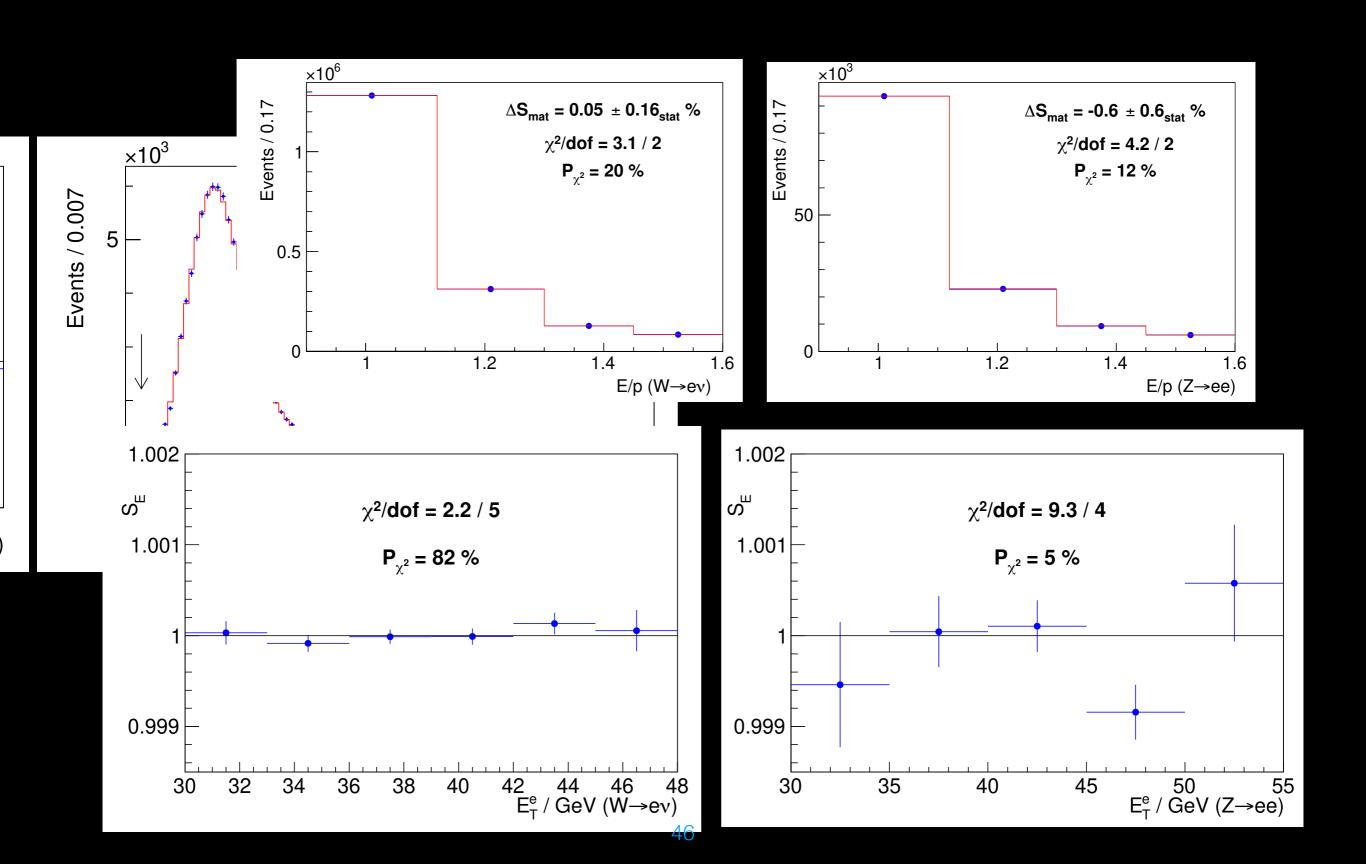


$E/p < 1.1$ only 91190.9 ± 19.7 9	1215.2 ± 22.4
$E/p > 1.1$ and $E/p < 1.1$ 91 201.1 \pm 21.5 9	1259.9 ± 39.0
$E/p > 1.1$ only 91184.5 ± 46.4 93	1167.7 ± 109.9

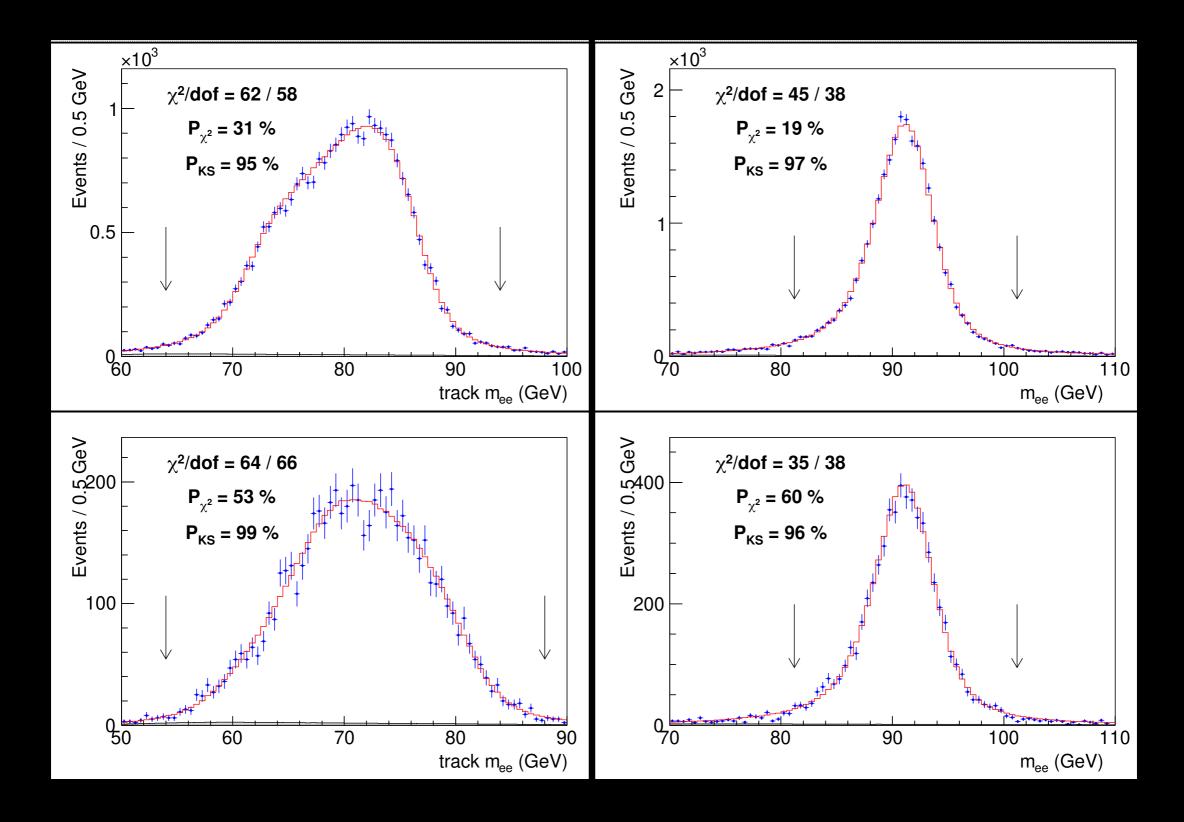
Recoil reconstruction in muon channel



Electron momentum calibration



Electron momentum calibration



Muon momentum calibration

Source	J/ψ (ppm)	Υ (ppm)	Correlation (%)
QED	1	1	100
Magnetic field non-uniformity	13	13	100
Ionizing material correction	11	8	100
Resolution model	10	1	100
Background model	7	6	0
COT alignment correction	4	8	0
Trigger efficiency	18	9	100
Fit range	2	1	100
$\Delta p/p$ step size	2	2	0
World-average mass value	4	27	0
Total systematic	29	34	16 ppm
Statistical NBC (BC)	2	13(10)	0
Total	29	36	16 ppm

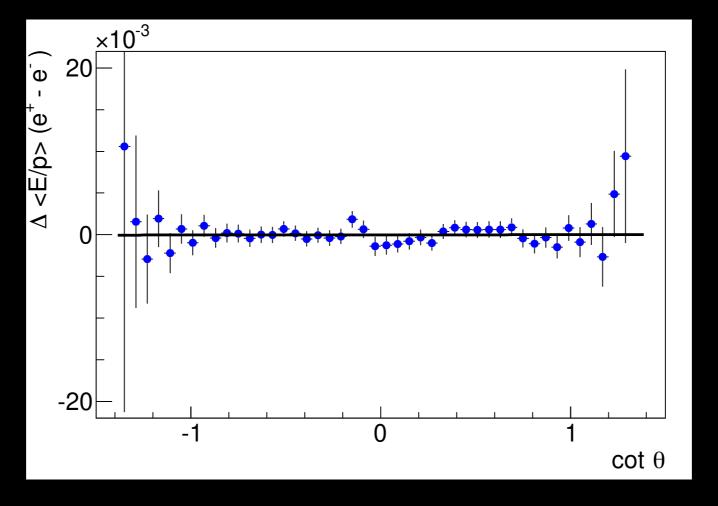
Track momentum calibration

Residual tracker misalignments studied using difference in E/p between electrons and positrons

Correction as a function of polar angle applied to measured tracks from W and Z decays

Linear dependence on cot theta would cause a bias in the mw mass fit

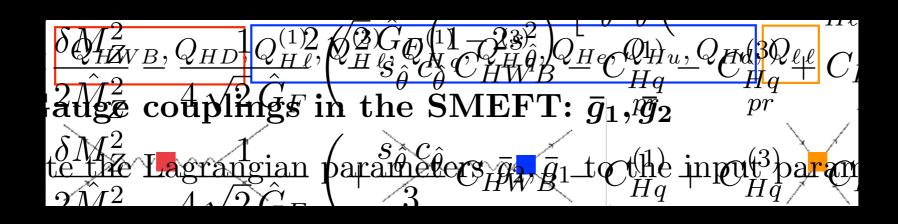
No linear correction required, statistical precision from E/p constrains the bias to <0.8 MeV



Measurement updates

Method or technique	impact
Detailed treatment of parton distribution functions	+3.5 MeV
Resolved beam-constraining bias in CDF reconstruction	+10 MeV
Improved COT alignment and drift model [65]	uniformity
Improved modeling of calorimeter tower resolution	uniformity
Temporal uniformity calibration of CEM towers	uniformity
Lepton removal procedure corrected for luminosity	uniformity
Higher-order calculation of QED radiation in J/ψ and Υ decays	accuracy
Modeling kurtosis of hadronic recoil energy resolution	accuracy
Improved modeling of hadronic recoil angular resolution	accuracy
Modeling dijet contribution to recoil resolution	accuracy
Explicit luminosity matching of pileup	accuracy
Modeling kurtosis of pileup resolution	accuracy
Theory model of p_T^W/p_T^Z spectrum ratio	accuracy
Constraint from p_T^W data spectrum	robustness
Cross-check of p_T^Z tuning	robustness

Electroweak observables at dimension 6



Parameter	Input Value
\hat{m}_Z	91.1875 ± 0.0021
\hat{G}_F	$1.1663787(6) \times 10^{-5}$
\hat{lpha}_{ew}	1/137.035999074(94)

$$\frac{\delta m_W^2}{\hat{m}_W^2} = \hat{\Delta} \left[4 C_{HWB} + \frac{c_{\hat{\theta}}}{s_{\hat{\theta}}} C_{HD} + 4 \frac{s_{\hat{\theta}}}{c_{\hat{\theta}}} C_{H\ell}^{(3)} - 2 \frac{s_{\hat{\theta}}}{c_{\hat{\theta}}} C_{\ell \ell} \right]$$

Experimental Value	Ref.	SM Theoretical Value	Ref.
91.1875 ± 0.0021	[19]	_	_
80.385 ± 0.015	[49]	80.365 ± 0.004	[50]
2.4952 ± 0.0023	[19]	2.4942 ± 0.0005	[48]
20.767 ± 0.025	[19]	20.751 ± 0.005	[48]
0.1721 ± 0.0030	[19]	0.17223 ± 0.00005	[48]
0.21629 ± 0.00066	[19]	0.21580 ± 0.00015	[48]
41.540 ± 0.037	[19]	41.488 ± 0.006	[48]
0.0171 ± 0.0010	[19]	0.01616 ± 0.00008	[32]
0.0707 ± 0.0035	[19]	0.0735 ± 0.0002	[32]
0.0992 ± 0.0016	[19]	0.1029 ± 0.0003	[32]
	91.1875 ± 0.0021 80.385 ± 0.015 2.4952 ± 0.0023 20.767 ± 0.025 0.1721 ± 0.0030 0.21629 ± 0.00066 41.540 ± 0.037 0.0171 ± 0.0010 0.0707 ± 0.0035	$\begin{array}{cccccccccccccccccccccccccccccccccccc$	$\begin{array}{c ccccccccccccccccccccccccccccccccccc$

