# Observation of a Significant Excess of Electron-Like Events in the MiniBooNE Short-Baseline Neutrino Experiment

arXiv:1805.12028

### outline

- 1. MiniBooNE neutrino experiment
- 2. Booster Neutrino Beamline (BNB)
- 3. MiniBooNE detector
- 4. Oscillation candidate search
- 5. Discussion

Teppei Katori for the MiniBooNE collaboration
Queen Mary University of London
HEP seminar, Univ. Warwick, UK, Nov. 1, 2018

- 1. MiniBooNE
- 2. Beam
- 3. Detector
- 4. Oscillation
- Discussion

# 1. MiniBooNE neutrino experiment

- 2. Booster Neutrino Beamline (BNB)
- 3. MiniBooNE detector
- 4. Oscillation candidate search
- 5. Discussion





Home

Talk To A Scientist

Comment Rules

About

Thursday, May 31, 2018

#### New results confirm old anomaly in neutrino data

The collaboration of a neutrino experiment called MiniBooNe just published their new result

Observation of a Significant Excess of Electron-Like Events in the MiniBooNE Short-Baseline Neutrino Experiment

MiniBooNE Collaboration arXiv:1805.12028 [hep-ex]

It's a rather unassuming paper, but it deserves a signal boost because for once we have an anomaly that did not vanish with further examination. Indeed, it actually increased in significance, now standing at a whopping 6.1σ.



ABSTRACTIONS BLOG

# Evidence Found for a New **Fundamental Particle**

An experiment at the Fermi National Accelerator Chicago has detected far more electron neutrino. a possible harbinger of a revolutionary new elen called the sterile neutrino, though many physicis

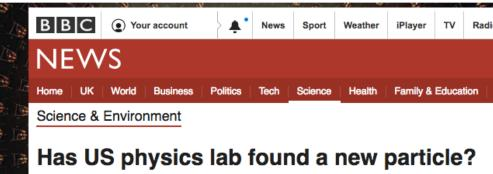
#### **GIZMODO**

VIDEO SPLOID PALEOFUTURE IO9 SCIENCE REVIEW FIELD GUIDE DESIGN

**PHYSICS** 

#### Physicists Are Excited About Fresh Evidence for a New 'Sterile' Fundamental Particle





By Paul Rincon Science editor, BBC News website

6 June 2018



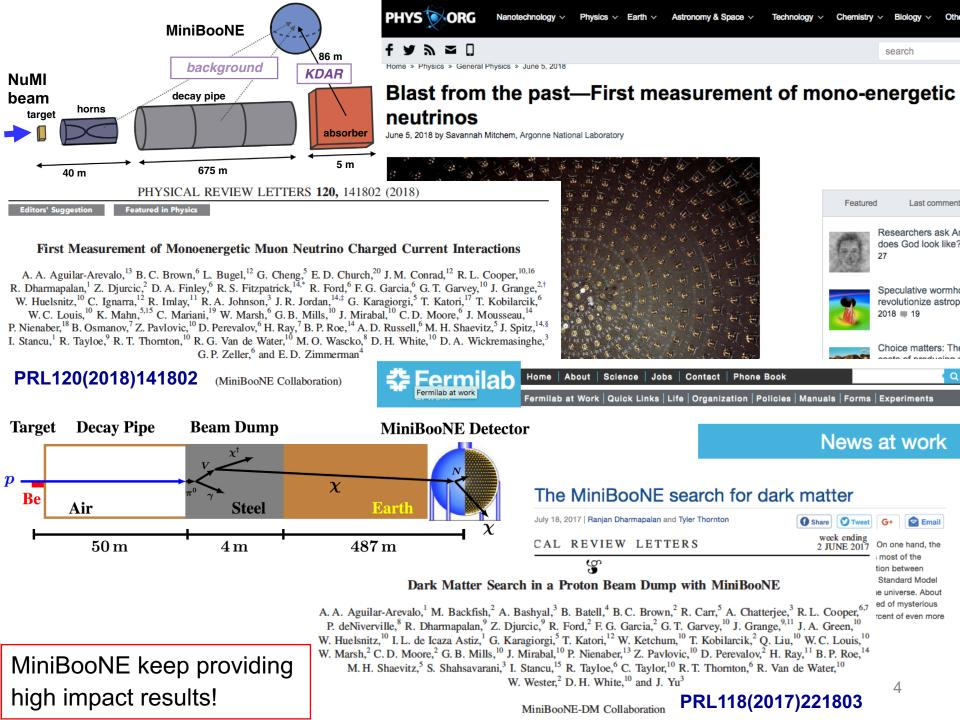








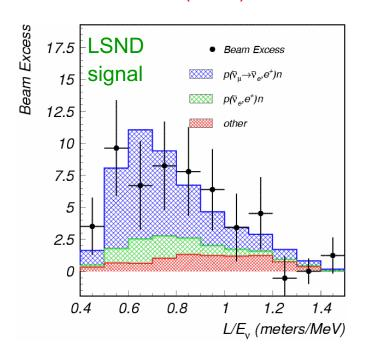




# 1. LSND experiment

LSND experiment at Los Alamos observed excess of anti-electron neutrino events in the anti-muon neutrino beam.

$$87.9 \pm 22.4 \pm 6.0 \ (3.8.\sigma)$$

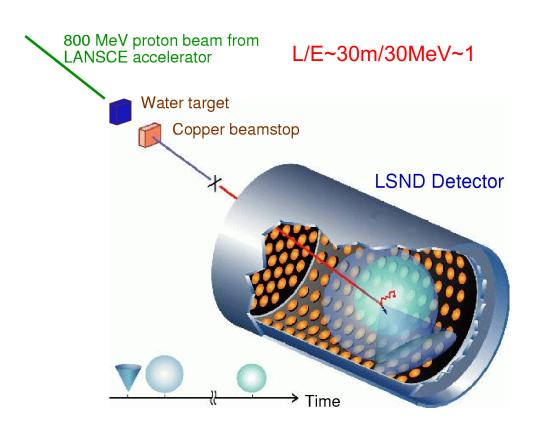


- $P(\nu_{\mu} \to \nu_{e}) = \sin^{2}2\theta \sin^{2}\left(1.27\Delta m^{2} \frac{L}{F}\right)$
- - 2. Beam Detector

1. MiniBooNE

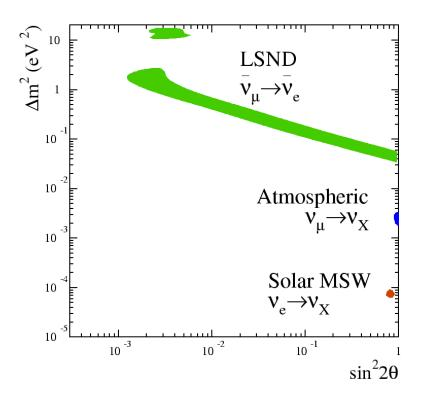
$$\overline{V}_{\mu} \xrightarrow{oscillation} \overline{V}_{e} + p \rightarrow e^{+} + n$$

$$n + p \rightarrow d + \gamma$$



- 2. Beam
  - 3. Detector
  - 4. Oscillation
  - 5. Discussion

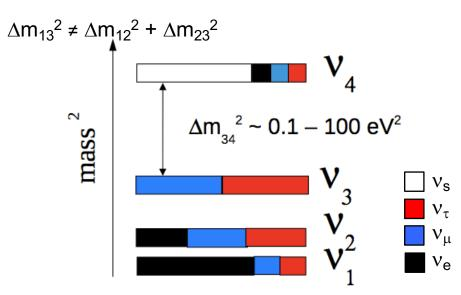
# 1. LSND experiment



#### 3 types of neutrino oscillations are found:

LSND neutrino oscillation:  $\Delta m^2 \sim 1 eV^2$ Atmospheric neutrino oscillation:  $\Delta m^2 \sim 10-3 eV^2$ Solar neutrino oscillation:  $\Delta m^2 \sim 10-5 eV^2$ 

But we cannot have so many  $\Delta m2!$ 



LSND signal indicates 4th generation neutrino, but we know there is no additional flavour from Z-boson decay, so it must be sterile neutrino MiniBooNE is designed to have same L/E $\sim$ 500m/500MeV $\sim$ 1 to test LSND  $\Delta$ m<sup>2</sup> $\sim$ 1eV<sup>2</sup>



- Beam

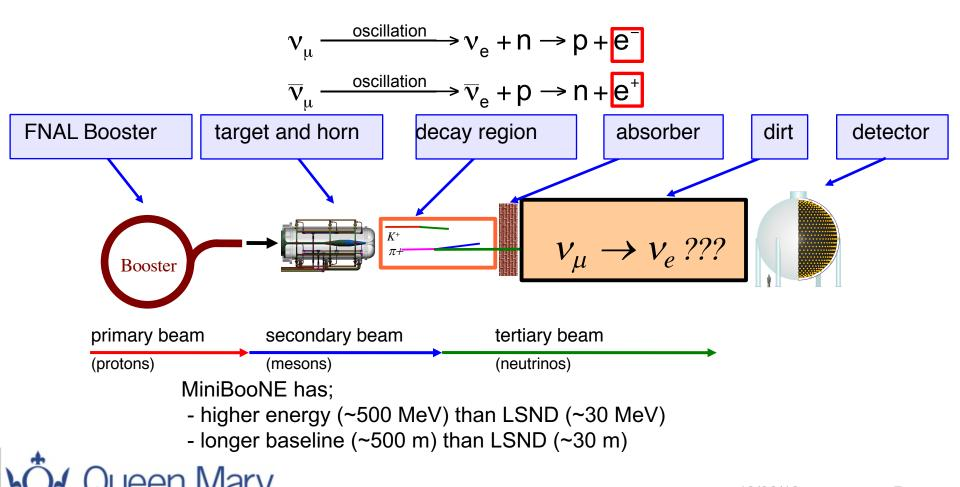
  - Detector
  - Oscillation
  - Discussion

1. MiniBooNE experiment  $P(\nu_{\mu} \rightarrow \nu_{e}) = sin^{2}2\theta sin^{2} \left(1.27\Delta m^{2} \frac{L}{F}\right)$ 

University of London

Keep L/E same with LSND, while changing systematics, energy & event signature;

MiniBooNE is looking for the single isolated electron like events, which is the signature of  $v_e$  events



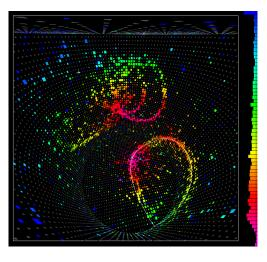
#### 2. Beam

- D ( )
- Detector
- 4. Oscillation
- Discussion

# 1. MiniBooNE is extremely influential! – Tools

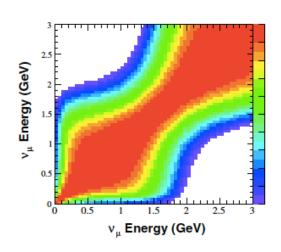
fitQun: MiniBooNE: NIMA608(2009)206

Likelihood-based Cherenkov ring fitter, the main reconstruction used by Super-Kamiokande (LSND→MiniBooNE→SuperK).



#### Flux systematic error: MiniBooNE: PRD79(2009)072002

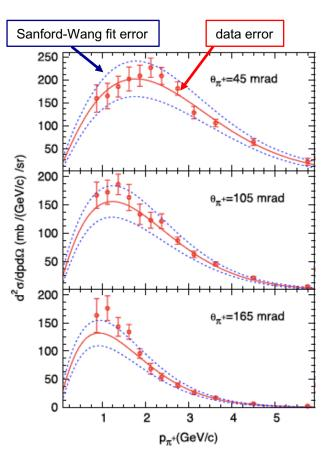
- Errors are derived directly from hadron production data (spline fit), not any flux model.
- Event weighted with multiverse simulation to make a smooth covariance matrix with taking account all correlations correctly.



#### Online remote shift:

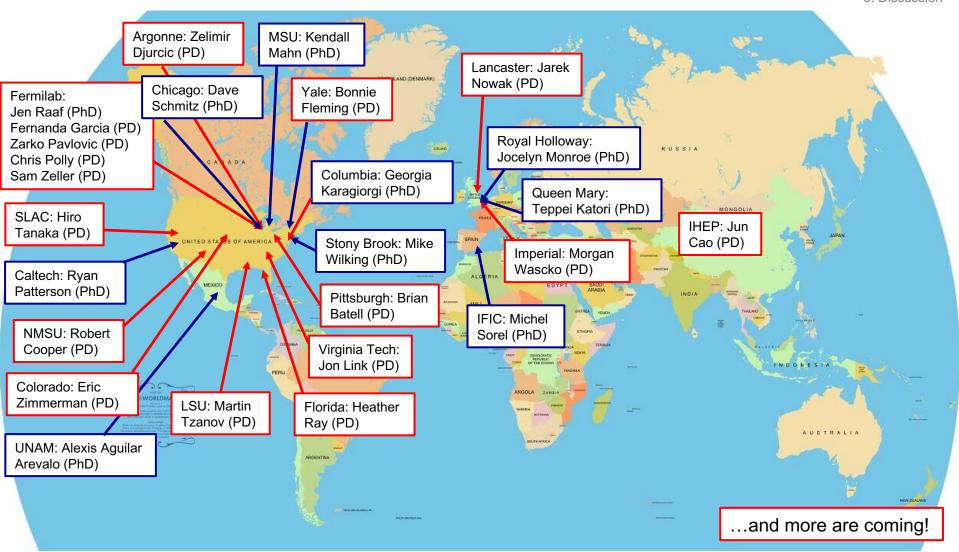
- <1 event per minute
- Even ACNET became web interface after this!
- Almost all neutrino experiments at Fermilab adapted online remote shift, including NOvA, MicroBooNE, MINERvA, etc





- 2. Beam
  - Detect
- 3. Detector
- Oscillation
   Discussion

# 1. MiniBooNE is extremely influential! – Offspring





MiniBooNE: PRD81(2010)092005 Martini et al, PRC80(2009)065501

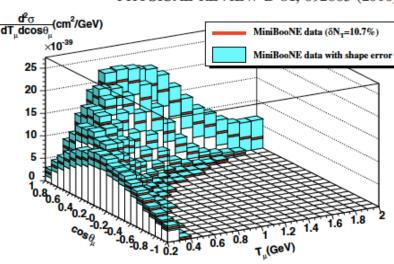
# 1. MiniBooNE is extremely influential! – Cross Sections

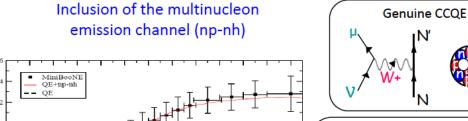
An explanation of this puzzle

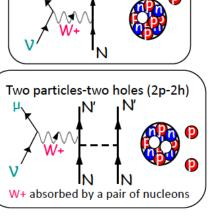
Flux-integrated differential cross section:

A new concept to measure, and report neutrino cross section data, now the standard of the community.

PHYSICAL REVIEW D 81, 092005 (2010)







1. MiniBooNE

Beam

(Slide from Marco Martini)

#### Discovery of nucleon correlation in neutrino scattering:

- Significant enhancement of cross section (10-30%)
- modify lepton kinematics and final state hadrons
- the hottest topic for T2K, MINERvA, MicroBooNE, etc

#### Particle Data Group


- Section 42, "Monte Carlo Neutrino Generators" (Hugh Gallagher, Yoshinari Hayato)
- Section 50, "Neutrino Cross-Section Measurements" (Sam Zeller)

On going effort from MiniBooE initiative!



The first textbook of neutrino interaction physics! "Foundation of Nuclear and Particle Physics"

- Cambridge University Press (2017), ISBN:0521765110
- Authors: Donnelly, Formaggio, Holstein, Milner, Surrow



- 1. MiniBooNE
- 2. Beam
- Detector
- 4. Oscillation
- Discussion

- 1. MiniBooNE neutrino experiment
- 2. Booster Neutrino Beamline (BNB)
- 3. MiniBooNE detector
- 4. Oscillation candidate search
- 5. Discussion



- 2. Beam
- 3. Detector
- 4. Oscillation 5. Discussion

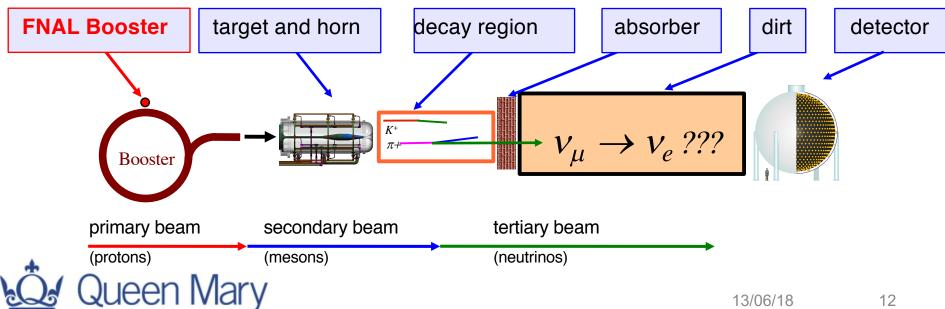
**University of London** 



#### MiniBooNE extracts beam from the 8 GeV Booster

**FNAL Booster** 





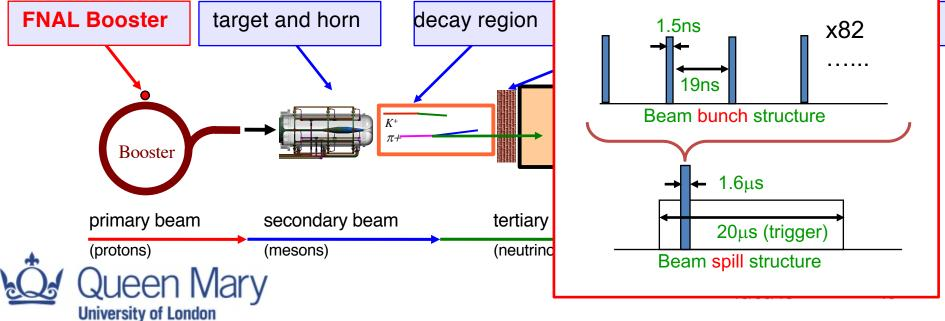
- 2. Beam
  - Detector
  - Detector
  - 4. Oscillation5. Discussion



# MiniBooNE extracts beam from the 8 GeV Booster

**FNAL Booster** 






- 2. Beam

  - 3. Detector
  - 4. Oscillation 5. Discussion

University of London

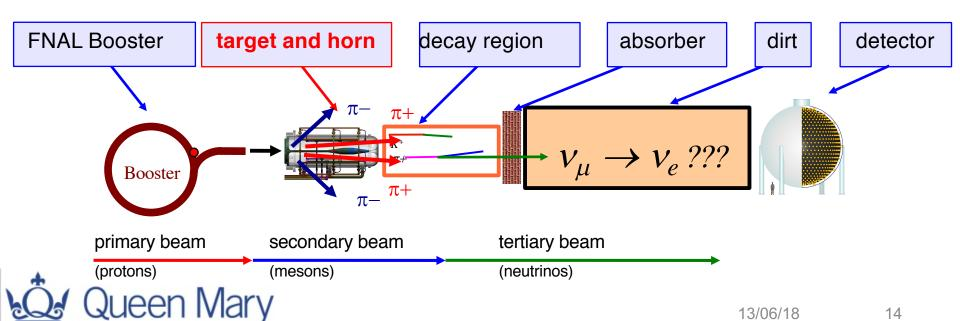
Magnetic focusing horn



8GeV protons are delivered to a 1.7  $\lambda$  Be target

within a magnetic horn (2.5 kV, 174 kA) that increases the flux by  $\times$  6


By switching the current direction, the horn can focus either positive (neutrino mode) or negative (antineutrino mode) mesons.



- 2. Beam
- 3. Detector
- Oscillation Discussion

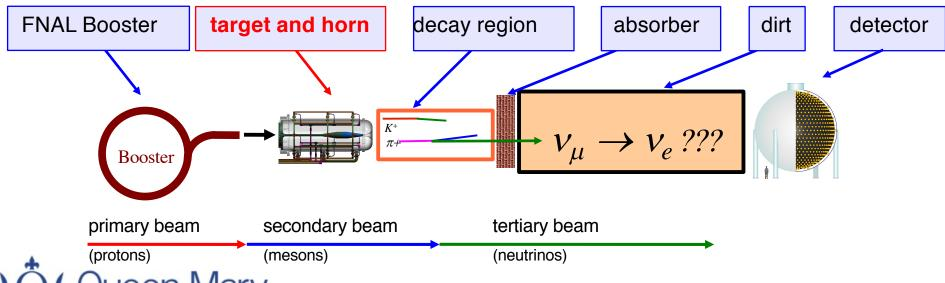
University of London

#### HARP experiment (CERN)




Modeling of meson production is based on the measurement done by HARP collaboration.

- Identical, but 5% λ Beryllium target
- 8.9 GeV/c proton beam momentum
- >80% coverage for  $\pi$ +



- MiniBooNE
  - 2. Beam
  - 3. Detector
- Oscillation
- 5. Discussion

#### HARP experiment (CERN)



FNAL Booster

target and horn

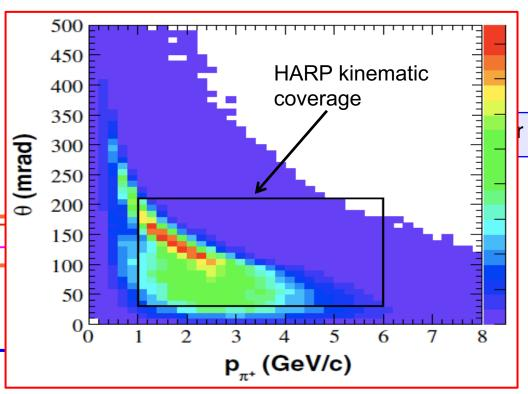
Booster

primary beam secondary beam
(protons) (mesons)

University of London

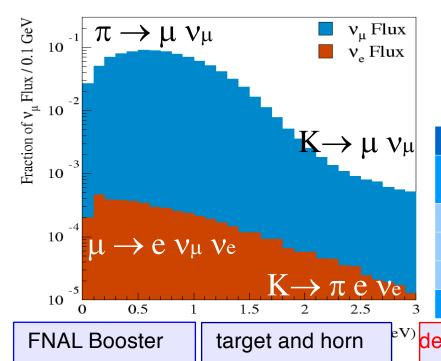
Modeling of meson production is based on the measurement done by HARP collaboration.

- Identical, but 5%  $\lambda$  Beryllium target
- 8.9 GeV/c proton beam momentum
- >80% coverage for  $\pi$ +



- MiniBooNE
- 2. Beam
  - 3. Detector
  - 4. Oscillation
  - 5. Discussion

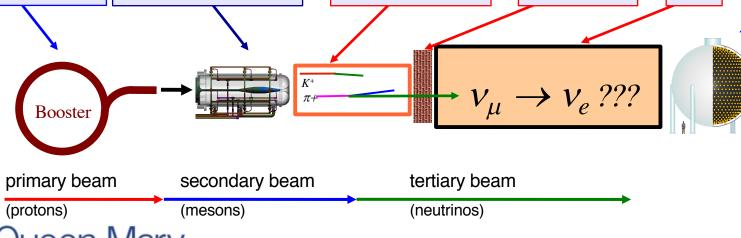
University of London



#### Neutrino flux from simulation by GEANT4

MiniBooNE is the  $\nu_e$  (anti  $\nu_e$ ) appearance oscillation experiment, so we need to know the distribution of beam origin  $\nu_e$  and anti  $\nu_e$  (intrinsic  $\nu_e$ )

l			neutrino m	antineutrino mode						
	intrinsic v <sub>e</sub> contamination			0.6%			0.6%			
	$\begin{array}{c} \text{intrinsic } \nu_e \text{ from } \mu \text{ decay} \\ \text{intrinsic } \nu_e \text{ from K decay} \\ \text{others} \\ \\ \text{wrong sign fraction} \end{array}$		49%	55%						
			47%	41% 4% 16%						
			4%							
3			6%							
decay region ab		sorber		dirt		detec	tor			



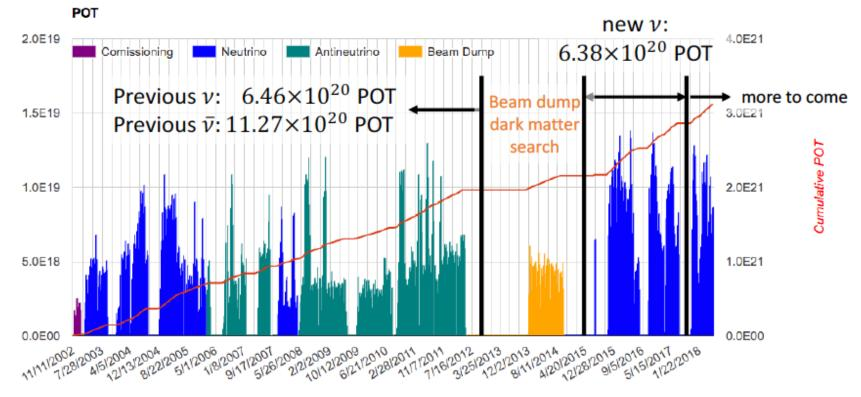
P07

Discussion

#### Detector Oscillation

# 3. Data taking

- 15+ years of running in neutrino, antineutrino, and beam dump mode. More than  $30\times10^{20}$  POT to date.
- Result of a combined  $12.84\times10^{20}$  POT in  $\nu$  mode +  $11.27\times10^{20}$  POT in  $\bar{\nu}$  mode is presented in this talk



- 1. MiniBooNE
- 2. Beam
- 3. Detector
- Oscillation
   Discussion

- 1. MiniBooNE neutrino experiment
- 2. Booster Neutrino Beamline (BNB)
- 3. MiniBooNE detector
- 4. Oscillation candidate search
- 5. Discussion





#### The MiniBooNE Detector

- 541 meters downstream of target
- 12 meter diameter sphere (10 meter "fiducial" volume)
- Filled with 800 t of pure mineral oil (CH<sub>2</sub>) (Fiducial volume: 450 t)
- 1280 inner phototubes,
- 240 veto phototubes



#### 4. Oscillation

#### 5. Discussion


### 3. Events in the Detector



#### The MiniBooNE Detector

- 541 meters downstream of target
- 12 meter diameter sphere (10 meter "fiducial" volume)
- Filled with 800 t of pure mineral oil (CH<sub>2</sub>) (Fiducial volume: 450 t)
- 1280 inner phototubes,
- 240 veto phototubes





**University of London** 

#### The MiniBooNE Detector

- 541 meters downstream of target
- 12 meter diameter sphere(10 meter "fiducial" volume)
- Filled with 800 t of pure mineral oil (CH<sub>2</sub>)
   (Fiducial volume: 450 t)
- 1280 inner phototubes,
- 240 veto phototubes

- 2. Beam
- 3. Detector
- 4. Oscillation
- 5. Discussion

Times of hit-clusters (subevents)

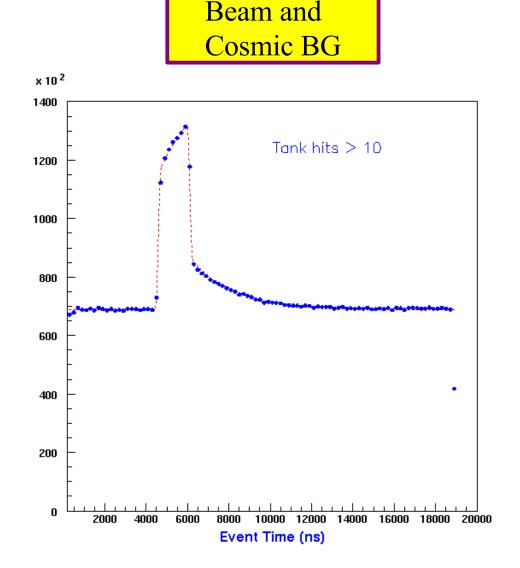
Beam spill (1.6µs) is clearly evident simple cuts eliminate cosmic backgrounds

Neutrino Candidate Cuts
<6 veto PMT hits</p>
Gets rid of muons

>200 tank PMT hits

Gets rid of Michels

Only neutrinos are left!





- 2. Beam
- 3. Detector
- 4. Oscillation
- 5. Discussion

Times of hit-clusters (subevents)

Beam spill (1.6µs) is clearly evident simple cuts eliminate cosmic backgrounds

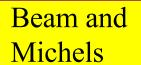
Neutrino Candidate Cuts
<6 veto PMT hits

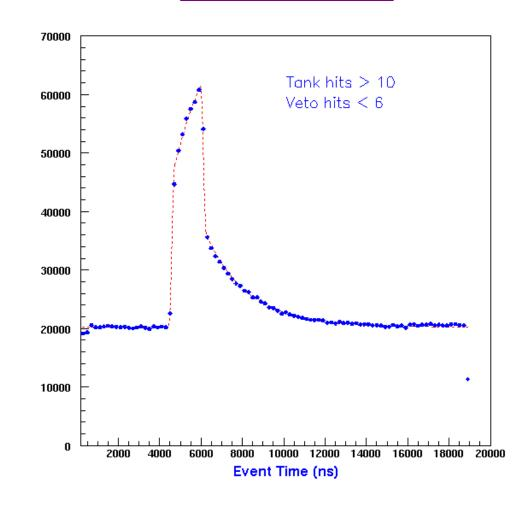
Gets rid of muons

>200 tank PMT hits

Gets rid of Michels

Only neutrinos are left!







- 2. Beam
  - 3. Detector
- J. Detector
- Oscillation
   Discussion

Times of hit-clusters (subevents)

Beam spill (1.6µs) is clearly evident simple cuts eliminate cosmic backgrounds

Neutrino Candidate Cuts
<6 veto PMT hits

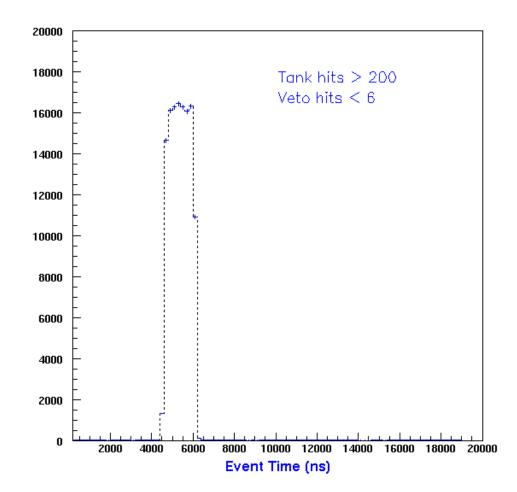
Gets rid of muons

>200 tank PMT hits

Gets rid of Michels

Only neutrinos are left!







#### Muons

- Long strait tracks
  - → Sharp clear rings

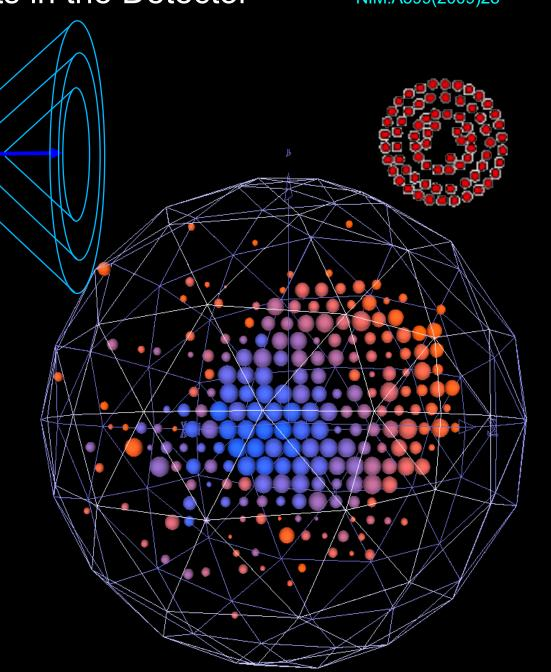
#### **Electrons**

- Multiple scattering
- Radiative processes
  - → Scattered fuzzy rings

### **Neutral pions**

- Decays to 2 photons
  - → Double fuzzy rings

- No Cherenkov radiation
  - → Isotropic scintillation hits



#### Muons

- Long strait tracks

→ Sharp clear rings

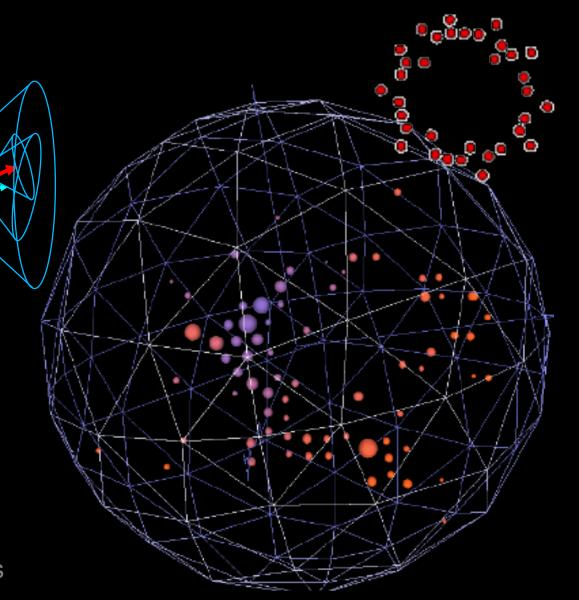
### **Electrons**

- Multiple scattering
- Radiative processes
  - → Scattered fuzzy rings

### **Neutral pions**

- Decays to 2 photons
  - → Double fuzzy rings

- No Cherenkov radiation
  - → Isotropic scintillation hits



#### Muons



→ Sharp clear rings

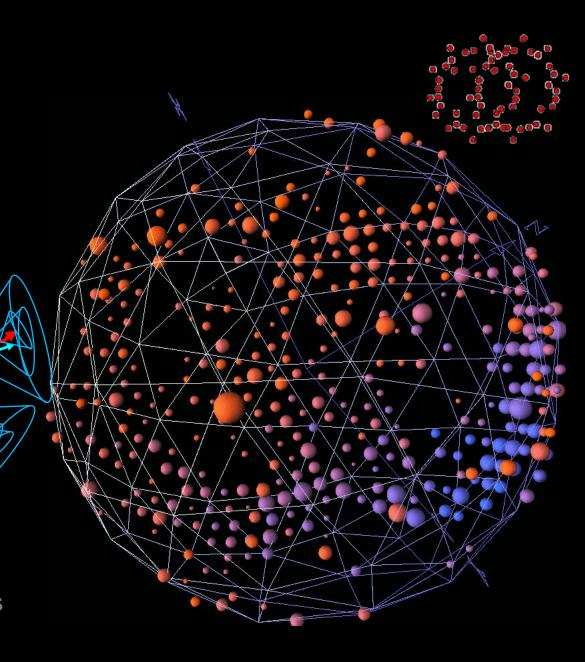
#### **Electrons**

- Multiple scattering
- Radiative processes
  - → Scattered fuzzy rings

### **Neutral pions**

- Decays to 2 photons
  - → Double fuzzy rings

- No Cherenkov radiation
  - → Isotropic scintillation hits



#### Muons

- Long strait tracks
  - → Sharp clear rings

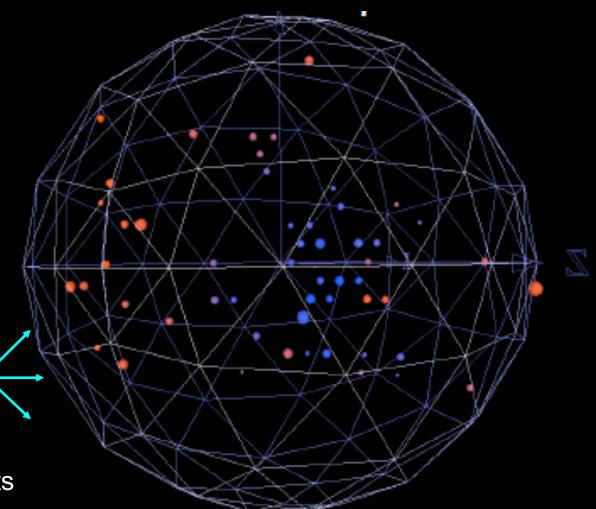
#### **Electrons**

- Multiple scattering
- Radiative processes
  - → Scattered fuzzy rings

### **Neutral pions**

- Decays to 2 photons
  - → Double fuzzy rings

- No Cherenkov radiation
  - → Isotropic scintillation hits



- MiniBooNE
- 2. Beam
  - 3. Detector
- Oscillation
  - 5. Discussion

# 3. QE kinematics based energy reconstruction

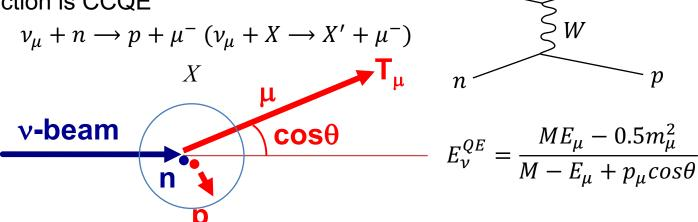
### Event reconstruction from Cherenkov ring profile for PID

- scattering angle  $\theta$  and kinetic energy of charged lepton T are estimated

### Charged Current Quasi-Elastic (CCQE) interaction

The simplest and the most abundant interaction around ~1 GeV. Neutrino energy is reconstructed from the observed lepton kinematics "QE assumption"

- 1. assuming neutron at rest
- 2. assuming interaction is CCQE



CCQE is the most important channel of neutrino oscillation physics for MiniBooNE, T2K, microBoonE, SBND, etc (also important for NOvA, Hyper-Kamiokande, DUNE, etc)

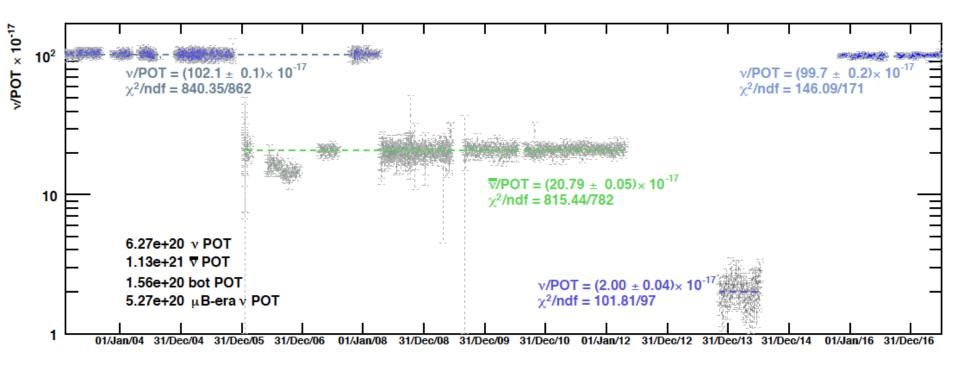


- 2. Beam
- 3. Detector
- 4. Oscillation 5. Discussion

### 3. Detector stability

Event rate look consistent from expectations

- Antineutrino mode (factor 5 lower event rate)
  - factor ~2 lower flux
  - factor ~2-3 lower cross section
- Dark matter mode (factor 50 lower event rate) MiniBooNE, PRL118(2017)221803
  - factor ~40 lower flux

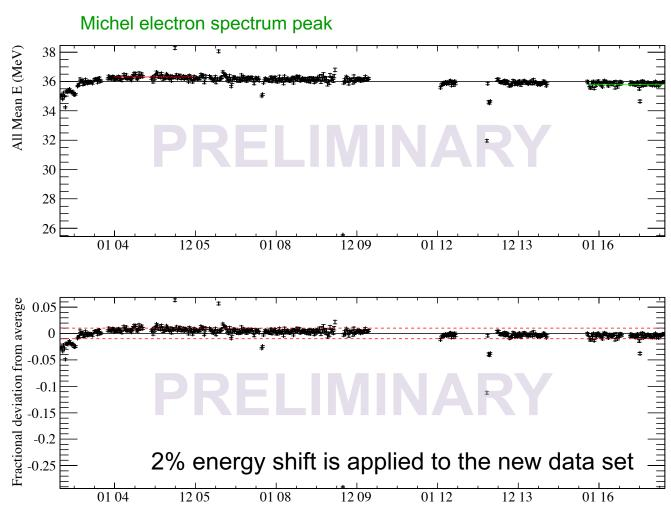




- 2. Beam
- 3. Detector
- 4. Oscillation
- 5. Discussion

# 3. Detector stability

Old and new data agree within 2% over 8 years separation.



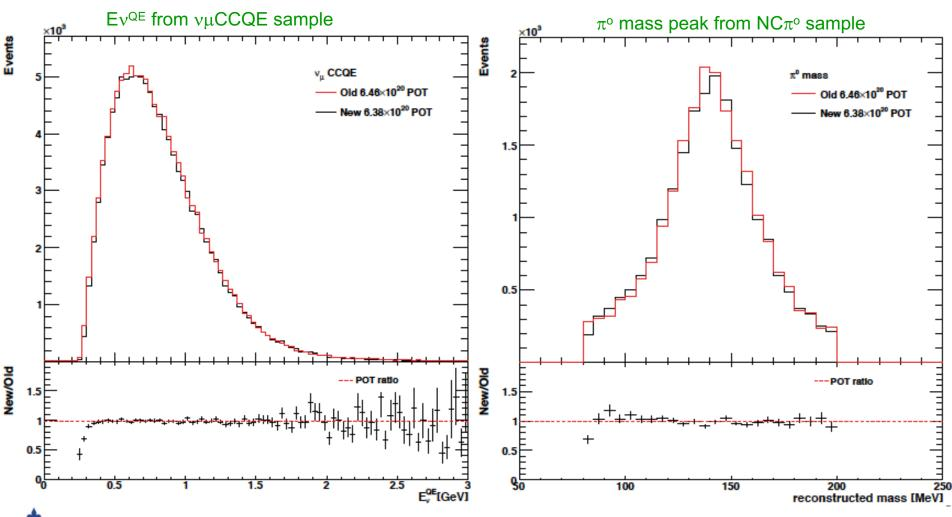


- 2. Beam

  - 3. Detector
  - 4. Oscillation
  - 5. Discussion

# 3. Detector stability

Old and new data agree within 2% over 8 years separation.



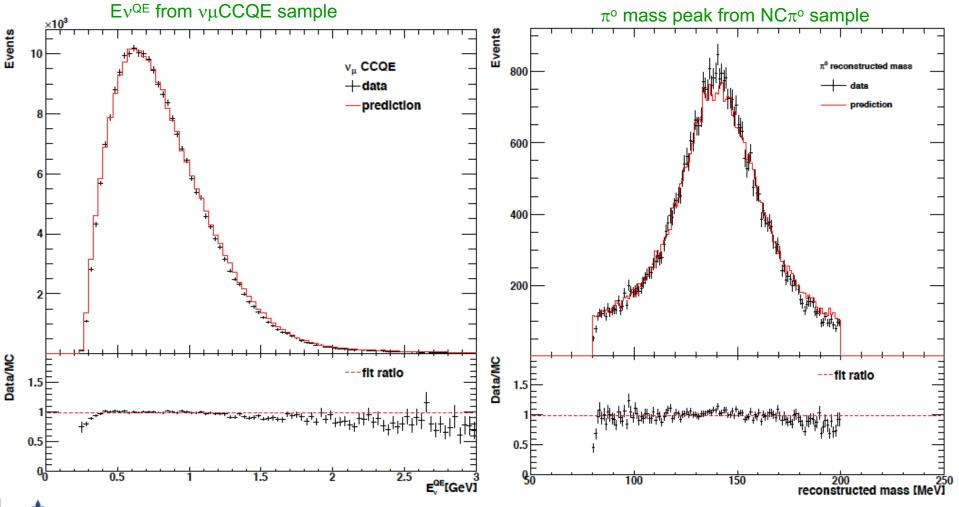


- 2. Beam
  - Detect
- 3. Detector
- 4. Oscillation5. Discussion

# 3. Data-Simulation comparison

Old and new data agree within 2% over 8 years separation.

- Excellent agreements with MC.





- 1. MiniBooNE
- 2. Beam
- 3. Detector
- 4. Oscillation
- 5. Discussion

- 1. MiniBooNE neutrino experiment
- 2. Booster Neutrino Beamline (BNB)
- 3. MiniBooNE detector
- 4. Oscillation candidate search
- 5. Discussion

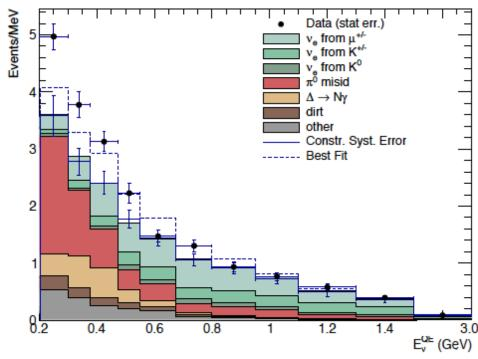


# 4. Internal background constraints

All backgrounds are internally constrained

- $\rightarrow$  intrinsic (beam  $v_e$ ) = flat
- → misID (gamma) = accumulate at low E

Process Neutrino Mode Antineutrino Mode  $12.9 \pm 4.3$  $-\nu_{\mu} \& \bar{\nu}_{\mu} \text{ CCQE}$  $73.7 \pm 19.3$  $NC \pi^0$  $501.5 \pm 65.4$  $112.3 \pm 11.5$ NC  $\Delta \to N\gamma$  $34.7 \pm 5.4$  $172.5 \pm 24.1$ External Events  $15.3 \pm 2.8$  $75.2 \pm 10.9$ Other  $\nu_{\mu} \& \bar{\nu}_{\mu}$  $89.6 \pm 22.9$  $22.3 \pm 3.5$  $\nu_e \& \bar{\nu}_e$  from  $\mu^{\pm}$  Decay  $425.3 \pm 100.2$  $91.4 \pm 27.6$  $\nu_e \& \bar{\nu}_e \text{ from } K^{\pm} \text{ Decay}$  $192.2 \pm 41.9$  $51.2 \pm 11.0$  $\nu_e \& \bar{\nu}_e$  from  $K_L^0$  Decay  $54.5 \pm 20.5$  $51.4 \pm 18.0$ Other  $\nu_e \& \bar{\nu}_e$  $6.0 \pm 3.2$  $6.7 \pm 6.0$ Unconstrained Bkgd. 1590.5 398.2Constrained Bkgd.  $1577.8 \pm 85.2$  $398.7 \pm 28.6$ Total Data 1959 478 Excess  $381.2 \pm 85.2$  $79.3 \pm 28.6$ 



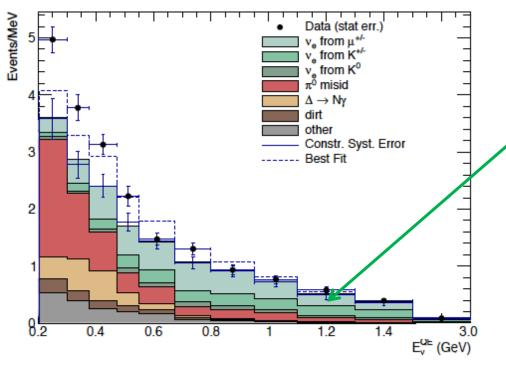
intrinsic •

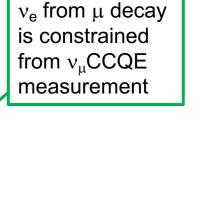


### 4. $v_e$ from $\mu$ -decay constraint

- $\rightarrow$  intrinsic (beam  $v_e$ ) = flat
- → misID (gamma) = accumulate at low E

Process	Neutrino Mode	${\bf Antineutrino~Mode}$
$\nu_{\mu} \& \bar{\nu}_{\mu} \text{ CCQE}$	$73.7 \pm 19.3$	$12.9 \pm 4.3$
$NC \pi^0$	$501.5 \pm 65.4$	$112.3 \pm 11.5$
$NC \Delta \to N\gamma$	$172.5 \pm 24.1$	$34.7 \pm 5.4$
External Events	$75.2 \pm 10.9$	$15.3 \pm 2.8$
Other $\nu_{\mu} \& \bar{\nu}_{\mu}$	$89.6 \pm 22.9$	$22.3 \pm 3.5$
$\nu_e \& \bar{\nu}_e \text{ from } \mu^{\pm} \text{ Decay}$	$425.3 \pm 100.2$	$91.4 \pm 27.6$
$\nu_e \& \bar{\nu}_e$ from $K^{\pm}$ Decay	$192.2 \pm 41.9$	$51.2 \pm 11.0$
$\nu_e \& \bar{\nu}_e$ from $K_L^0$ Decay	$54.5 \pm 20.5$	$51.4 \pm 18.0$
Other $\nu_e \& \bar{\nu}_e$	$6.0\pm3.2$	$6.7 \pm 6.0$
Unconstrained Bkgd.	1590.5	398.2
Constrained Bkgd.	$1577.8 \pm 85.2$	$398.7 \pm 28.6$
Total Data	1959	478
Excess	$381.2 \pm 85.2$	$79.3 \pm 28.6$





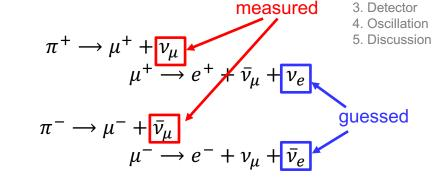


- Beam
- Detector

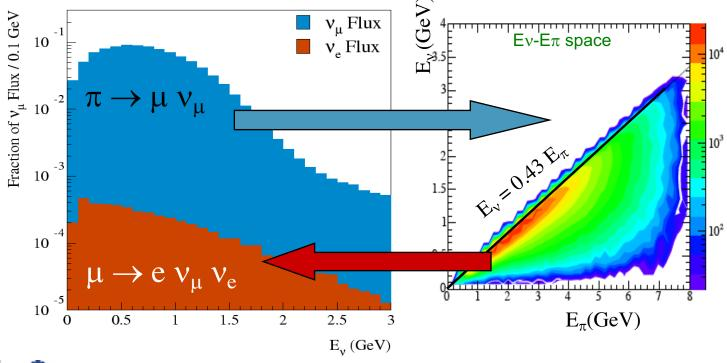
## 4. $v_e$ from $\mu$ -decay constraint

All backgrounds are internally constrained

- $\rightarrow$  intrinsic (beam  $v_e$ ) = flat
- → misID (gamma) = accumulate at low E



They are large background, but we have a good control of  $\nu_{\rho} \& \bar{\nu}_{\rho}$ background by joint  $v_e \& v_\mu (\bar{v}_e \& \bar{v}_\mu)$  fit for oscillation search.

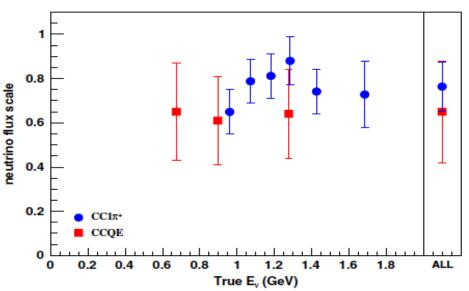


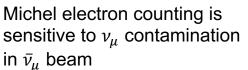


- 2. Beam
  - Deam
  - Detector
  - 4. Oscillation
  - 5. Discussion

### 4. Anti-neutrino mode flux tuning

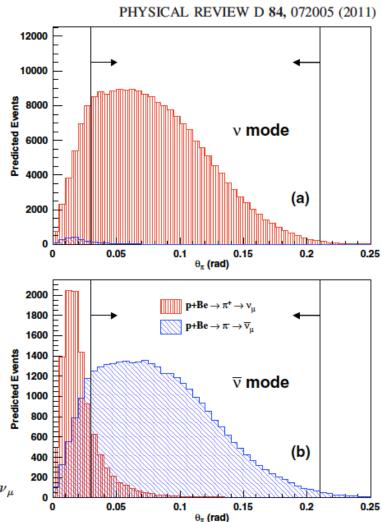
 $\bar{\nu}_e \& \bar{\nu}_\mu$  flux are harder to predict due to larger wrong sign  $(\nu_e \& \nu_\mu)$  background, and measured lepton kinematics and  $\pi^+$  production are used to tune flux  $\rightarrow$  they consistently suggest we overestimate antineutrino flux around 20%





1: 
$$\nu_{\mu} + p(n) \rightarrow \mu^{-} + p(n) + \pi^{+} \hookrightarrow \mu^{+} + \nu_{\mu}$$
  
2:  $\hookrightarrow e^{-} + \bar{\nu}_{e} + \nu_{\mu}$ 

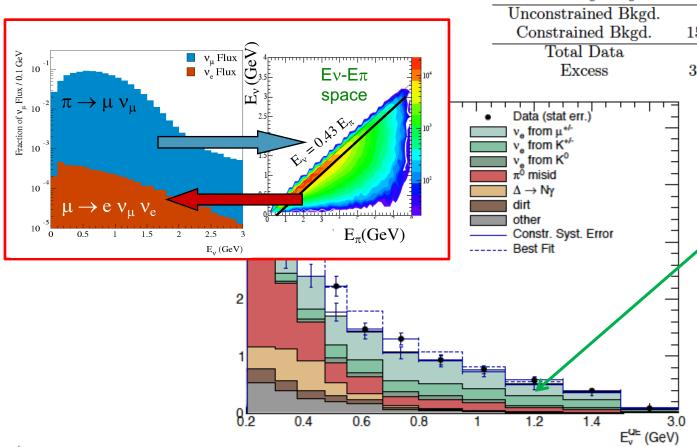




### 4. $v_e$ from $\mu$ -decay constraint

All backgrounds are internally constrained

- $\rightarrow$  intrinsic (beam  $v_e$ ) = flat
- → misID (gamma) = accumulate at low E



Process	${\bf Neutrino~Mode}$	${\bf Antineutrino~Mode}$
$\nu_{\mu} \& \bar{\nu}_{\mu} \text{ CCQE}$	$73.7 \pm 19.3$	$12.9 \pm 4.3$
$ m NC~\pi^{0}$	$501.5 \pm 65.4$	$112.3 \pm 11.5$
NC $\Delta \to N\gamma$	$172.5 \pm 24.1$	$34.7 \pm 5.4$
External Events	$75.2 \pm 10.9$	$15.3 \pm 2.8$
Other $\nu_{\mu} \& \bar{\nu}_{\mu}$	$89.6 \pm 22.9$	$22.3 \pm 3.5$
$\nu_e \& \bar{\nu}_e$ from $\mu^{\pm}$ Decay	$425.3 \pm 100.2$	$91.4 \pm 27.6$
$\nu_e \& \bar{\nu}_e$ from $K^{\pm}$ Decay	$192.2 \pm 41.9$	$51.2 \pm 11.0$
$\nu_e \& \bar{\nu}_e \text{ from } K_L^0 \text{ Decay}$	$54.5 \pm 20.5$	$51.4 \pm 18.0$
Other $\nu_e \& \bar{\nu}_e$	$6.0\pm3.2$	$6.7 \pm 6.0$
Unconstrained Bkgd.	1590.5	398.2
Constrained Bkgd.	$1577.8\pm85.2$	$398.7 \pm 28.6$
Total Data	1959	478
Excess	$381.2 \pm 85.2$	$79.3 \pm 28.6$

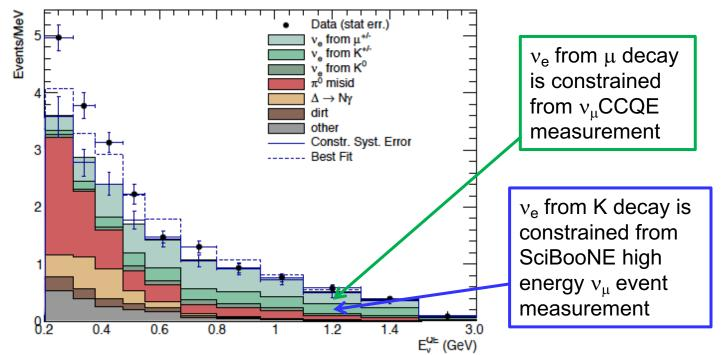
 $\nu_{e}$  from  $\mu$  decay is constrained from  $\nu_{\mu}$ CCQE measurement



### 4. $v_e$ from K+-decay constraint

- $\rightarrow$  intrinsic (beam  $v_e$ ) = flat
- → misID (gamma) = accumulate at low E

Process	Neutrino Mode	Antineutrino Mode
$\nu_{\mu} \& \bar{\nu}_{\mu} \text{ CCQE}$	$73.7 \pm 19.3$	$12.9 \pm 4.3$
${ m NC} \; \pi^0$	$501.5 \pm 65.4$	$112.3 \pm 11.5$
$NC \Delta \to N\gamma$	$172.5 \pm 24.1$	$34.7 \pm 5.4$
External Events	$75.2 \pm 10.9$	$15.3 \pm 2.8$
Other $\nu_{\mu} \& \bar{\nu}_{\mu}$	$89.6 \pm 22.9$	$22.3 \pm 3.5$
$\nu_e \& \bar{\nu}_e \text{ from } \mu^{\pm} \text{ Decay}$	$425.3 \pm 100.2$	$91.4 \pm 27.6$
$\nu_e \& \bar{\nu}_e$ from $K^{\pm}$ Decay	$192.2 \pm 41.9$	$51.2 \pm 11.0$
$\nu_e \& \bar{\nu}_e$ from $K_L^0$ Decay	$54.5 \pm 20.5$	$51.4 \pm 18.0$
Other $\nu_e \& \bar{\nu}_e$	$6.0 \pm 3.2$	$6.7 \pm 6.0$
Unconstrained Bkgd.	1590.5	398.2
Constrained Bkgd.	$1577.8 \pm 85.2$	$398.7 \pm 28.6$
Total Data	1959	478
Excess	$381.2 \pm 85.2$	$79.3 \pm 28.6$



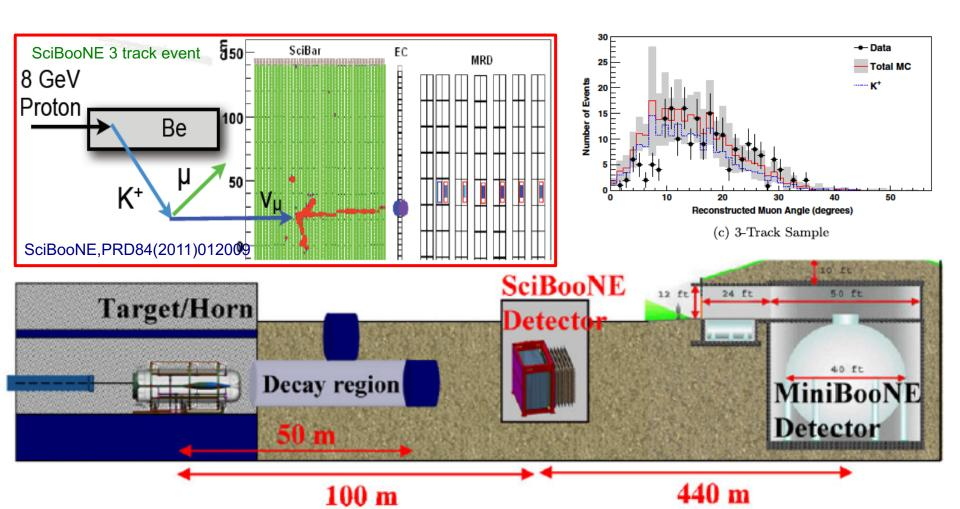


- 2. Beam
  - Doam
  - Detector
  - Oscillation
     Discussion

4.  $v_e$  from K<sup>+</sup>-decay constraint

SciBooNE is a scintillator tracker located on BNB (detector hall is used by ANNIE now)

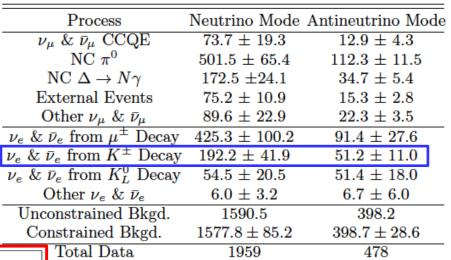
- neutrinos from kaon decay tend to be higher, and tend to make 3 tracks
- from 3 track analysis, kaon decay neutrinos are constrained (0.85±0.11, prior is 40% error)

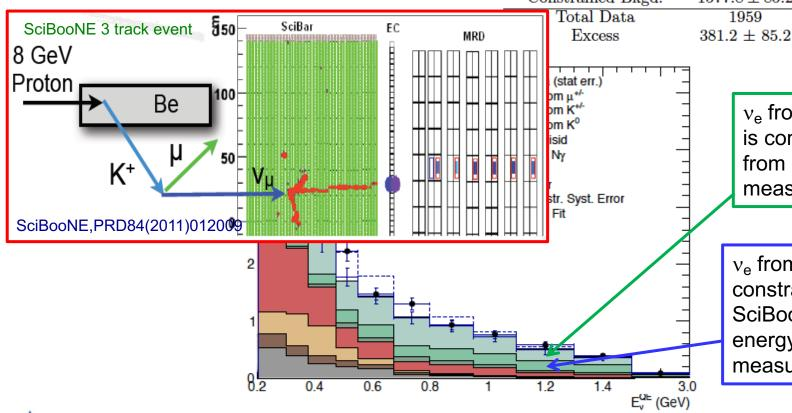


## 4. $v_e$ from K<sup>+</sup>-decay constraint

All backgrounds are internally constrained

- $\rightarrow$  intrinsic (beam  $v_e$ ) = flat
- → misID (gamma) = accumulate at low E





 $v_e$  from  $\mu$  decay is constrained from  $v_\mu CCQE$  measurement

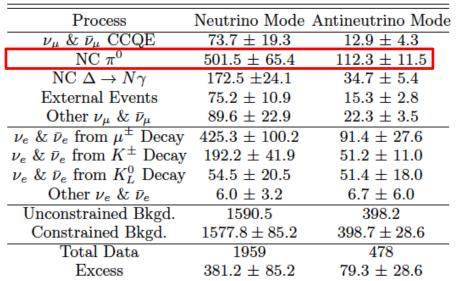
 $v_{e}$  from K decay is constrained from SciBooNE high energy  $v_{\mu}$  event measurement

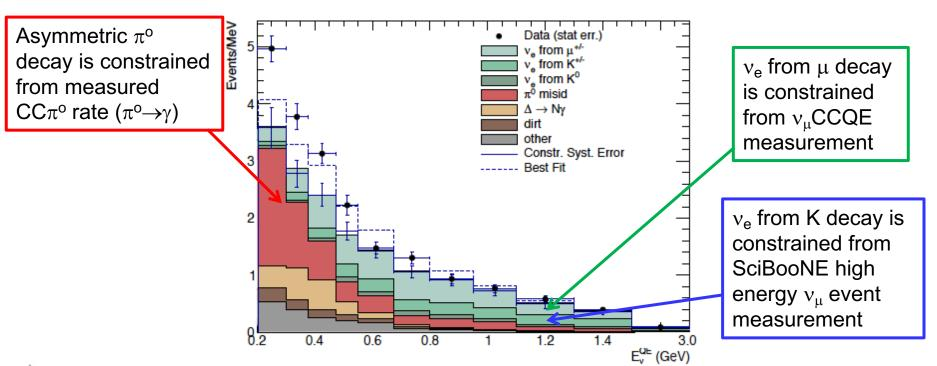


 $79.3 \pm 28.6$ 

### 4. $v_e$ from K<sup>+</sup>-decay constraint

- $\rightarrow$  intrinsic (beam  $v_e$ ) = flat
- → misID (gamma) = accumulate at low E







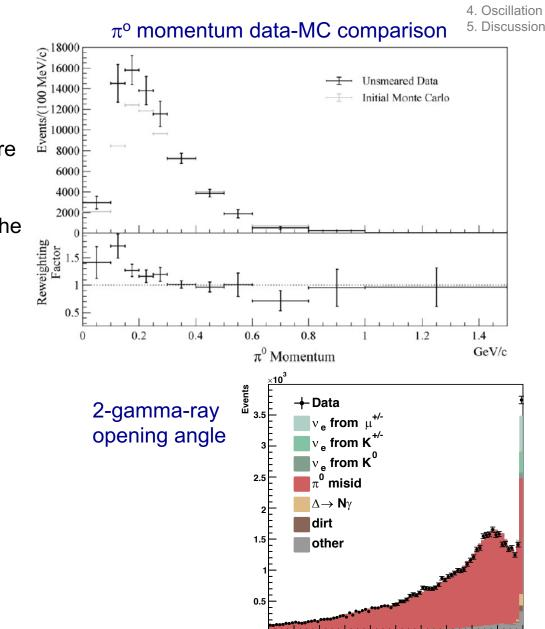
### 4. $\gamma$ from $\pi^{\circ}$ constraint

 $\pi^{o} \rightarrow \gamma \gamma$ 

- not background, we can measure  $\pi^{o} \rightarrow \gamma$
- misID background, we cannot measure

The biggest systematics is production rate of  $\pi^{o}$ , because once you find that, the chance to make a single gamma ray is predictable.

We measure  $\pi^{\circ}$  production rate, and correct simulation with function of  $\pi^{\circ}$ momentum





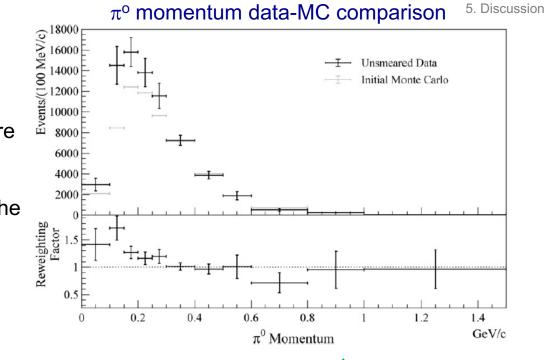
- 2. Beam
  - Dotacte
- Detector
- 4. Oscillation

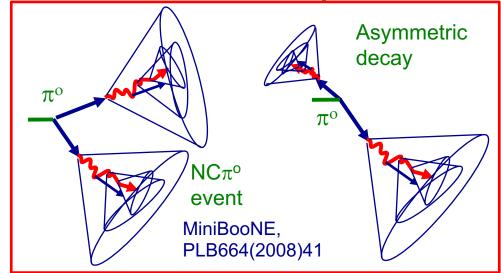
### 4. $\gamma$ from $\pi^{\circ}$ constraint

- $\pi^{o} \rightarrow \gamma \gamma$
- not background, we can measure  $\pi^{o} \rightarrow \gamma$
- misID background, we cannot measure

The biggest systematics is production rate of  $\pi^{o}$ , because once you find that, the chance to make a single gamma ray is predictable.

We measure  $\pi^{\rm o}$  production rate, and correct simulation with function of  $\pi^{\rm o}$  momentum

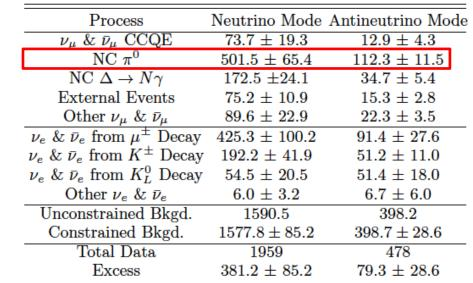


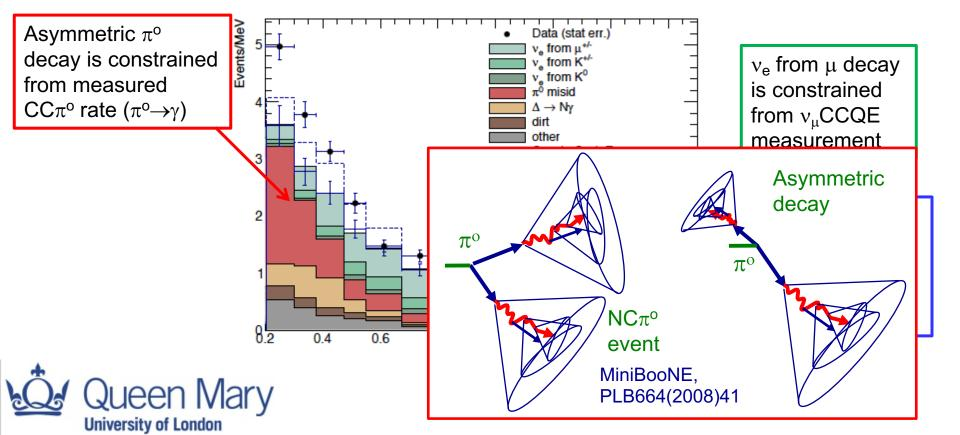




### 4. $\gamma$ from $\pi$ ° constraint

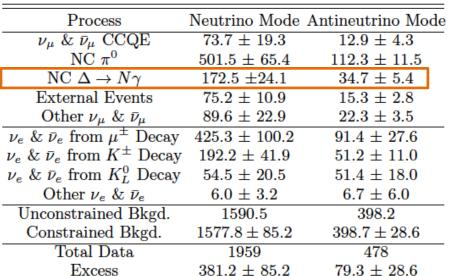
- $\rightarrow$  intrinsic (beam  $v_e$ ) = flat
- → misID (gamma) = accumulate at low E

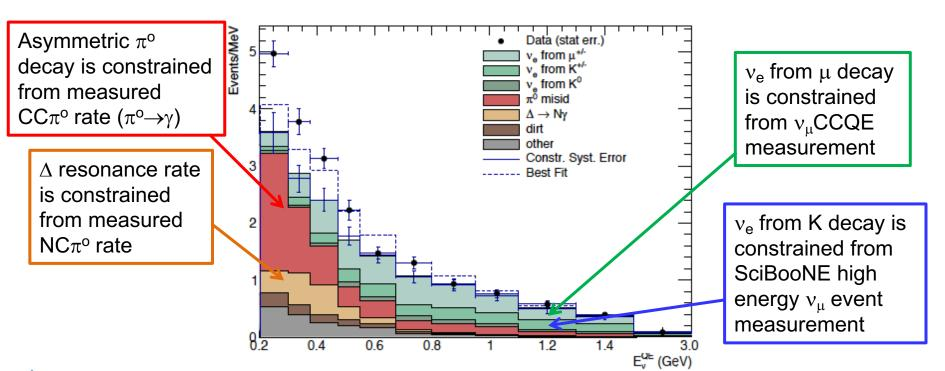




### 4. NCγ constraint

- $\rightarrow$  intrinsic (beam  $v_e$ ) = flat
- → misID (gamma) = accumulate at low E

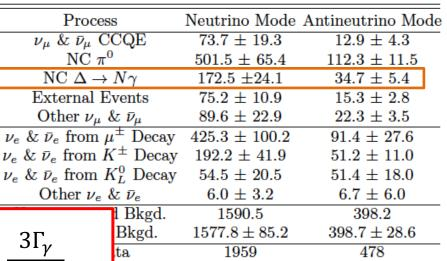


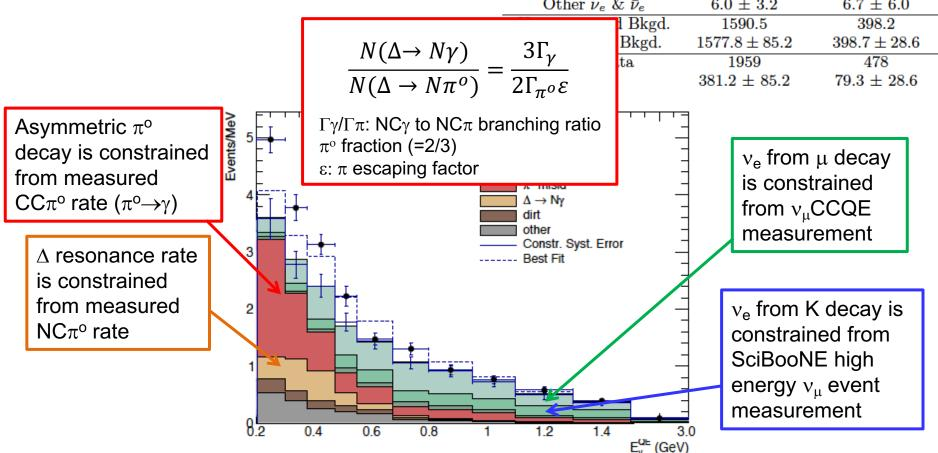




### 4. NCγ constraint

- $\rightarrow$  intrinsic (beam  $v_e$ ) = flat
- → misID (gamma) = accumulate at low E







)409

2. Beam

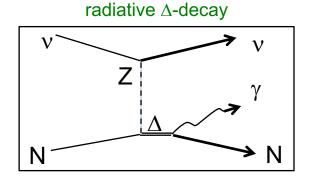
Deam

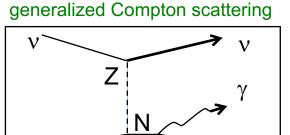
1. MiniBooNE

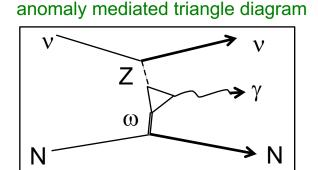
Detector
 Oscillation

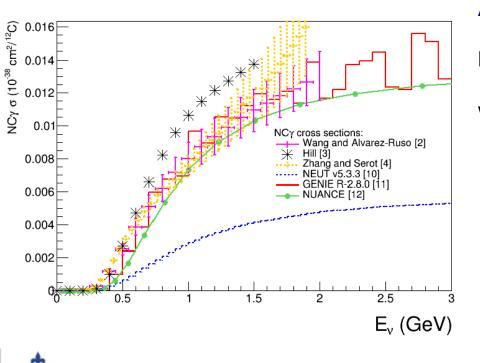
5. Discussion

### 4. Neutrino NC single gamma production







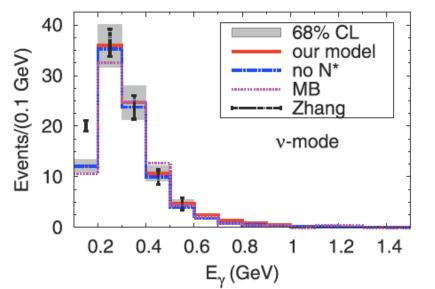


Jeen Mary

University of London


#### A lot of new calculations

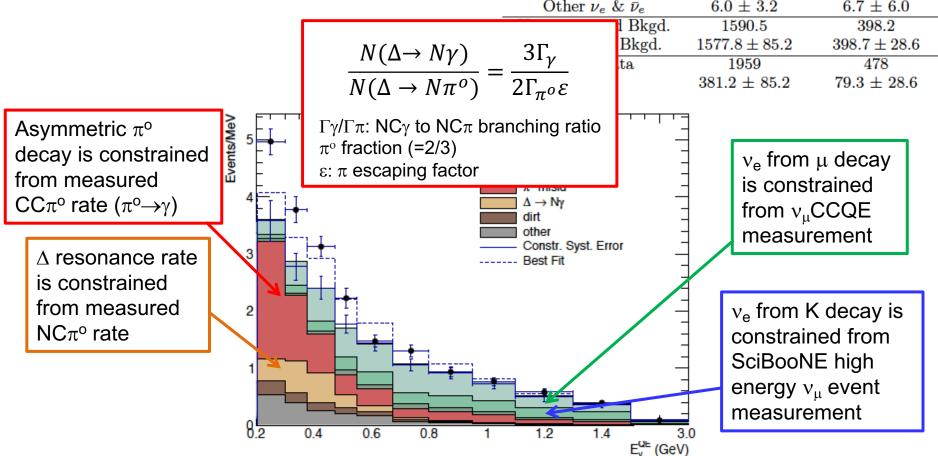
- all theoretical models and generators more or less agree. NEUT has been fixed.
- Surprisingly, they are more or less consistent with MiniBooNE NCγ model



### 4. NCγ constraint

- $\rightarrow$  intrinsic (beam  $v_e$ ) = flat
- → misID (gamma) = accumulate at low E







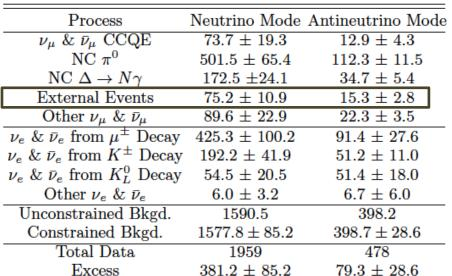
### 4. External $\gamma$ constraint

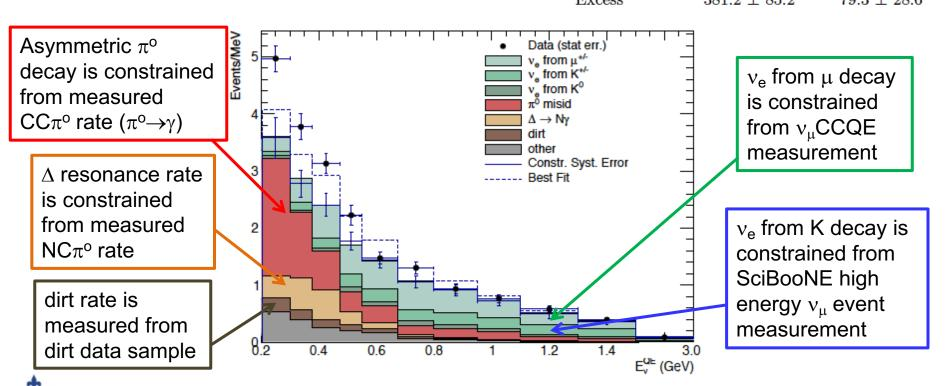
All backgrounds are internally constrained

- $\rightarrow$  intrinsic (beam  $v_e$ ) = flat
- → misID (gamma) = accumulate at low E

ueen Mary

**University of London** 





#### MiniBooNE

- 2. Beam
- 3. Detector
- 4. Oscillation
- 5. Discussion

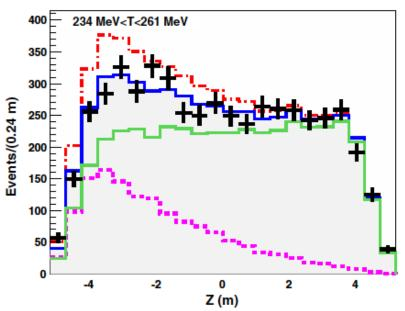
### 4. External γ constraint

MiniBooNE detector has a simple geometry

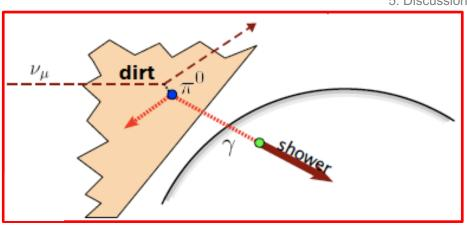
- Spherical Cherenkov detector
- Homogeneous, large active veto

We have number of internal measurement to understand distributions of external events.

#### e.g.) NC elastic candidates with function of Z Mis-modelling of external background is visible







### e.g.) Time of Flight

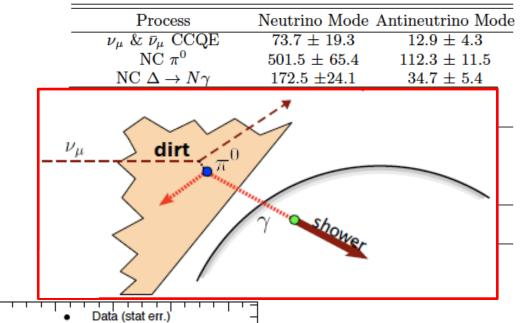
Dirt related events is consistent with ToF data including oscillation hypothesis

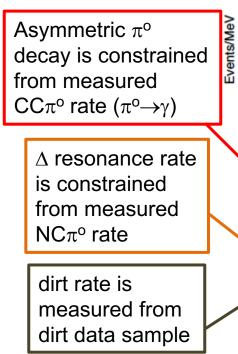


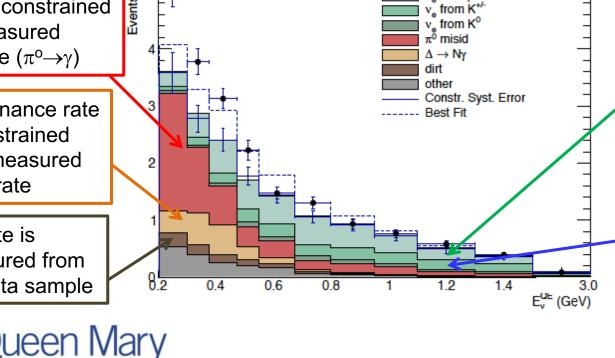
### 4. External γ constraint

All backgrounds are internally constrained

- $\rightarrow$  intrinsic (beam  $v_e$ ) = flat
- → misID (gamma) = accumulate at low E







v<sub>ω</sub> from μ+/

 $v_e$  from K decay is constrained from SciBooNE high energy  $v_{\mu}$  event

measurement

 $v_e$  from  $\mu$  decay

is constrained

from  $v_{\mu}CCQE$ 

measurement

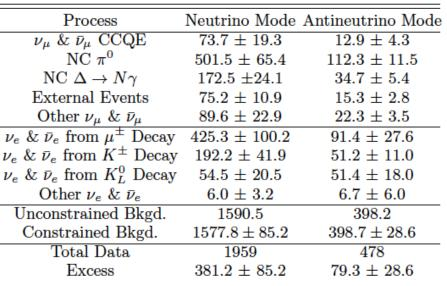
### 4. Internal background constraints

All backgrounds are internally constrained

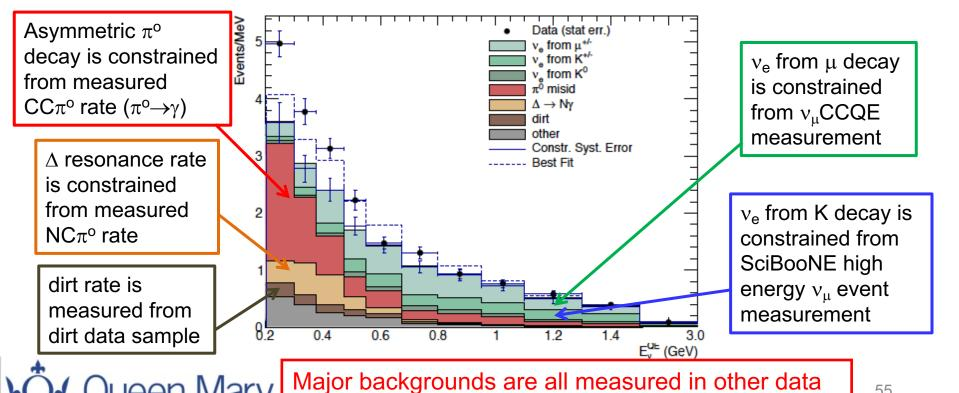
 $\rightarrow$  intrinsic (beam  $v_e$ ) = flat

**University of London** 

→ misID (gamma) = accumulate at low E



55



sample and their errors are constrained!

- 1. MiniBooNE
- 2. Beam
- 3. Detector
- 4. Oscillation
- 5. Discussion

- 1. MiniBooNE neutrino experiment
- 2. Booster Neutrino Beamline (BNB)
- 3. MiniBooNE detector
- 4. Oscillation candidate search
- 5. Discussion



- 2. Beam
- 3. Detector
- 4. Oscillation
- 5. Discussion

### 5. Oscillation candidate event excess

#### 200 < EvQE < 1250 MeV

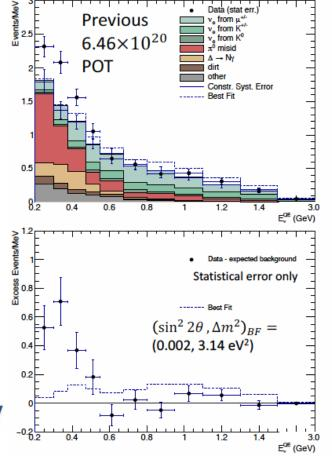
- neutrino mode: Data = 1956 events

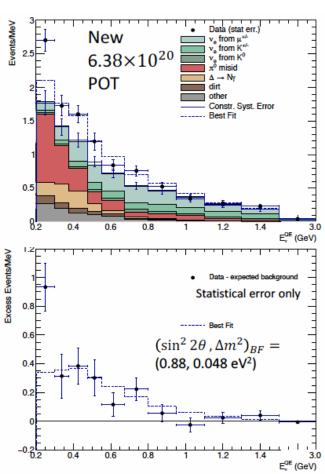
Bkgd =  $1577.8 \pm 39.7(stat) \pm 75.4(syst) \rightarrow 381.2 \pm 85.2 excess (4.5\sigma)$ 

Old data (50.3%) 162.0 event excess

New data (49.7%) 219.2 event excess

KS test suggests they are compatible P(KS)=76%







- 2. Beam
- 3. Detector
- 4. Oscillation
- 5. Discussion

### 5. Oscillation candidate event excess

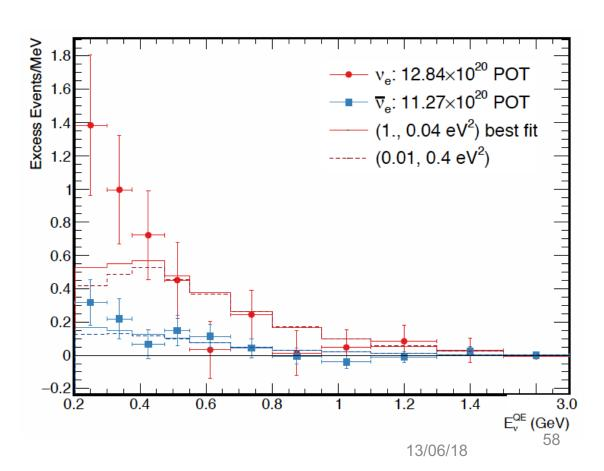
#### 200 < EvQE < 1250 MeV

- neutrino mode: Data = 1959 events

Bkgd =  $1577.8 \pm 39.7(stat) \pm 75.4(syst) \rightarrow 381.2 \pm 85.2 excess (4.5\sigma)$ 

- antineutrino mode: Data = 478 events

Bkgd =  $398.7 \pm 20.0(stat) \pm 20.3(syst) \rightarrow 79.3 \pm 28.6 excess (2.8\sigma)$ 





#### 2. Beam

- Doam
- 3. Detector
- 4. Oscillation
- 5. Discussion

### 5. Oscillation candidate event excess

#### 200 < EvQE < 1250 MeV

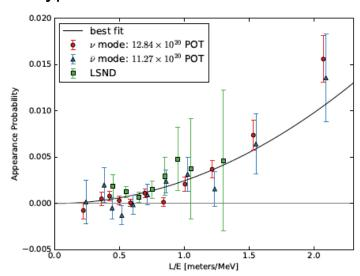
- neutrino mode: Data = 1959 events

Bkgd =  $1577.8 \pm 39.7(stat) \pm 75.4(syst) \rightarrow 381.2 \pm 85.2 excess (4.5\sigma)$ 

- antineutrino mode: Data = 478 events

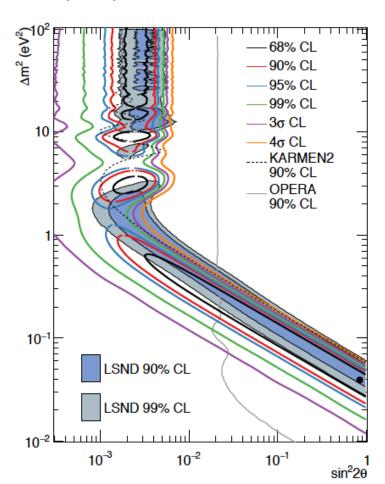
Bkgd =  $398.7 \pm 20.0(stat) \pm 20.3(syst) \rightarrow 79.3 \pm 28.6 excess (2.8\sigma)$ 

Compatible with LSND excess within 2-neutrino oscillation hypothesis



However, appearance and disappearance data have a strong tension (Maltoni, Neutrino 2018)





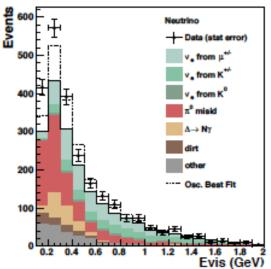
### 5. Alternative photon production models?

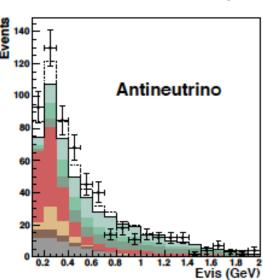
Excess look like more photons (misID) than electrons

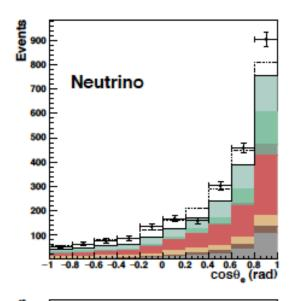
- peaked forward direction
- shape match with  $\pi^{o}$  spectrum

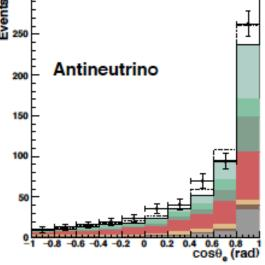
Any misID background missing?

- Internal  $\pi^{\circ}$ ?
- external π°?
- New NCγ process?
- New  $\gamma$  production process?





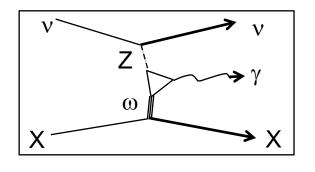







5. Anomaly mediated  $\gamma$  production

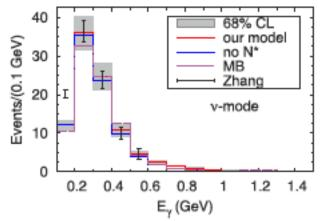
A process within SM, but not considered.

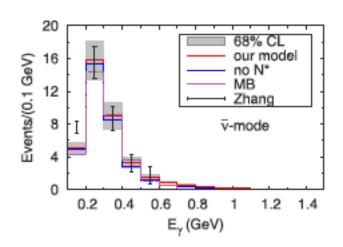




Later study found the contribution is small.







It looks it's easy to forget any processes with  $\sigma \sim 10^{-41} \text{ cm}^2$  (e.g., diffractive  $\pi^{\text{o}}$  production  $\sigma \sim 10^{-41} \text{ cm}^2$  was identified very recently by MINERvA)



1. MiniBooNE

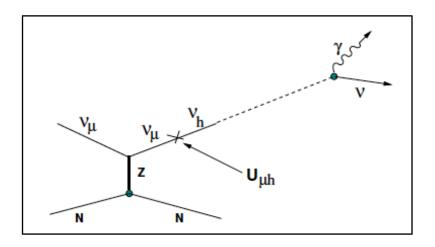
- 2. Beam
- 3. Detector
- 4. Oscillation
- 5. Discussion

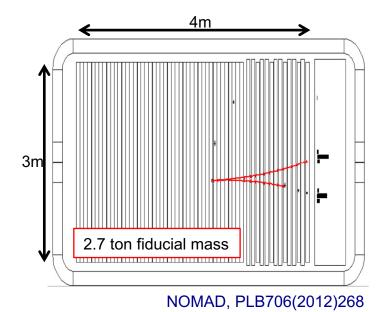
### 5. Heavy neutrino decay $\gamma$ production

Carefully designed to avoid Karmen constraint.

- The model works, but there are many "tricks" to avoid existing constraints, making the model bit artificial.

This model motivated NOMAD to look for such process. They didn't find it and set limit. But this limit is higher energy region and below 3 GeV is still unknown.







#### MiniBooNE

- 2. Beam
- 3. Detector
- Oscillation

ND280 FGD photon event display

## 5. NC single photon search in T2K

#### T2K near detector measurement

- 95% pure photon sample (M<sub>inv</sub><50 MeV)
- Large external photon background and internal  $\pi^o$  production background. T2K can only set a limit.

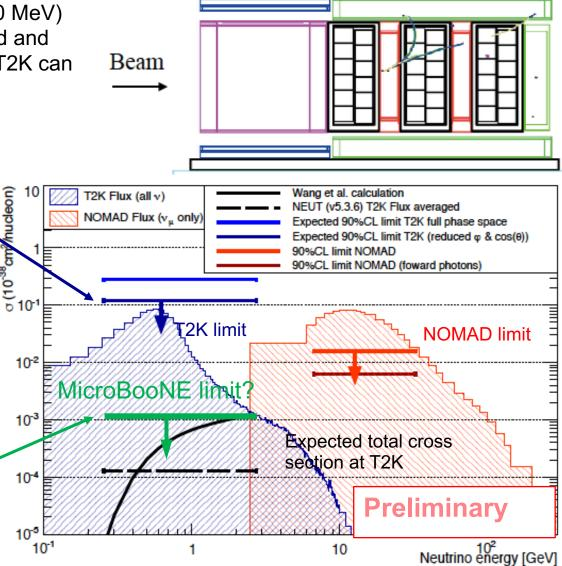
Pierre Lasorak Queen Mary (T2K) → Sussex (DUNE)

#### **MicroBooNE**

- First large LArTPC in USA
- Good e/γ PID
- Large active veto region
- Good internal  $\pi^{o}$  measurement
- Good chance to measure the first positive signal of this channel.

Bobby Murrell Manchester (MicroBooNE)







#### 1. MiniBooNE

- 2. Beam
  - Detector
- Oscillation
- Discussion

## 5. Lorentz violating neutrino oscillation

#### Alternative explanation of LSND signal

Making a new texture in Hamiltonian to control oscillations. - my "tandem" model reproduce all data and LSND at the time of 2006  $\rightarrow$  not really reproduce details.

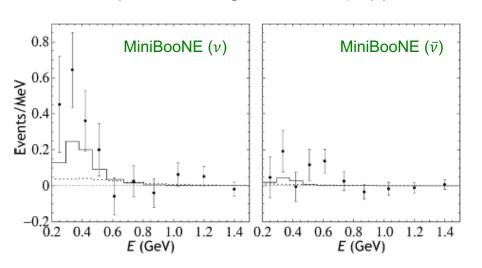
tandem model effective Hamiltonian

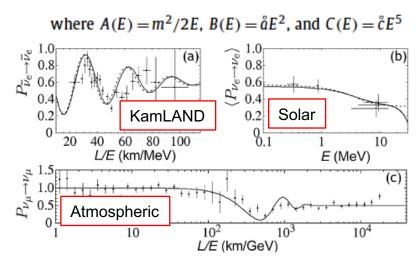
$$n_{\text{eff}}^{\nu} = \begin{pmatrix} -\frac{4}{3}(c_L)_{ee}E & (a_L)_{e\mu} & (a_L)_{e\tau} \\ (a_L)_{\mu e} & 0 & (a_L)_{\mu\tau} \\ (a_L)_{\tau e} & (a_L)_{\tau\mu} & (m^2)_{\tau\tau}/2E \end{pmatrix}.$$

puma model effective Hamiltonian

Advanced "puma" model was proposed, but this doesn't reproduce long-baseline  $v_e$  appearance data.

$$h_{\text{eff}}^{\nu} = A \begin{pmatrix} 1 & 1 & 1 \\ 1 & 1 & 1 \\ 1 & 1 & 1 \end{pmatrix} + B \begin{pmatrix} 1 & 1 & 1 \\ 1 & 0 & 0 \\ 1 & 0 & 0 \end{pmatrix} + C \begin{pmatrix} 1 & 0 & 0 \\ 0 & 0 & 0 \\ 0 & 0 & 0 \end{pmatrix},$$





Alternative oscillation models were popular in the beginning of oscillation physics time, but after Super-K's L/E oscillatory shape measurement (2004), possible phenomenological models are extremely limited and all survived models have lots of "tricks" to avoid all constraints.



### 5. Lorentz violating neutrino oscillation

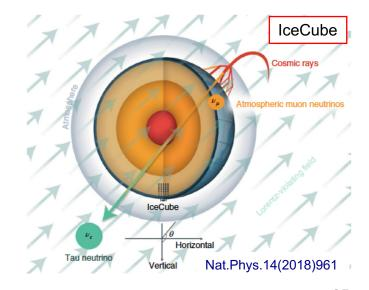
Search of Lorentz violation using neutrinos Almost all neutrino experiments publish results of search of Lorentz violation.

The latest IceCube atmospheric neutrino Lorentz violation search set one of the strongest limits on anomalous space-time effect, from table top experiment to cosmology.

- highest energy (~20 TeV)
- longest baseline (~12700 km)

Neutrinos are one of the most sensitive tools to study space-time properties!

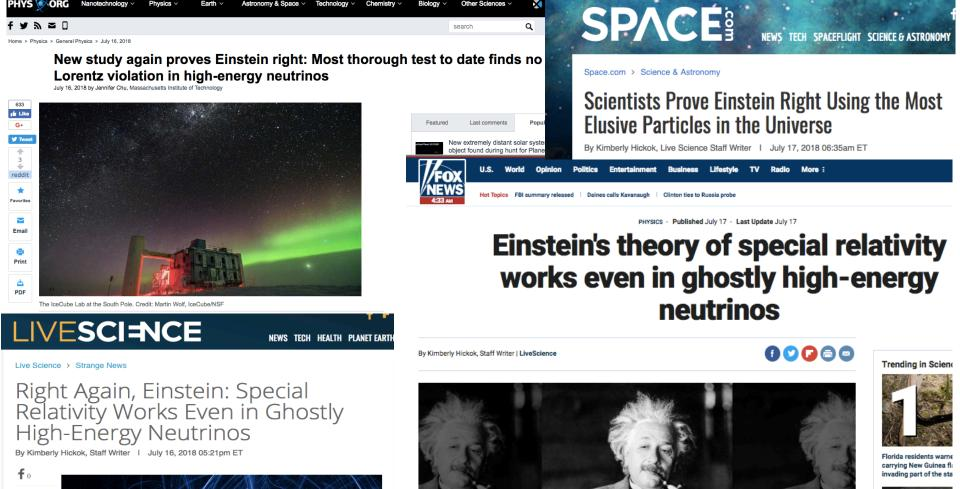


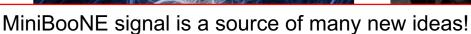




1. MiniBooNE

2. Beam





- sterile neutrinos
- Lorentz violation

Credit: Shutterstock

new technology (LArTPC)
 etc

e to a bellboy while traveling in Japan in 1922 fetched \$1.56 million at a Jerusalem auction, The Winner auction house

scientists have shown that Albert Einstein's theory of special relativity is right hanks to a particle detector buried deep beneath Antarctica.

Lion named Mufasa ha hacked off as four othe poisoned in wildlife res

### Conclusion

MiniBooNE is the short-baseline neutrino oscillation experiments

After 15 years of running

- neutrino mode:  $381.2 \pm 85.2$  excess  $(4.5\sigma)$ 

- antineutrino mode:  $79.3 \pm 28.6$  excess (2.8 $\sigma$ )

MiniBooNE has many legacies in this community

- Many useful tools
- Many useful people
- Many new topics Neutrino cross section measurements
  - Test of Lorentz violation with neutrinos
  - Production&detection Dark Matter search with neutrino detector

MiniBooNE, PRL118(2017)221803

But the biggest legacy is the short baseline anomaly

## Thank you for your attention!

13/06/18

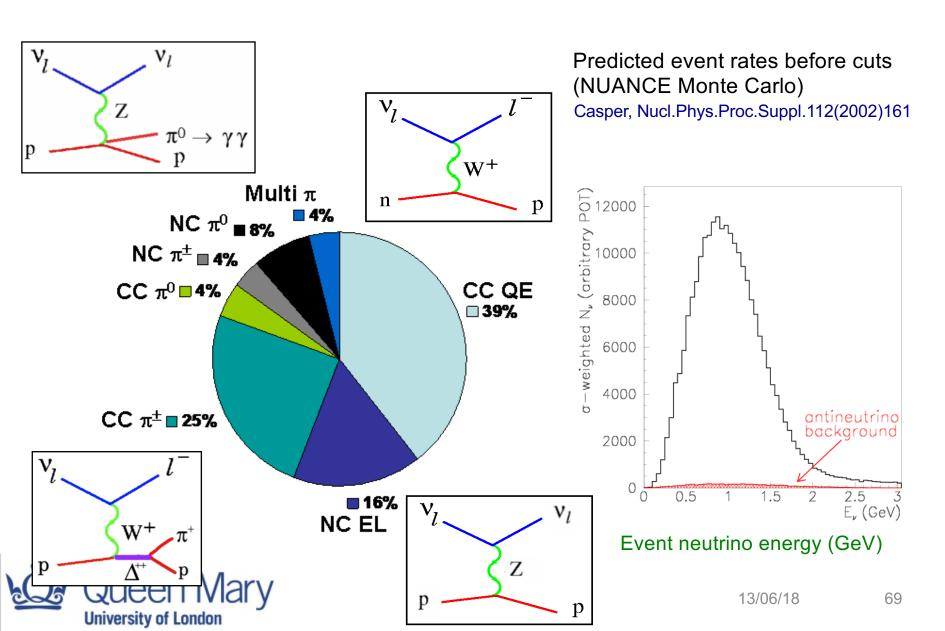
- 1. MiniBooNE
- 2. Beam
- 3. Detector
- 4. Oscillation
- 5. Discussion

# backup



#### 2. Beam

- Detector
- Detector
- 4. Oscillation
- 5. Discussion



1. Cross section model

### 4. PID cuts Oscillation candidate events

- 4 PID cuts
- (a) Before PID cuts
- (b) After L(e/mu) cut
- (c) After L(e/ $\pi$ °) cut
- (d) After  $m_{\gamma\gamma}$  cut

Old and new data agree within 2% over 8 years separation.

