Demographics

11,773

OHCA calls attended





3,072

Patients treated by ambulance service clinicians

OHCA incidence (per 100,000)

All cases (Age/gender adjusted)



41.5

Males (Age adjusted)



57.6

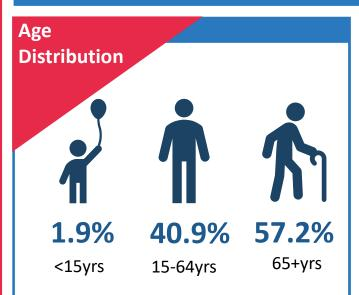
Females (Age adjusted)

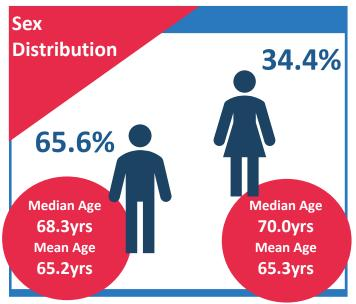


27.4

Age of cases

Median Age 68.7yrs Mean Age 65.3yrs















Where did people have a cardiac arrest?

83.9%



Place of residence

10.5%



Public place

1.0%



Workplace



0.2%

Place of education



0.5%

Leisure centre



3.9%

Another location

Time of Day



00:00 - 05:59

15.0%



06:00 - 11:59

30.0%



12:00 - 17:59

29.9%



18:00 - 23:59

25.1%



SUN MON **TUE**

WED

THU

FRI

SAT

13.6% 13.3% 17.0% 14.8% 13.8% 13.6% 13.9%

Median EMS Response time



90th percentile time: 18.0 mins

mins

Proportion of cases reached in 7 mins

40.7%











Aetiology


Presumed cardiac

74.9%



Trauma

3.2%



Overdose





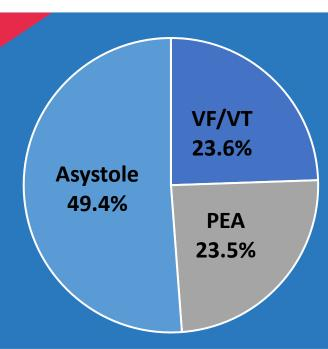
3.9%



Asphyxia

3.1%

Initial Rhythm





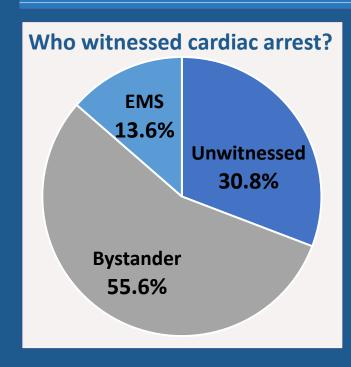


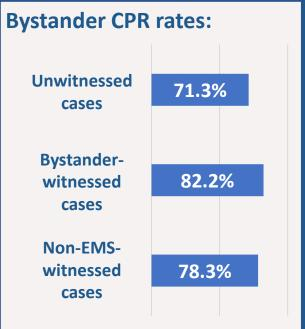






Bystander Interventions





*Non-EMS-witnessed cases is the combination of unwitnessed and bystander-witnessed cases

Public Access Defibrillator use

All cases

5.0%

Bystander witnessed cases

6.2%



Unwitnessed cases

5.1%












Clinical Outcomes

Declared dead on scene



40.0%

Admitted with ongoing CPR



31.6%

Admitted with ROSC



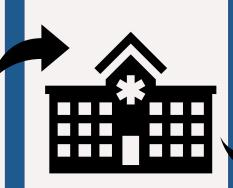
28.4%

Admitted to hospital with ROSC

28.4%

UCG^x

49.1%



Survived to discharge

6.9%

UCG^x

23.1%

Paramedics successful in restarting

871 hearts

207

lives saved

^xUtstein Comparator Group: bystander witnessed, shockable rhythm











Utstein Comparator Group^x Flow Chart

