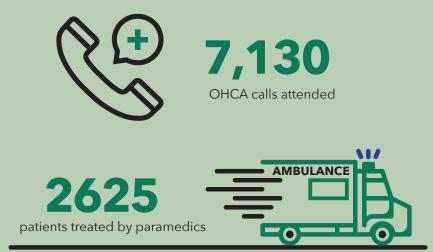
OHCAO CARDIAC ARREST OVERVIEW SECAMB 2019 Demographics

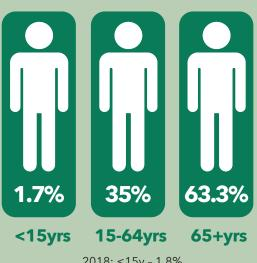


In 2018 2930 patients were treated

OHCA incidence (per 100,000)

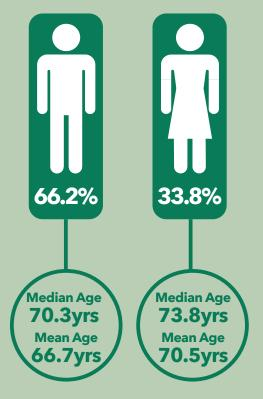


Age Distribution



2018: ≤15y - 1.8%, 15-64y - 33.9%, 65+y - 64.2% **Sex Distribution**

Age of cases



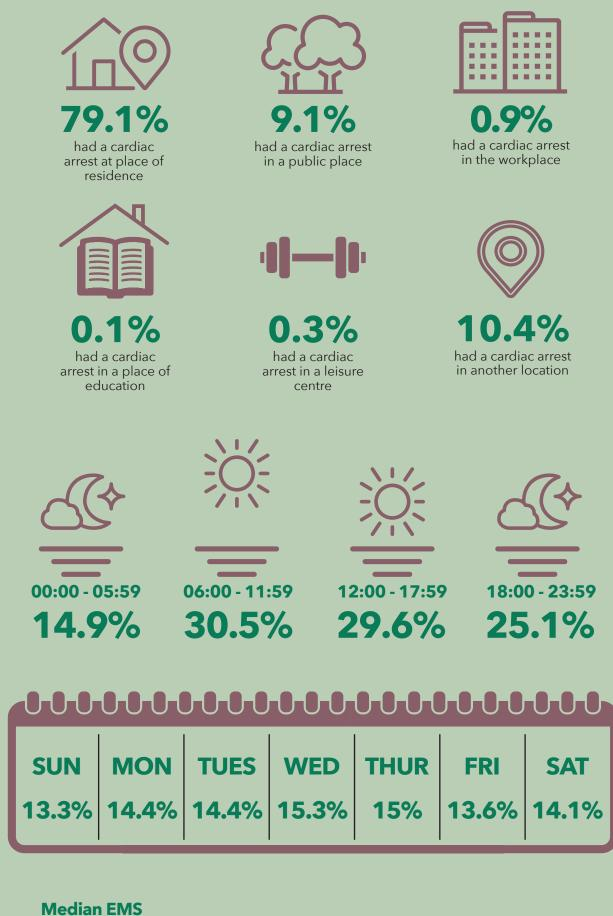


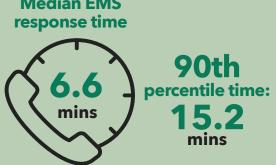


Resuscitation Council UK

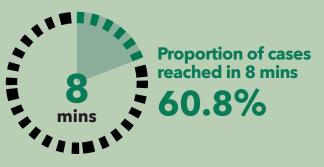


Event Details





In 2018, median response time was also 6.4 mins & 90th percentile time was 14.8 mins



In 2018, 42.4% of cases were reached in 8 mins



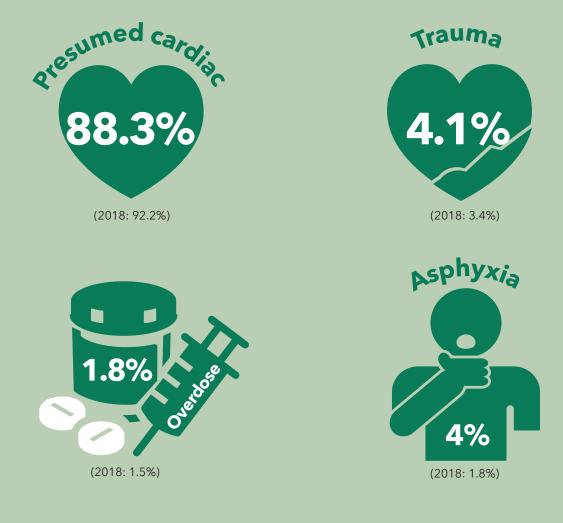


Resuscitation Council UK

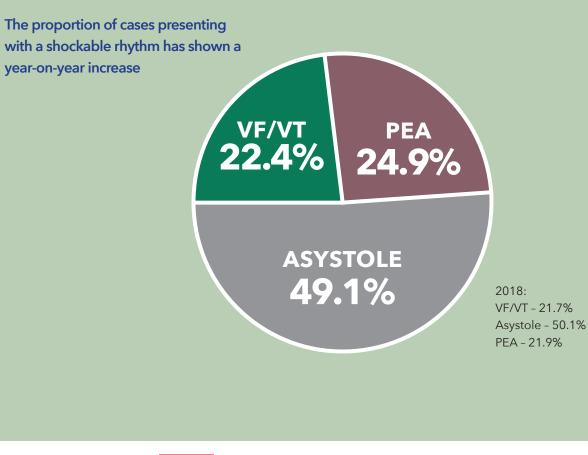


Clinical Presentation

AETIOLOGY



INITIAL RHYTHM





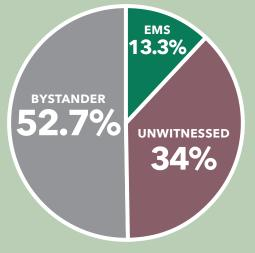






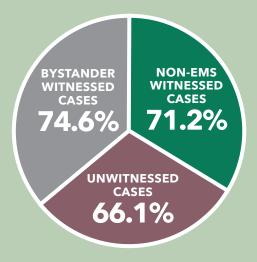
Bystander Interventions

Who witnessed cardiac arrest?



2018: Bystander - 47.9% EMS - 12.1% Unwitnessed - 40%

Bystander CPR rate:



2018: Non-EMS witnessed - 68.3% Bystander witnessed - 74.8%

Public Access Defibrillator use:





2018:





Unwitnessed - 1.5%

Bystander witnessed - 2.3%

Comments:

- Over time, the proportion of cases that were witnessed by a bystander continues to be around 51%
- Bystander CPR rate of non-EMS witnessed cases has increased over time
- Bystander CPR rate in bystander witnessed cases has also increased significantly over time
- Use of a PAD continues to increase substantially









Clinical Outcomes





2018: 63.5%



13.6%

2018: CPR - 9.7%



2018: 26.8%

27.5% admitted to hospital with ROSC

52.1%

Utstein comparator group

2018: All cases -26.8% UCG - 49.6%





27.5% Utstein comparator group*

> 2018: All cases - 7.1% UCG - 22.5%



2018: 785



*Bystander witnessed, shockable rhythm

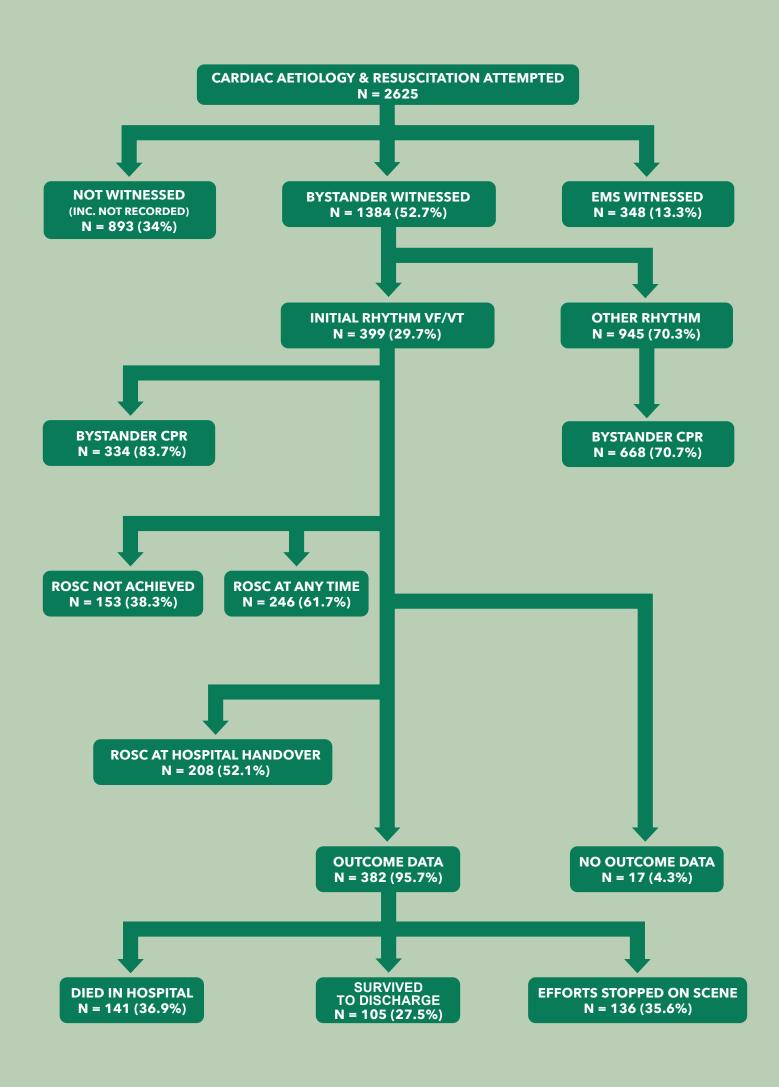








Utstein Comparator Group* Flow Chart



*Allows some adjustment for case-mix to facilitate comparisons between ambulance services in UK and rest of world





Resuscitation **Council UK**



NIHR Applied Research Collaboration West Midlands