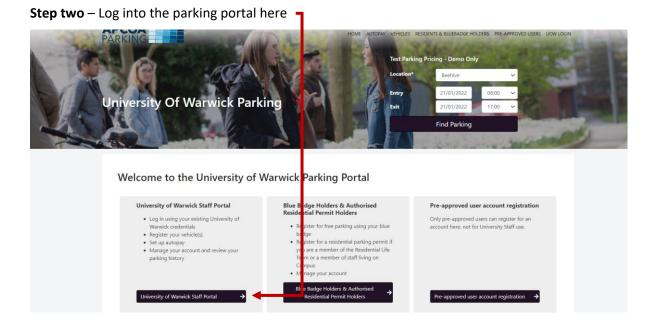
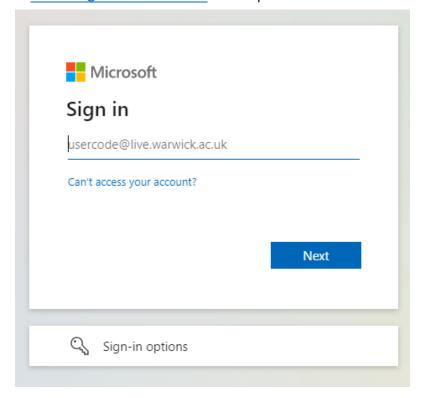
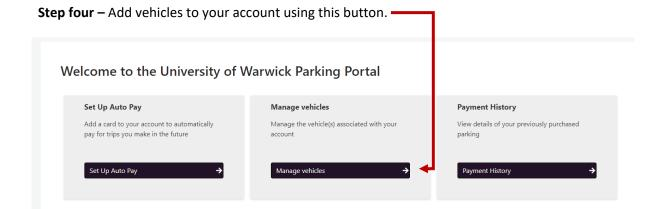
If you are a member of staff, non-salaried staff, or PGR, you may register for car parking by following these 7 simple steps:

Step one - Please visit or click this link - https://UOWParking.apcoa.com/

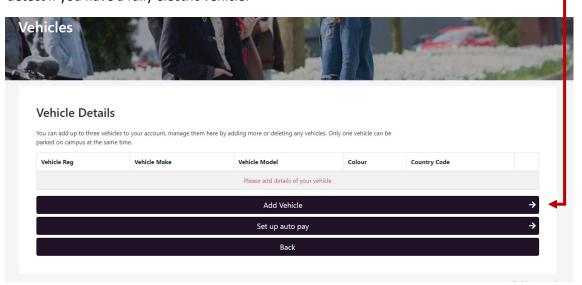


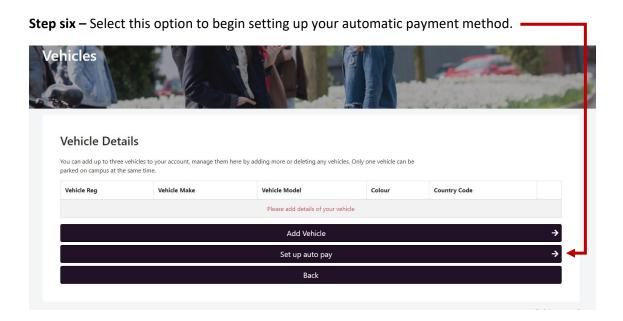
Step three – Complete the sign in process with your University of Warwick IT account in the format of usercode@live.warwick.ac.uk and ITS password.

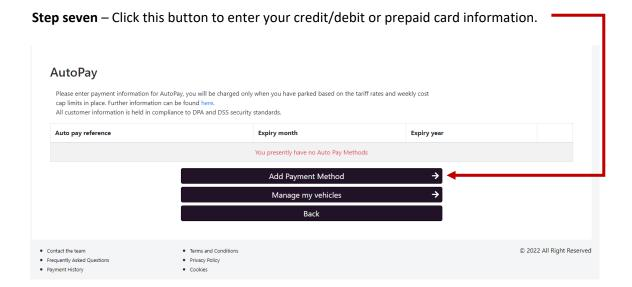




Step five - Click this button to add vehicles and enter your registration details, it will automatically detect if you have a fully electric vehicle.







Once those steps are complete you have finished setting up your account. You will be charged on a pay per use tariff rate, further information can be found here - https://warwick.ac.uk/services/carparks/payment portal.