Guide for Dependants Visa applications when applying alone (not with the TIER 4 applicant)

This application guidance is for Dependants applying for Tier 4 Entry Clearance (overseas).

If applying together with the main TIER 4 applicant then refer to another guide.

Please note

• The Immigration Service have created these guidance notes to assist with the Dependants of WARWICK Warwick Tier 4 (General) visa application process using screen-shots from the Home Office THE UNIVERSITY OF WARWICK website and online form. This guidance is not endorsed by UK Visas and Immigration

THIS GUIDANCE SHOULD ONLY BE USED BY DEPENDANTS of UNIVERSITY OF WARWICK

Dependants of TIER 4 student FOR VISA APPLICATIONS MADE <u>OUTSIDE</u> THE UK

- This guide is best used with the information available on our website <u>www.warwick.ac.uk/go/immigration</u> and the most recent version of the Home Office Tier 4 Policy Guidance:
 - https://assets.publishing.service.gov.uk/government/uploads/system/uploads/attachment_d ata/file/791595/SWS_Dependent_Guidance_03-2019.pdf
- The information shown here is correct at the time of writing but immigration regulations are subject to change at short notice, as can the visa application form always contact the Immigration Service if you are unsure of something relating to your visa application or if the application form you are using appears different to the version shown here
- This guide was last updated on 14 June 2019
- The Immigration Service cannot guarantee the successful outcome of any application as this decision is made by the Home Office

University of Warwick Immigration Service

- For more details about applying for your Tier 4 visa and the services available from the Immigration Service, please visit our website: http://www2.warwick.ac.uk/immigration
- To complete the visa application form, you will need all the details of your family. The form will ask you questions about the main TIER 4 applicant and their CAS, hence make sure you have the information in hand or have access to it.

Access the form via https://www.gov.uk/tier-4-general-visa/family-members

Information for dependants:

https://www.gov.uk/tier-4-general-visa/family-members

Dependants applying outside the UK

Your family members must apply online.

Click this link to apply from overseas

They'll need to have their fingerprints and photograph taken at a <u>visa</u> application centre (to get a biometric residence permit) as part of their application.

They'll have to collect your $\underline{\text{biometric residence permit}}$ within 10 days of when they said they'd arrive in the $\overline{\text{UK}}$.

They may be able to get their visa faster or other services depending on what country they're in - check with the visa application centre.

North Korea

Your family members can't apply online if they're applying from North Korea.

Each family member will need to make their own application. They must:

- download the application form and guidance they can read the guidance if they need help filling in the form
- read the instructions to find out where they need to take their completed form

[Please note, students in North Korea cannot use the online application platform and should follow alternate UKVI instructions for applying using a paper version of the form]

Confirm your visa type

Confirm what type of visa you want to apply for from the options below. If you are not sure, use the <u>check if you need a UK visa tool</u>, or see the <u>visas and immigration quidance pages for information</u>.



PBS Dependant - Partner Visa



PBS Dependant - Child Visa



Select your location

Enter the country in which you are making your application

As you start typing, a drop down list of countries will appear – select your home country from the list.

You will not normally be permitted to apply from a country where you are not ordinarily resident, or where you hold immigration permission as a 'visitor' only.

Select a country to provide your biometrics

To complete your application, you must make arrangements to provide your biometrics (fingerprints and facial photograph) with our commercial partner, which may involve attending one of their centres. You will be able to see the options available to you after you have completed your application and continue to our commercial partner's website.

Enter the country in which you are making your application and wish to provide your biometrics

► Can I enter any country?

Next



Apply for a UK visa -

You must be able to attend an appointment at one of the visa application centres listed below.



Next

any of the visa application centres mentioned on this page.

Please make sure that you can visit

- can go to an appointment at one of these visa application centres
- cannot go to an appointment at one of these visa application centres
- ▶ Are you a diplomat, official, or exempt from immigration control?

Apply for a PBS Dependant or Appendix W - Partner visa

Use this form to apply from outside the UK as the partner of a person who has a visa, or is applying for a visa under the points-based system (PBS dependant) or under Appendix W.

Before you start

Before you start your application, read the guidance on:

- eligibility
- · how to apply and required documents
- Your partner's details

You should make sure you have your partner's details to hand when you apply,

- including the following, as it will help you to complete the application more quickly:
- · your partner's passport details · if your partner is an employee, their Certificate of Sponsorship (CoS) details including the Sponsor Licence Number

requirements for some professions to have an overseas criminal record check

· if your partner is a student, their Confirmation of Acceptance for Studies (CAS) details including the Sponsor Licence Number

How to apply You need to:

- · fill in the application form and answer in English · pay for the visa fee online (in most cases)
 - · print out your form
 - · book and attend an appointment at a visa application centre
 - · have your biometrics taken (fingerprints and photo)

If you are inactive for 25 minutes you will automatically be logged out.

Click on APPLY NOW

You will be able to save your application and come back to it at another time if you need to.

Biometric information

As part of the application process, you are also required to apply for a biom immigration document, commonly known as a biometric residence p

How we use your data

The Home Office will use the personal information you provide to decide whether to

grant your application. We may also share your information with other public and

private sector organisations in the UK and verseas. For more detail please see the Privacy Notice for the Border, Immigra out your rights under the Data Protection Act 2018 and explains how you can access your personal information and complain if you have concerns about how we are using it.

Apply now

Register your email

Enter an email address and password so you can save your answers. You will then be emailed a unique link to let you log back in to your application at a later point, if needed.

Throughout your application, you can select the option to 'Return to this application later' in order to re-send the link to your latest saved application.

otmail.com



Use an email address you can access easily from a computer because a link will be sent that will allow you to get back into a partially completed application form. If applying at the same time as the Tier 4 students for your visa then you may find it easier to use the same email and password

Create a password

Save and continue

Your password must be 8 characters or longer and include a letter and a number or symbol.

Repeat your password

Create a password that you will remember. It must be 8 characters or longer and include a letter and a number or symbol. You will need this password to access your partially completed application form.

Whenever you complete a section, remember to click the green 'save and continue' button.

Throughout the application you will have the option to review and change your previous answers, or to log out and return to the form at a later date.

Person you are applying with or joining

What is the name of the person you will travel to the UK with, or join in the UK?

This will be used to link your application with theirs

Given names

Make sure you enter the name of the Tier 4

Dependant you are apply with as they have entered it

on there Tier 4 visa application form

Family name

▶ I am not sure how to enter their name

Save and continue

Main TIER 4 Applicant's nationality and date of birth

What is Main TIER 4 Applicant's country of nationality?

What is Main TIER 4 Applicant's date of birth?

Enter date in the format DD MM YYYY

Day Month Year

Save and continue

Cancel



Main TIER 4 Applicant's passport details	Main TIER 4
Do you know Main TIER 4 Applicant's passport or travel document number?	immigration
Yes No Enter Main TIER 4 Applicant's passport or travel document number	Which visa is Main TIER 4 Choose the route that M their application is still b Tier 4 (General) studen
Save and continue Cancel	Do you have one of these
Travelling to the UK	Yes, I have their VA
When are you and Main TIER 4 Applicant travelling to the UK?	No, I do not have a
I am travelling before Main TIER 4 Applicant If you don't intend with the main Tier 4 applicant make sure you state this here	► Where can I find these
I am travelling after Main TIER 4 Applicant	Save and continue
Save and continue Cancel	

Main TIER 4 Applicant's current UK immigration status

Cancel

4 Applicant applying for or been granted? 1ain TIER 4 Applicant has applied for or been granted, even if being processed. nt visa e reference numbers for Main TIER 4 Applicant? Choose Tier 4 Student from the lome Office reference number Drop down menu unless they have AF number applied under the Tier 4 Student visa (Chevening, Marshall WF number and Commonwealth scholars) reference number for them If you are apply at the same time as the numbers?

Tier 4 student you will not have this reference number

Sponsor lice	ence number		Main TIER 4 Applicant's Course	edates
You can find this inform	plicant's sponsor licence number? nation on Main TIER 4 Applicant's CoS rr, it will help us to link your application		Course start date Provide the start date of their main course of study. Do not in any other courses you may be taking. Enter date in the format DD MM YYYY Day Month Year	You will need to provide the exact information from the main TIER 4 applicant's CAS
Save and continue	Cancel	be mentioned on the CAS of the main TIER 4 applicant.	Course end date Provide the end date of their main course of study. Do not inc any other courses you may be taking. Enter date in the format DD MM YYYY Day Month Year	lude the end date of
Main TIER 4 <i>A</i> information	Applicant's Course			
Ask Main TIER 4 Applican	t if you need help with any of these questi	ions	Save and continue Cancel	
Sponsor institution name This will be a school, colle		You will need to provide the exact information from the main TIER 4	Main TIER 4 Applicant's p	orimary site of
Course name		applicant's CAS	What is the address of Main TIER 4 Applicant's ma	ain site of study?
	lification they will receive at the end of th ne level of their qualification, <u>find out wha</u>		University of Warwick Gibbet Hill Road Town/City	This is the address used by all the TIER 4 applicants who are going to study at the University of Warwick
Are they going to be a student union	dent union sabbatical officer?		Coventry	
Yes No			Postcode CV4 7AL	
Save and continue	Cancel		Save and continue Cancel	· \

Main TIER 4 Applicar Acceptance for Stud				Your name Enter your name, as shown in your curre	ent passport or travel document.	
Do you have a Confirmation of Acceptance 4 Applicant?	e for Studies (CAS) number for Main TIER			Your given name is usually your first nan shared by your family. If you have middle		
Yes No	You will need this number from the Tier CAS to continue. Please copy and paste continue without a valid CAS number.			name. If your name has a suffix (e.g. Jr), have a patronymic name include it with given names.		
Save and continue	Note: if the main applicant had a TIER 4 visa refusal have been given a new CAS for a new visa application make sure that you use the new CAS number.			All given names	Please enter you na appears in your pas	•
Check your answers]	
Check the information below before you conti	nue to the next section.			l cannot enter my name using a curre	ent passport or travel document	
Personal information						
Email address	y .	<u>Change</u>		Save and continue		
The person you are joining or accon	panying	Change				
Given names		Shallag	You now have	1		
Family name			the option to check and	Any other names		
What is Main TIER 4 Applicant's country of nationality?		<u>Change</u>	change your answers.	Are you now or have you ever been known b		If you have enter been known by any other name please tick yes and you
What is Main TIER 4 Applicant's date of birth?			answers.	This includes your maiden name and other n	names you use or nave used in the past.	are asked to provide your previous names
Do you know Main TIER 4 Applicant's passport or travel document number?		<u>Change</u>	Continue if all	Details of your other nam	ne	
Enter Main TIER 4 Applicant's passport or travel document number			correct	What is your other name?		
Travelling to the UK		Change		Given names		
Which visa is Main TIER 4 Applicant applying for or been granted?		<u>Change</u>		Family name		
Do you have one of these reference numbers for Main TIER 4 Applicant?				l am not sure how to enter my name		
What is Main TIER 4 Applicant's sponsor licence number?		Change		1		
Sponsor institution name		Change				\ \ \ /
Are they going to be a student union sabbatical officer?						$\bigvee\bigvee$

Your home address	Your phone numbers	Living at your home address	Your gender and relationship status
Home address Home address Town/City Province/State Postal code (if applicable) Country Save and continue	You should provide your home address where you ordinarily reside Enter a number which you use all the time. You may be contacted by telephone for additional information as part of the application process so you should ensure that you are accessible. For your information, the Home Office will never demand payment over the telephone. You can add a second number here	How long have you lived at this address? Select a unit of time and enter a value What is the ownership status of your home? I own it I live with my family Other Save and continue Select the appropriate timeframe from the dropdown box by clicking the arrow. Select the appropriate box and tick	What is your gender, as shown in your passport or travel document? Male Female Unspecified What is your relationship status? Save and continue Choose from the drop down list
		ļ	

Your nationality, date and cour	ntry of birth	Your passport	
You must enter all the nationalities you hold. Country of nationality + Add another nationality? Date of birth Enter date in the format DD MM YYYY Day Month Year Country of birth Place of birth Save and continue	This information must match that in your passport If you have dual nationality you can enter another nationality here	Passport number or travel document reference number Issuing authority On your passport or travel document this could also be referred to as 'country of issue' or 'place of issue'. Issue date Enter date in the format DD MM YYYY Day Month Year Expiry date Enter date in the format DD MM YYYY Day Month Year Save and continue	Your passport does not have to be valid for the duration of your course of study, however, if you know that you will need a new passport you may prefer to obtain one before applying for your UK visa.
Province of birth What is your province of birth? Lam not sure what my province of birth is Save and continue	If you live in China you will be asked to provide your Province of Birth	Another passport or travel document Do you have another passport or travel document? This might be: a passport issued by another country an older passport which has expired but which contains more information about your travel history Yes No Save and continue	Give details of any additional passport(s), including expired passports which contain travel visas, passports issued for another nationality or in another name. If you have a previous passport containing a travel visa which you have since lost, you may include a photocopy if you have one and covering letter explaining why you do not have the original document.

National identity card		Current relationship status	
Do you have a national identity card? This is the identity card issued by your national government. Please select 'No' if your country does not issue national identity cards or you do not have your card. You are not required to submit the national identity with the rest of the visa application documents		Are you still in a relationship with Main TIER 4 Applicant? Yes No Save and continue	?
Your immigration status What permission do you have to be in ? I have a temporary visa I am a permanent resident	Not everyone will see the question. This question will prompt when you are living in a different country then your nationality. Here you will have to provide the details of the immigration status you have of the country where you are	Your planned travel information Date you plan to arrive in the UK Enter date in the format DD MM YYYY Day Month Year How long do you intend to stay in the UK?	Provide the date that you intend to arrive in the UK. Remember, so not travel a month before the course start date as on the CAS of the Tier 4 applicant. The date your visa is 'valid from' will be calculated based on the travel date you provide.
Save and continue Your relationship What is your relationship to Main TIER 4 Applicant? Married Civil Partnership Unmarried	currently staying and will be going to its visa application centre. Depending on what you answer is you will be asked additional information. Ensure that you answer the question honestly. If you are currently unmarried it will ask you about any previous relationships you may have had.	If there has been a mistake with the encencourage you to have this corrected be enough time).	•
Save and continue			

Spoken language preference		Give details about your first parent	
We may have to talk to you about your application. Which language would you prefer to use? English Other		Give details about 2 of your parents. What if I do not have my parents' details? I do not have my parents' details	You are asked to provide information about two of your parents by answering all the questions fully.
Save and continue		What is this person's relationship to you? Mother Father	If you do not have this information then you can tick the box "I do not have my parent's details" and you will not be asked for any more
People financially dependent on you Does anyone rely on you for financial support? Include both those travelling with you and those who are not. This could include: • children under 18 • children over 18 who live with you at home • children who you look after all the time • older relatives who need you for accommodation or other support Yes No • Will these dependants be included in my application? Save and continue	If you have family members who reply on you financially (such as a spouse or children) then you should answer "Yes". You will then be asked some additional questions and asked to provide more details if they will not accompany you or join you in the UK.	Stepfather Given names Family name Date of birth Enter date in the format DD MM YYYY Day Month Year Country of nationality Have they always had the same nationality? Yes No	If either parent has a different nationality then select "No" and provide their country or nationality at the time you (the student) were born. Once you have completed the details for your first parent a further screen will ask for information about your second parents.
		1	

Family who live in the UK

Do you have any family in the UK, apart from sarah MAson?

This includes:

- · immediate family such as spouse, civil partner, parents or children
- grandparents or grandchildren

Ask your relative for the answer if you do not know it

They do not have a visa and are not in the UK permanently

They have a temporary visa

They are in the UK permanently

I cannot contact my relative

ave and continue

- · your spouse or civil partner's family
- · your child's spouse, civil partner or partner
- your partner, if you have lived with them for 2 out of the last 3 years

Select option from list

You should answer this question to the best of your ability. Failure to disclose information about a relative in the UK may negatively affect your visa application. Include family members who are studying in the UK.



You will need to provide more information according to the option you select, such as their passport number or information about their immigration status in the UK.

If you have difficulties completing this section or the options do not fit the situation you may provide more details in the free text section towards the end of the application form.

If you cannot contact your UK based relative then you will be asked to explain why not.

Travelling as part of an organised group

Will you be travelling to the UK as part of an organised group?	You should answer
This include travel companies or sports, work, or study groups.	
O O	

Travelling with another person

Relationship to you

Will you be travelling to the UK with someone who is not your partner, spouse, or

dependant?	
Yes No	
Who will you be travelling with to the Uk	Ω
If you are travelling with more than one	person, you only need to list one name
Given names	
	If someone other than a partner or child will travel to the UK with you, for example a parent, then you
Family name	will need to give their name and state their
	relationship to you.
Country of nationality	If more than one person will travel with you, you
	anly need to give the name of one nerson

'No' to this.

ne person will travel with you, you only need to give the name of one person.

If you will travel to the UK on your own, then answer 'no' to this question.



Accommodation in the UK	Working as a doctor or dentist in training
Do you have an address for where you are going to stay in the UK? If you do not have an address for your accommodation, select No and on the next page give details of what you intend to do.	Do you intend to work as a doctor or dentist in training in the UK? No
Yes No	Yes, as a doctor in training
Accommodation in the UK	Yes, as a dentist in training
Tell us about where you plan to stay in the UK. You will be able to add another place on the next page.	Save and continue
Where are you planning to stay in the UK? If you answer 'Yes' you will be If you are staying with friends, other relatives, or in another person's home, give asked this	
their full name.	UK travel history
l am not sure how to enter details about my stay	How many times have you been to the UK in the last 10 years?
Enter the address for where you are staying This must be in the UK.	● Zero
When will you arrive there? Enter date in the format DD MM YYYY Day Month Year	Once If you answer 'Zero' you will be asked this
Town/City When will you leave there?	6 or more times
Postcode Day Month Year	UK visa applications
Accommodation plans in the UK Where do you plan to stay in the UK? Give as much detail as possible of where you intend to stay, for example in a hotel, private housing, or with friends. Maximum of 500 characters	Have you been issued with a UK visa in the past 10 years? Yes No Date of visa issue Enter date in the format MM YYYY Month Year If you have previously held any kind of visa issued for the UK (including visit visas) you will need to answer 'yes' and give details. IF you have not been issued a visa for the UK before then you can answer 'no'

Travel history		Travel history		
Do not include visits to the UK, USA, Canada, Australia, New Zealand the Schengen area.	or	Do not include visits to the UK, USA, Canada the Schengen area.	ı, Australia, New Zealand (or
Have you visited any other countries in the past 10 years? No		Have you visited any other countries in the past 10 yes Yes No Problems with immigrat		K
Where you visited	If you answer 'Yes' then the following additional questions will appear	Have you ever been: • refused a visa for the UK		You must answer this question honestly. If you do not our visa
Which country did you visit? What was the reason for your visit?		 deported from the UK removed from the UK required to leave the UK refused entry at the UK border 		application will be refused. Remember, the Home Office UKVI will know if they have
Tourism Business		Yes No Details of immigration	problem	refused you a visa in the past and have access to your immigration history.
To study Transit		Give details of what happened An application for a visa was refused	Date Enter date in the form	nat MM YYYY
Other reason		I was deported I was required to leave	Month Year	
Date of visit Enter date in the format MM YYYY Month Year		I was removed	Give more details of A reference number making process.	what happened or other background information will speed up the decision
Length of visit		I was refused entry at the border		
			Maximum of 500 cha	aracters

Problems with immigration to countries other than the UK

other than the ort			
lave you ever been:		You must answer this question	
refused a visa for any country other than the UK deported from any country other than the UK removed from any country other than the UK		honestly. If you do not our vi application will be refused.	
required to leave any country other than the UK refused entry at the border of any country other than	Remember, the Home Office UKVI have access to your		
iive details of any time you were refused a visa or had to he UK) for any reason.	leave a country (other than	immigration history.	
Yes No		If you answer 'Yes' you will be	
Details of immigration prob other country	olem in the	asked to provide this information	
ive details of what happened			
An application for a visa was refused	•		
I was deported	Date Enter date in the format MM YYYY		
I was required to leave	Month Year		
I was removed	Give more details of what happened		
I was refused entry at the border	A reference number or other backgro making process.	und information will speed up the decision-	
Country			
-			

Maximum of 500 characters

Convictions and other penalties

At any time have you ever had any of the following, in the UK or in another cour	itry?
Only select one answer at a time. If you need to give more than one answer, you do so on another page.	ı can
A criminal conviction	
A penalty for a driving offence, for example disqualification for speeding no motor insurance	or
An arrest or charge for which you are currently on, or awaiting trial	
A caution, warning, reprimand or other penalty	
A civil court judgment against you, for example for non payment of debt, bankruptcy proceedings or anti-social behaviour	
A civil penalty issued under UK immigration law	
No, I have never had any of these	

You must tell us about spent as well as unspent convictions.

You <u>must</u> answer this question honestly. If you answer 'Yes' to any questions you will be required to provide more information on the next page.

War crimes

In either peace or war time have you ever been involved in, or suspected of involvement in, war crimes, crimes against humanity, or genocide?

War Crimes are grave breaches of the Geneva Conventions committed during an armed conflict. This includes an internal armed conflict and an international armed conflict.

The types of acts that may constitute a war crime include:

- wilful killing
- torture
- extensive destruction of property not justified by military necessity
- unlawful deportation
- the intentional targeting of civilians
- the taking of hostages
- Crimes against humanity
- Acts committed at any time (not just during armed conflict) as part of a widespread or systematic attack, directed against any civilian population with knowledge of the attack. This would include offences such as murder, torture. rape, severe deprivation of liberty in violation of fundamental rules of international law and enforced disappearance of persons
- Genocide
- Acts committed with intent to destroy, in whole or in part, a national, ethnic, racial or religious group

This guidance is not exhaustive. The full definitions of war crimes, crimes against humanity and genocide can be found in Schedule 8 of the International Criminal Court Act 2001 at legislation.gov.uk. It is your responsibility to satisfy yourself that you are familiar with the definitions and can answer the questions accurately.

Yes	O No
-----	------

Read these questions carefully, answer fully and honestly.

Terrorist activities

Have you ever been involved in, supported or encouraged terrorist activities in any country?

Terrorist activities are any act committed, or the threat of action designed to influence a government or intimidate the public and made for the purposes of advancing a political, religious or ideological cause and that:

- · involves serious violence against a person
- may endanger another person's life
- creates a serious risk to the health or safety of the public
- · involves serious damage to property
- is designed to seriously disrupt or interfere with an electronic system

	$\overline{}$	
	ノ	

Read these questions carefully, answer fully and honestly.

Terrorist organisations

Have you ever been a member of, or given support to, an organisation which has been concerned in terrorism?

An organisation is concerned with terrorism if it:

- commits or participates in acts of terrorism
- prepares for terrorism
- · promotes or encourages terrorism (including the unlawful glorification of terrorism)
- · or is otherwise concerned in terrorism

_	_	
	``	
()	Ye

Terrorist views

Have you, by any means or medium, expressed views that justify or glorify terrorist violence or that may encourage others to commit terrorist or other serious criminal acts?





Your relationship to your partner Were you related to some note of the your partners? You must confirm if your relationship is only as partners, or if you had family I sarah MAson before you became partners, for example as part of the same factors. Yes No		Additional information about your application If you needed to add more information about your application but were not able to, you can write it here. If there is no further information you want to add, click the 'Save and continue' button.
Your previous employers		Add further details:
Tell us about your work for the following types of organisation Include information for any paid or unpaid work for the types of organisation below. You can select more than one option. Armed Forces (including compulsory national or military service) Government (including Public or Civil Administration and compulsory national service) Media organisations Security organisations (including police and private security companies) Judiciary (including work as a judge or magistrate)	If you tick any of these you will be asked some additional information	Maximum of 1,000 characters Save and continue You can use this free text section to add any additional information which you think might be
I have not worked in any of the jobs listed above Save and continue		relevant to your application; for example, if you do not require a TB certificate because you have recently resided in the UK.
		\ \ /

Check your answers

Check the information below before you continue to the next section.

Personal information	
Given names	Change
Family name	
Also known by another name?	Add
Residential address	Change
Telephone number	Change
How many days, weeks, months or years have you lived at this address?	<u>Change</u>
What is the ownership status of your home?	
What is your gender, as shown in your passport or travel document?	Change
What is your relationship status?	
Country of nationality	Change
Date of birth	
Place of birth	
Country of birth	
What is your province of birth?	Change

At the end of the application you will have the option to review your answer and make changes if needed.

Make sure that you check your answers carefully as once the application has been submitted you will not be able to amend any of the information.

Documents showing the required maintenance funds

You must provide documents showing that you have the required maintenance funds to cover living costs for you and any of your dependants while you are in the UK.

For information on how much money you need to show, $\underline{\text{refer to the guidance}}$ document here.

Enter details about the financial documents you will send. You will be able to provide details of several documents if you need to.

If your money is held in a different country, you can check whether your bank is on the list of acceptable and unacceptable financial institutions here.

Financial institution (such as a bank or building society)

Type of document

Statements from a personal bank or building society account

Building society passbook

Letter from a bank, building society or other recognised financial

Add another financial document


Do you want to add another financial document?

The documents you send in need to prove that you have the full amount. If the documents you have already added do not show this, you should add more documents now.

Yes O

Make sure you are able to provide original documents

If you answer 'Yes' you will be asked additional information



Documents showing the required maintenance funds (2)

You must provide documents showing that you have the required maintenance funds to cover living costs for you and any of your dependants while you are in the UK.

For information on how much money you need to show, $\underline{\text{refer to the guidance}}$ document here.

Enter details about the financial documents you will send. You will be able to provide details of several documents if you need to.

If your money is held in a different country, you can check whether your bank is on the list of acceptable and unacceptable financial institutions here.

Туре	of document
\bigcirc	Statements from a personal bank or building society account
\bigcirc	Building society passbook
\bigcirc	Letter from a bank, building society or other recognised financia

Financial institution (such as a bank or building society)

If you answer 'Yes' to the previous question you this



Documents

Mandatory documents

These documents are mandatory and you must provide them as part of your application. Tick the box to agree that you will provide each document:



The passport or travel document for

Other documents

If you do not provide these documents, your application may be delayed or refused.



Statements from a personal bank or building society account



A marriage certificate, or a reasonable equivalent, for

Your checklist will have a list of other documents you might want to send in. You can print off the checklist and appointment details when you have finished your application.

Once you have confirmed all the information you have entered is correct, you will see a list of supporting documents which you should provide as part of your visa application. This list will show different set of documents depending on the answers you have provided in your application form.

Please note Child Dependants will need to provide additional supporting documentation including but not limited to: Birth certificates, Letter of consent etc.

Please note that the document check list is merely for information and may not reflect all the documents you need to submit in support of your application.

Check https://warwick.ac.uk/study/international/immigration/tier4/applying/entryclearance/ carefully to ascertain what supporting documents you must submit with your visa application.

If you do not provide the all documents required, your visa application may be delayed, rejected as invalid or refused



Tuberculosis test results

You may need to be tested for tuberculosis (TB). If your test shows that you do not have TB, you will be given a certificate which is valid for 6 months from the date of your x-ray. Include this certificate with your UK visa application. Check if you need to get tested.

https://www.gov.uk/tb-test-visa

The application form will prompt you to include your TB results, if needed. If you are ensure whether you need to have a TB test before coming to the UK, click the link to the Home Office website for more information.

If you need to provide a TB test and fail to do so, your visa application will be refused.

Check your answers

Check the information below before you continue to the next section.

You are given the opportunity to check your answer and change if necessary

Maintenance	C	nange ii i
Financial institution (such as a bank or building society)		Change
Type of document	Statements from a personal bank or building society account	
Do you want to add another financial document?		Add
Documents		
Mandatory documents	 The passport or traval document f from 	Change
Other documents	A marriage certificate, or a reasonable equivalent, for Statements from a personal bank or building society account	

Declaration

By sending this application, you confirm that to the best of your knowledge and belief the following is correct:

- · the information relating to your application
- · your supporting documents

Also, the application will be processed according to the $\underline{\text{privacy policy}}$ and $\underline{\text{terms}}$ and $\underline{\text{conditions}}$.

If false information is given, your application will be refused and you may be banned from the UK and prosecuted.

I accept the above

Once you have confirmed that all your answers are correct and ticked the boxes indicating which supporting documents you will be providing, you will need to read and agree to the declaration above.

Failure to provide information when asked, or providing false information or documents can result in your visa application being refused. It can also result in future UK visa refusals and a possible time ban.

Immigration Health Surcharge (IHS)

You must pay your Immigration Health Surcharge (IHS) before you can complete your visa application. You will pay your IHS on another website, then return to this site to complete and pay for your application.

If you are exempt, you will still need to get a reference number from the IHS website.

Your IHS reference number will automatically be included on your application once you pay and return to this site.



Your answers will be locked when you go to the IHS website, even if you do not pay your IHS straight away. If you need to make any changes to your answers you must do so now.

Check your answers

Go to IHS website

Save and continue

Return to this application later

The Immigration Health Surcharge must be paid before you can complete and submit your visa application. You will need to pay online using a credit or debit card.

Click the green button, read the instructions carefully and follow the instructions. Some of the information will pull through from the application form but you will need to answer some other, simple questions as well.



Pay towards your healthcare in the UK

You may need to pay a healthcare surcharge (called the 'immigration health surcharge' or IHS) as part of your visa application.

You'll then be able to use the National Health Service (NHS). You'll still need to pay for certain types of services, <u>e.q. prescriptions, dental</u> treatment and eye tests. <u>a</u>

Cost

The healthcare surcharge is £200 per year of the visa and is payable in full to cover the maximum length of the visa. If you're applying for a student visa the healthcare surcharge is £150 per year.

Example

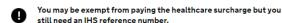
A person making a 5-year visa application would pay £200 x 5 = £1000.

Use this service to:

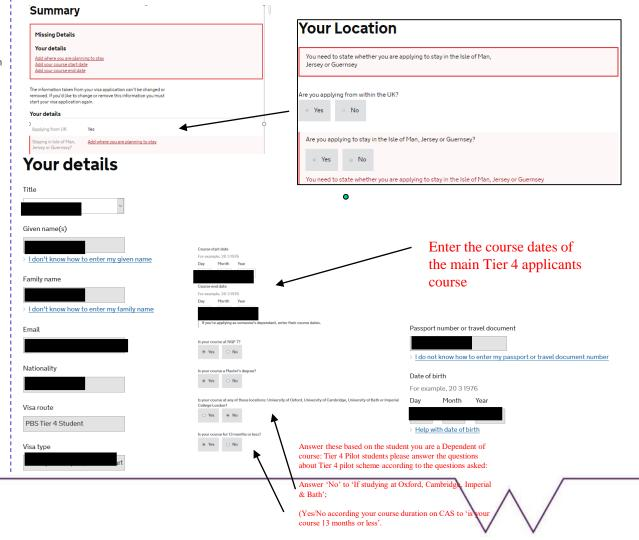
- pay the healthcare surcharge (unless you are applying for your visa online or at a UK Premium Service Centre)
- get an IHS reference number which will be included in your visa application - you'll need this even if you don't have to pay

You'll need:

- · your passport or travel document
- your payment card



Continue



The amount that you need to pay for the Immigration Health Surcharge (IHS) will be automatically calculated.

You will need to pay this before going any further in your application



☑ We have sent you a confirmation email.

What you need to do next

Finish your visa application. We'll make sure your IHS reference number is included.

If you're applying in person at a premium service centre, you'll need your IHS reference number when you attend your appointment.

Find out more

Contact UKVI

Immigration health surcharge

Return to my visa application

After your payment has been processed, you will be directed to this screen where you will see your IHS payment reference number (this will also be sent to you by email). Keep this information safe.

Continue your application

Your IHS reference number is

13. Your number will be shown on your checklist and application form.



You must now pay for your application.

Continue



Demonstrating your permission to be in the UK

If your application is successful you may need to collect evidence of your immigration status in the UK.

You will usually need to do this if you are given permission to stay in the UK for more than six months.

If you need a biometric residence permit (BRP) in the UK, where do you want to collect it from?

- ▶ What is a BRP?
- ▶ What if I do not need a BRP?

If you have a sponsor, they may have made arrangements to receive your BRP, and they will give you an Alternative Collection Location (ACL) code to enter below.

Otherwise, you will need to collect your BRP from a UK Post Office. Enter a UK postcode below to find out where your nearest UK Post Office will be.



Collect from an alternative location (for example, your sponsor)

Enter the Alternative Collection Location (ACL) code provided by your sponsor

Find alternative location



Your BRP collection location

University of Warwick
Office for Global Engagement
University House
Kirby Corner Road
Coventry
CV4 8UW

If you want to collect your BRP from a different location, select 'Collect from a UK
Post Office' and enter a different postcode.

Enter the Alternative Collection Location (ACL) code provided by your sponsor
[2HE232]

Find alternative Location

Save and continue

If you are coming to the UK for more than 6 months you will receive a visa sticker (vignette) inside your passport which is valid for 30 days. You will then collect a BRP (biometric residence permit) when you arrive in the UK – see the following page for more information.

University of Warwick students ONLY can opt to have their BRP card delivered to our International Student Office where you can collect it after you have arrived. During the main enrolment periods collecting your BRP will form part of your immigration checks.

If you wish to have your BRP delivered to the University, select the option highlighted above and enter the code shown here. Click the green button to display the University address.

If you do not opt to have your BRP sent to Warwick then you will need to collect it yourself from a specified Post Office within 10 days of your arrival in the UK. We strongly advise that you request your BRP card be delivered to the University as it will be much easier for you and will speed the enrolment process meaning you can start your study immediately.

If you are not going to live close to the University of Warwick then it may be best for you to collect it from a post office close to your accommodation/ Residence in the UK

Choose a service

Select a service from the options below

Super Priority service: pay



Standard service: pay / in total, most people get a decision within 15 working days



Priority service: pay in total, your application will join the front of the queue for priority consideration. Most people get a decision within 5 working days



In total, your application will join the front of the gueue. Most people get a decision within 24 hours

You are paying

- The Dependant of the main TIER 4 applicant's application for Apply for a PBS Dependant or Appendix W - Partner visa

in total

UK Visas and Immigration will contact you if it will take longer to process your application. This might happen if:

- · your supporting documents need to be verified
 - · you need to attend an interview
- · your application is complex

Not all countries / Visa application centres provide the priority and super priority service hence the list here will depend on the country where you will be attending the visa application centre

You will have to select the application route you intend to use before paying; the fees and processing times will be displayed. Please ensure that you choose the option which is likely to result in you getting a decision before your course start date. You will need to allow sufficient time to receive your documents back and travel to the UK in time for the start of your course.

Information about visa processing times in your country can be found at https://visaprocessingtimes.homeoffice.gov.uk/

Once you have selected the type of application you will need to select the application centre you wish to attend and then book a date for your appointment.

Save and continue

Choose a Visa Application Centre

You will need to visit this centre so that your application can be processed.

(premium lounge available) Tick this box if you want to use the premium lounge service (where you receive more personalised attention and service). There is an additional charge for this service. Find out more about Visa Application Centres here. (premium lounge available) (premium lounge available) (premium lounge available)

(premium lounge available)

(premium lounge available)

u (premium lounge available)

Select the application centre which is the most convenient to your self

Please be aware that the premium lounge is not the same as priority/super priority service. Choosing premium lounge will NOT affect your visa application in any way and neither will it expedite the application processing times.

Choose an appointment

< Change Visa application centre

June 2019 July >

Sun	Mon	Tue	Wed	Thur	Eri	Sat
						1
2	3	4	5	6	7	8
9	10	11	12	13	14	15
16	17	18	19	20	21	22
23	24	25	26	27	28	29
30						

Choose the date and time according to your convenience

Save and continue

Save and continue

Your payment provider

You are paying

	- Fujing		
for a PBS Dependant or Appendix W - Partner visa			
	n total		
Choos	se your card provider		
\bigcirc	Visa		
\bigcirc	MasterCard		
\bigcirc	China Union Pay		
\bigcirc	Alipay		

Before you continue

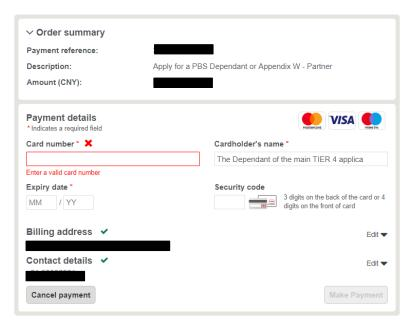
You should only move to the next page if you have checked your answers and you are ready to submit your application.

Once you select 'Continue to Worldpay' you will not be able to return and edit your application.

Continue to Worldpay to make a secure payment. You will be able to download a copy of your application form after payment has been taken.

Continue to WorldPay

worldpay



© Worldpay 2013-2019. All rights reserved.

Once you have successfully made the payment, the next page will provide you with a confirmation of the appointment for the visa application and the next steps. Please make sure that you follow all the steps correctly.